## FOUNDATION FOR INTELLIGENT PHYSICAL AGENTS

_	
3	FIPA 98 Specification
4	
5	Part 12
6	
7	Ontology Service
8	
9	Obsolete
10	
11	Publication date: 23 <sup>rd</sup> October 1998
12	Copyright © 1998 by FIPA - Foundation for Intelligent Physical Agents
13	Geneva, Switzerland
14	
15 16	This is one part of the first version of the FIPA 98 Specification as released in October 1998.  The latest version of this document may be found on the FIPA web site:
17	http://www.fipa.org
18 19	Comments and questions regarding this document and the specifications therein should be addressed to: Specs@fipa.org
20 21	It is planned to introduce a web-based mechanism for submitting comments to the specifications.  Please refer to the web site for FIPA's latest policy and procedure for dealing with issues regarding the specification.

### Notice

21

1

Use of the technologies described in this specification may infringe patents, copyrights or other intellectual property rights of FIPA Members and non-members. Nothing in this specification should be construed as granting permission to use any of the technologies described. Anyone planning to make use of technology covered by the intellectual property rights of others should first obtain permission from the holder(s) of the rights. FIPA strongly encourages anyone implementing any part of this specification to determine first whether part(s) sought to be implemented are covered by the intellectual property of others, and, if so, to obtain appropriate licenses or other permission from the holder(s) of such intellectual property prior to implementation. This FIPA 98 Specification is subject to change without notice. Neither FIPA nor any of its Members accept any responsibility whatsoever for damages or liability, direct or consequential, which may result from the use of this specification.

6.3.6

6.3.7

47

22	Contents		
23	1	Scope	1
24	2	Normative reference(s)	2
25	3	Terms and definitions	2
26	4	Symbols (and abbreviated terms)	6
27	5	Overview	7
28	5.1	Rationale for having explicit ontologies	8
29	5.2	Possible benefits for applications	9
30	5.3	Some sample scenarios illustrating offered features	9
31	5.3.1	Scenario 1 – Querying the OA for definition of terms	9
32	5.3.2	Scenario 2 – selecting a shared ontology10	0
33	5.3.3	Scenario 3 – testing equivalence10	0
34	5.3.4	Scenario 4 – finding ontologies1	1
35	5.3.5	Scenario 5 - translation of terms1	1
36	6	Specification of the Ontology Service1	3
37	6.1	Reference Model1	3
38	6.1.1	Services provided by the Ontology Agent1	3
39	6.2	Naming and referring Ontologies14	4
40	6.3	Relationships between Ontologies14	4
41	6.3.1	Level = extension1	5
42	6.3.2	Level = identical10	6
43	6.3.3	Level = equivalent10	6
44	6.3.4	Level = weakly-translatable10	6
45	6.3.5	Level = strongly-translatable1	7

Level = approx-translatable......17

General properties......18

48	6.4	Registration of the Ontology Agent with the DF	18
49	6.4.1 Querying the DF		
50	6.5 FIPA Knowledge Model and FIPA meta-ontology		
51	6.5.1 Symbols in the FIPA-meta-ontology		
52	6.6	Responsibilities, Actions and Predicates Supported by the Ontology Agent	41
53	6.6.1	Responsibilities of the Ontology Agent	42
54	6.6.2	Assertion	42
55	6.6.3	Retraction	42
56	6.6.4	Query	42
57	6.6.5	Modify	43
58	6.6.6	Translation of the Terms and Sentences between Ontologies	44
59	6.6.7	Error handling	45
60	6.7	Interaction Protocol to agree on a shared ontology	46
61	6.8	FIPA-Ontol-service-Ontology	46
62	6.8.1	List of predicates	47
63	6.8.2	List of actions	47
64	6.8.3	List of objects and constant values	47
65	7	References	48
66	Annex A (in	formative) Ontologies and Conceptualizations	49
67	I. Ontologie	s vs. conceptualizations	49
68	II. A formal account of ontologies and conceptualizations5		
69	II.1 What is a conceptualization5		
70	II.2 What is an ontology51		
71	III. The Ontology Integration Problem53		
72	IV. Basic kinds of ontologies53		
73	IV.1 From top-level to application-level54		
74	IV.2 Shareable Ontologies and Reference Ontologies5		
75	IV.3 Meta-le	vel Ontologies	55
76	V Referenc	22	55

Annex B (informative) Guidelines to define a New Ontology	56
I. Set of principles useful in the development of ontologies	56
II. Ontology development process	56
II.1 Project Management Activities	57
II.2 Development Activities	57
II.4 Ontology Life Cycle	58
III. Methodology to build ontologies	58
III.1 Specification	58
III.2 Knowledge acquisition	60
III.3 Ontology and Natural Language	60
IV. References	61
Natural Language based Knowledge acquisition references	62
	II. Set of principles useful in the development of ontologies  III. Ontology development process  III.1 Project Management Activities  III.2 Development Activities  III.4 Ontology Life Cycle  III. Methodology to build ontologies  IIII.1 Specification  III.2 Knowledge acquisition  IIII.3 Ontology and Natural Language  IV. References  Natural Language based Knowledge acquisition references

#### Foreword

90

91 The Foundation for Intelligent Physical Agents (FIPA) is a non-profit association registered in Geneva, Switzerland.

- FIPA's purpose is to promote the success of emerging agent-based applications, services and equipment. This goal is pursued by making available in a timely manner, internationally agreed specifications that maximise interoperability across agent-based applications, services and equipment. This is realised through the open international collaboration
- of member organisations, which are companies and universities active in the agent field. FIPA intends to make the
- 96 results of its activities available to all interested parties and to contribute the results of its activities to appropriate formal
- 97 standards bodies.
- 98 This specification has been developed through direct involvement of the FIPA membership. The 48 members of FIPA
- 99 (October 1998) represent 13 countries world-wide.
- Membership in FIPA is open to any corporation and individual firm, partnership, governmental body or international
- organisation without restriction. By joining FIPA each member declares himself individually and collectively committed to
- open competition in the development of agent-based applications, services and equipment. Associate Member status is
- usually chosen by those entities who want to be members of FIPA without using the right to influence the precise
- 104 content of the specifications through voting.
- 105 The members are not restricted in any way from designing, developing, marketing and/or procuring agent-based
- applications, services and equipment. Members are not bound to implement or use specific agent-based standards,
- 107 recommendations and FIPA specifications by virtue of their participation in FIPA.
- 108 This specification is published as FIPA 98 specifications ver 1.0. All these parts have undergone an intense review by
- members as well as non-members during the past year as preliminary versions have been available on the FIPA web
- 110 site. FIPA members as well as many non-members have been conducting validation trials of the FIPA 97 specification
- during 1998 and will continue to subject the new output to further validation during the coming months. During 1999
- 112 FIPA will publish revised versions of the current specifications and is also planning to continue work on further
- 113 specifications of agent based technology.

Introduction

114

- 115 The FIPA specifications represent the primary output of FIPA. It is important to appreciate that these specifications
- 116 have been derived from examining requirements on agent technology posed by specific industrial applications chosen
- by FIPA so far, and described in Parts 4, 5, 6, and 7 of the FIPA 97 specifications.
- 118 FIPA specifies the interfaces of the different components in the environment with which an agent can interact, i.e.
- humans, other agents, non-agent software and the physical world. FIPA produces two kinds of specifications:
- normative specifications mandating the external behavior of an agent and ensuring interoperability with other FIPAspecified subsystems;
- 122 **informative** specifications of applications providing guidance to industry on the use of FIPA technologies.
- 123 In October 1997, FIPA released its first set of specifications, called FIPA 97, Version 1.0. During 1998, comments on
- this specification were received. Based upon these comments, parts of FIPA 97 were superseded by a second version
- released in October 1998, introducing minor changes only.
- Furthermore, in October 1998 FIPA released a new set of specifications, called FIPA 98, version 1.0, of which this
- 127 document is a part.

The following tables provide an overview of the complete set of FIPA specifications.

## 129 Sorted by part:

		Released October 1997	R	eleased October 1998
Part		FIPA 97 Version 1.0	FIPA 97 Version 2.0	FIPA 98 Version 1.0
1	N	Agent Management	Agent Management	Agent Management Extensions
2	N	ACL	ACL	
3	N	Agent Software Integration		
4	I	Personal Travel Assistant		
5	I	Personal Assistant		
6	I	Audio Visual Entertainment & Broadcasting		
7	I	Network Management & Provision		
8	N			Human-Agent Interaction
10	N			Agent Security Management
11	N			Agent Management Support for Mobility
12	N			Ontology Service
13	I/M			Developer's Guide

N == normative; I == informative; M == methodology; Italicised == superseded

## Sorted by topic:

Topic	FIPA 97 (Version 1.0, unless otherwise indicated)	FIPA 98 Version 1,0
Agent Management	1. Basic System (Version 2.0)	1. Extension to Basic System
		10. Agent Security Management
		11. Agent Management Support for Mobility
Agent Communication	2. Agent Communication Language (Version 2.0)	8. Human-Agent Interaction
		12. Ontology Service
Agent S/W Integration	3. Agent Software Integration	
Reference Applications	4. Personal Travel Assistant	
	5. Personal Assistant	
	Audio/Visual Entertainment &     Broadcasting	
	7. Network Management & Provisioning	

130 131

133 The parts of the FIPA 98 specifications are briefly described below.

#### Part 1 - Agent Management

134

140

146

153

161

135 This part covers agent management for inter-operable agents, and is thus primarily concerned with defining open 136

- standard interfaces for accessing agent management services. It also specifies an agent management ontology and
- 137 agent platform message transport. This specification incorporates and further enhances the FIPA 97, Part 1, Version
- 138 2.0 specification. The internal design and implementation of intelligent agents and agent management infrastructure is
- 139 not mandated by FIPA and is outside the scope of this part.

## Part 8 - Human-Agent Interaction

- 141 This part deals with the human-agent interaction part of an agent system. It specifies two agent services: User Dialog
- 142 Management Service (UDMS) and User Personalization Service (UPS). A UDMS wraps many types of software
- 143 components for user interfaces allowing for ACL level of interaction between agents and human users. A UPS can
- 144 maintain user models and supports their construction by either accepting explicit information about the user or by
- 145 learning from observations of user behavior.

## Part 10 - Agent Security Management

- 147 Security risks exist throughout agent management: during registration, agent-agent interaction, agent configuration,
- 148 agent-agent platform interaction, user-agent interaction and agent mobility. The Security Management specification
- 149 identifies the key security threats in agent management and specifies facilities for securing agent-agent communication
- via the FIPA agent platform. This specification represents the minimal set of technologies required and is 150
- complementary to the existing FIPA 97 and FIPA 98, Part 1 specifications. This part does not mandate every FIPA-151
- 152 compliant agent platform to support agent security management.

## Part 11 – Agent Management Support for Mobility

- 154 This specification represents a normative framework for supporting software agent mobility using the FIPA agent
- 155 platform. This framework represents the minimal set of technologies required and is complementary to the existing
- FIPA 97 and FIPA 98, Part 1 specifications. Wherever possible, it refers to existing standards in this area. The 156
- framework supports additional non-mobile agent management operations such as agent configuration. The 157
- 158 specification does not mandate that every FIPA-compliant agent platform must support agent mobility, nor does it cover
- 159 the specific requirements for agents on mobile devices with intermittent connectivity, which is covered by the scope of
- 160 the existing FIPA Agent Management activity.

## Part 12 - Ontology Service

- 162 This part deals with technologies enabling agents to manage explicit, declaratively represented ontologies. It specifies
- 163 an ontology service provided to a community of agents by a dedicated Ontology Agent. It allows for discovering public
- 164 ontologies in order to access and maintain them; translating expressions between different ontologies and/or different
- 165 content languages; responding to gueries for relationships between terms or between ontologies; and, facilitating
- 166 identification of a shared ontology for communication between two agents.
- 167 The specification deals only with the communicative interface to such a service while internal implementation and
- 168 capabilities are left to developers. The interaction protocols, communicative acts and, in general, the vocabulary that
- 169 agents must adopt when using this service are defined. The specification does not mandate the storage format of
- 170 ontologies, but only the way the ontology service is accessed. However, in order to specify the service, an explicit
- 171 representation formalism, or meta-ontology, has been specified allowing communication of knowledge between agents.

#### 172 Part 13 - FIPA 97 Developer's Guide

- 173 The Developer's Guide is meant to be a companion document to the FIPA 97 specifications, and is intended to clarify
- 174 areas of specific interest and potential confusion. Such areas include issues that span more than one of the normative
- 175 parts of FIPA 97.

## 176 **1 Scope**

187

The model of agent communication in FIPA is based on the assumption that two agents, who wish to converse, share a common ontology for the domain of discourse. It ensures that the agents ascribe the same meaning to the symbols used in the message. For a given domain, designers may decide to use ontologies that are explicit, declaratively

- used in the message. For a given domain, designers may decide to use ontologies that are explicit, declaratively represented (and stored somewhere) or, alternatively, ontologies that are implicitly encoded with the actual software
- implementation of the agent themselves and thus are not formally published to an ontology service.
- This Part of FIPA 98 specifications deals with technologies enabling agents to manage explicit, declaratively
- represented ontologies. An ontology service for a community of agents is specified for this purpose. It is required that the service be provided by a dedicated agent, hereafter called Ontology Agent (OA), whose role in the community is to
- provide some or all of the following services:
- 186 discovery of public ontologies in order to access them;
  - maintain (e.g. register with the DF, upload, download, and modify) a set of public ontologies;
- translate expressions between different ontologies and/or different content languages;
- 189 respond to query for relationships between terms or between ontologies;
- 190 facilitate the identification of a shared ontology for communication between two agents.
- 191 This specification deals only with the communicative interface to such a service while internal implementation and
- capabilities are left to developers. It is not mandated that every OA be able to execute all those tasks (e.g. translation
- between ontologies, and identification of a shared ontology are in general very difficult and not always possible to
- realize), but every OA must be able to participate into a communication about these tasks (possibly responding that it is
- not able to execute the translation task). The interface is specified at the agent communication level [1,2] as opposed to
- a computational API. Therefore, the specification defines the interaction protocols, the communicative acts and, in
- 197 general, the vocabulary that agents must adopt when using this service.
- 198 The specification enables developers to build:
- 199 agents that access such a service,
- 200 agents that provide it,
- agents able to negotiate at run-time a shared ontology for communication.
- 202 The application of this specification does not prevent the existence of agents that, for a given domain, use ontologies
- 203 implicitly encoded with the implementation of the agents themselves. In these cases full agent communication and
- 204 understanding can still be obtained, however the services provided by the OA cannot apply to implicit encoded
- 205 ontologies.
- 206 It is not intention of this document to mandate that every FIPA Agent Platform must include an Ontology Agent.
- However, in order to promote interoperability, if one OA exists, then it must comply with these specification. And, if the
- 208 services here described are required by a specific agent platform implementation, then they must be implemented in
- 209 compliance with this specification.
- 210 In order to keep the applicability of the specification as unrestricted as possible, the approach used is platform
- 211 independent. In particular, this specification does not mandate the storage format of ontologies but only the way agents
- access an ontology service. However, in order to specify the service, an explicit representation formalism has been
- 213 specified. It is the FIPA Knowledge Model, identified by the name Fipa-meta-ontology, that allows communication of

214 knowledge between agents. As far as possible, care has been taken to integrate existing formalisms, such as RDF [5]

215 and OKBC [3].

216

## 2 Normative reference(s)

- 217 The following normative documents contain provisions which, through reference in this text, constitute provisions of this
- 218 specification. For dated references, subsequent amendments to, or revisions of, any of these publications do not apply.
- 219 However, parties to agreements based on this specification are encouraged to investigate the possibility of applying the
- 220 most recent editions of the normative documents indicated below. For undated references, the latest edition of the
- 221 normative document referred to applies. Members of ISO and IEC maintain registers of currently valid specifications,
- term(s) and definition(s).
- 223 FIPA 1998. FIPA 97 specification Part 1: Agent Management version 2.0, October 1998.
- 224 FIPA 1998. FIPA 97 specification Part 2: Agent Communication Language version 2.0, October 1998.
- 225 Vinay K. Chaudhri Artificial Intelligence Center SRI International Adam Farquhar Knowledge Systems Laboratory Stanford
- 226 University Richard Fikes Knowledge Systems Laboratory Stanford University Peter D. Karp Artificial Intelligence Center SRI
- 227 International James P. Rice Knowledge Systems Laboratory Stanford University. Open Knowledge Base Connectivity 2.0.4 -
- 228 April 9, 1998. Chapter 2 Knowledge Model.

#### 3 Terms and definitions

- 230 For the purposes of this specification, the following terms and definitions apply:
- 231 Action

- 232 A basic construct which represents some activity which an agent may perform. A special class of actions is the
- 233 communicative acts.
- 234 Agent
- 235 An Agent is the fundamental actor in a domain. It combines one or more service capabilities into a unified and
- 236 integrated execution model which can include access to external software, human users and communication facilities.
- 237 Agent cloning
- The process by which an agent creates a copy of itself on an agent platform.
- 239 Agent code
- 240 The set of instructions used by an agent.
- 241 Agent Communication Language (ACL)
- A language with precisely defined syntax, semantics and pragmatics that is the basis of communication between
- independently designed and developed software agents. ACL is the primary subject of the FIPA 97 specification, part 2.
- 244 Agent Communication Channel (ACC)
- 245 The Agent Communication Channel is an agent which uses information provided by the Agent Management System to
- route messages between agents within the platform and to agents resident on other platforms.
- 247 Agent data
- 248 Any data associated with an agent.
- 249 Agent invocation
- The process by which an agent can create another instance of an agent on an agent platform.

## 251 Agent Management System (AMS)

- 252 The Agent Management System is an agent which manages the creation, deletion, suspension, resumption,
- authentication and migration of agents on the agent platform and provides a "white pages" directory service for all
- 254 agents resident on an agent platform. It stores the mapping between globally unique agent names (or GUID) and local
- 255 transport addresses used by the platform.

## 256 Agent Platform

- 257 An Agent Platform provides an infrastructure in which agents can be deployed. An agent must be registered on a
- 258 platform in order to interact with other agents on that platform or indeed other platforms. An AP consists of three
- capability sets ACC, AMS and default Directory Facilitator.

## 260 Agent Platform Security Manager (APSM)

- An Agent Platform Security Manager is responsible for maintaining the agent platform security policy. The APSM is
- responsible for providing transport-level security and creating agent audit logs. The APSM negotiates the requested
- 263 intra- and inter-domain security services of other APSM's in concert with the implemented distributed computing
- architectures, such as CORBA, COM, DCE, on behalf of an agent in its domain.

### 265 ARB Agent

- An agent which provides the Agent Resource Broker (ARB) service. There must be at least one such an agent in each
- 267 Agent Platform in order to allow the sharing of non-agent services.

#### 268 Communicative Act

- A special class of actions that correspond to the basic building blocks of dialogue between agents. A communicative act
- 270 has a well-defined, declarative meaning independent of the content of any given act. CAs are modelled on speech act
- theory. Pragmatically, CAs are performed by an agent sending a message to another agent, using the message format
- described in FIPA97, part 2.

#### 273 Content

- 274 That part of a communicative act which represents the domain dependent component of the communication. Note that
- 275 "the content of a message" does not refer to "everything within the message, including the delimiters", as it does in
- some languages, but rather specifically to the domain specific component. In the ACL semantic model, a content
- 277 expression may be composed from propositions, actions or IRE's.

## 278 Content Language

- 279 The content of a FIPA message refers to whatever the communicative act applies to. If, in general terms, the
- communicative act is considered as a sentence, the content is the grammatical object of the sentence. This content can
- be encoded in any language, the content language, denoted by the :language parameter of the communicative act.

#### 282 Conversation

- An ongoing sequence of communicative acts exchanged between two (or more) agents relating to some ongoing topic
- of discourse. A conversation may (perhaps implicitly) accumulate context that is used to determine the meaning of later
- 285 messages in the conversation.

### 286 **CORBA**

289

- 287 Common Object Request Broker Architecture, an established standard allowing object-oriented distributed systems to
- 288 communicate through the remote invocation of object methods.

#### Directory Facilitator

- 290 The Directory Facilitator [1] is an agent that provides a "yellow pages" directory service for the agents. It stores
- 291 descriptions of the agents and the services they offer.

## 292 Explicit & Implicit

- 293 An ontology is explicit when it is specified in declarative form as a set of axioms and definitions (e.g. as a set of
- Ontolingua statements) that an agent can refer to (e.g. by means of an OKBC interface). An ontology is *implicit*, when
- the assumptions on the meaning of its vocabulary are only implicitly embedded in some piece of software.

### 296 Feasibility Precondition (FP)

297 The conditions (i.e. one or more propositions) which need be true before an agent can (plan to) execute an action.

#### Knowledge model

298

305

306

- 299 It is a specification of the set of primitives used by a certain class of representation languages. As such, a knowledge
- 300 model can be considered as a meta-ontology. For instance, several ontology servers use an object oriented model of
- 301 knowledge based on primitive notions like classes, frames, properties, constraints, axioms and functions. FIPA adopts
- 302 for the specification of these notions the OKBC version 2.0.4 Knowledge Model, which is called FIPA-meta-ontology or
- 303 FIPA knowledge model.

### 304 Illocutionary effect

See speech act theory.

### Knowledge Querying and Manipulation Language (KQML)

- 307 A de facto (but widely used) specification of a language for inter-agent communication. In practice, several
- 308 implementations and variations exist.

## 309 Local Agent Platform

- 310 The Local Agent Platform is the AP to which an agent is attached and which represents an ultimate destination for
- 311 messages directed to that agent.

#### 312 Message

- An individual unit of communication between two or more agents. A message corresponds to a communicative act, in
- 314 the sense that a message encodes the communicative act for reliable transmission between agents. Note that
- 315 communicative acts can be recursively composed, so while the outermost act is directly encoded by the message,
- 316 taken as a whole a given message may represent multiple individual communicative acts.

## 317 Message content

318 See content.

319

## Message transport service

- 320 The message transport service is an abstract service provided by the agent management platform to which the agent is
- 321 (currently) attached. The message transport service provides for the reliable and timely delivery of messages to their
- destination agents, and also provides a mapping from agent logical names to physical transport addresses.

#### 323 Meta-ontology

- For allowing a FIPA agent to communicate through ACL messages about ontologies, it is necessary to describe the
- 325 concepts used to speak about an ontology. This description is called the meta-ontology. It is an ontology itself as it
- 326 provides the ontology to refer to another ontology. Therefore, the meta-ontology should be powerful enough to deal with
- 327 all potentially available ontologies and make explicit, at least informally, these concepts.

## 328 Mobile agent

- 329 An agent that is not reliant upon the agent platform where it began executing and can subsequently transport itself
- 330 between agent platforms.

### 331 Mobility

The property or characteristic of an agent that allows it to travel between agent platforms.

## 333 Ontology

- An ontology is an explicit specification of the structure of a certain domain (e.g. e-commerce, sport, ...). For the practical goals of FIPA (that is enabling development and deployment of inter-operable agent-based applications), this
- includes a vocabulary (i.e. a list of logical constants and predicate symbols) for referring to the subject area, and a set
- 337 of logical statements expressing the constraints existing in the domain and restricting the interpretation of the
- 338 vocabulary. Ontologies therefore provide a vocabulary for representing and communicating knowledge about some
- topic and a set of relationships and properties that hold for the entities denoted by that vocabulary.

## 340 Ontology Agent

- An agent that provides the Ontology Service specified in this specification. The main objective of the Ontology Agent is
- 342 to offer to FIPA agents a unified view of the services offered by the different ontology servers. Its second objective is to
- allow an ontology server to be known by FIPA agents. Moreover some ontology agents can provide the agents with
- 344 services such as translation facilities. Like any other FIPA agent, the ontology agent has to be registered to the DF and
- to provide the DF with the published ontologies and available services.

## 346 Ontology Name

- 347 The ontologies referred to by the agents can be provided by different ontology servers. Consequently, these ontology
- names are constructed from: the OA name, and the ontology logical name (given by the ontology designer e.g. "car").

## 349 Ontology Server

- Provider of an Ontology Service, not necessarily in the FIPA domain, or FIPA-compliant. Examples of ontology servers
- 351 already existing outside FIPA are: Ontolingua, XML/RDF ontology servers, ODL databases ontologies servers. Access
- 352 to the services provided by these ontologies servers are based on various APIs such as the OKBC interface, the ODL
- 353 interface or HTTP.

#### 354 Ontology sharing problem

- 355 The problem of ensuring that two agents that wish to converse do, in fact, share a common ontology for the domain of
- 356 discourse. Minimally, agents should be able to discover whether or not they share a mutual understanding of the
- 357 domain constants.

#### 358 **Perlocutionary Effect**

359 See speech act theory.

#### Personalization

- 361 An agent's ability to take individual preferences and characteristics of users into account and adapt its behavior to these
- 362 factors.

360

371

### 363 **Proposition**

- 364 A statement which can be either true or false. A closed proposition is one which contains no variables, other than those
- defined within the scope of a quantifier.

#### 366 Protocol

- 367 A common pattern of conversations used to perform some generally useful task. The protocol is often used to facilitate
- 368 a simplification of the computational machinery needed to support a given dialogue task between two agents.
- Throughout this document, we reserve protocol to refer to dialogue patterns between agents, and networking protocol
- 370 to refer to underlying transport mechanisms such as TCP/IP.

## Rational Effect (RE)

- 372 The rational effect of an action is a representation of the effect that an agent can expect to occur as a result of the
- action being performed. In particular, the rational effect of a communicative act is the perlocutionary effect an agent can
- 374 expect the CA to have on a recipient agent. Note that the recipient is not bound to ensure that the expected effect
- comes about; indeed it may be impossible for it to do so. Thus an agent may use its knowledge of the rational effect in
- order to plan an action, but it is not entitled to believe that the rational effect necessarily holds having performed the act.

- 377 Software Service
- 378 An instantiation of a connection to a software system.
- 379 Software System
- A software entity which is not conformant to the FIPA Agent Management specification.
- 381 Speech Act
- The notion of a speech act is derived from the linguistic analysis of human communication. It is based on the idea that
- 383 with language the speaker not only makes statements, but also performs actions, e.g. a request or an assertion. In this
- 384 context, a verb denoting a speech act, is called a *performative*, since saying it makes it so. See FIPA97, part 2 for more
- 385 details.
- 386 Speech Act Theory
- 387 A theory of communications which is used as the basis for ACL. Speech act theory is derived from the linguistic
- analysis of human communication. It is based on the idea that with language the speaker not only makes statements,
- but also performs actions. A speech act can be put in a stylised form that begins "I hereby request ..." or "I hereby
- declare ...". In this form the verb is called the performative, since saying it makes it so. Verbs that cannot be put into
- this form are not speech acts, for example "I hereby solve this equation" does not actually solve the equation.
- 392 Stationary agent
- An agent that executes only upon the agent platform where it begins executing and is reliant upon it.
- 394 TCP/IP
- 395 A networking protocol used to establish connections and transmit data between hosts
- 396 User Agent
- 397 An agent which interacts with a human user.
- 398 User Dialog Management Service
- 399 An agent service in order for FIPA agents to interact with human users; by converting ACL into media/formats which
- 400 human users can understand and vice versa, managing the communication channel between agents and users, and
- 401 identifying users interacting with agents.
- 402 User ID
- 403 An identifier for a real user.
- 404 User Model
- 405 A user model contains assumptions about user preferences, capabilities, skills, knowledge, etc, which may be acquired
- 406 by inductive processing based on observations about the user. User models normally contain knowledge bases which
- are directly manipulated and administered.
- 408 User Personalization Service
- 409 An agent service that offers abilities to support personalization, e.g. by maintaining user profiles or forming complex
- 410 user models by learning from observations of user behavior.
- 411 Wrapper Agent
- 412 An agent which provides the FIPA-WRAPPER service to an agent domain on the Internet.

## 413 4 Symbols (and abbreviated terms)

ACC Agent Communication Channel

ACL Agent Communication Language

AMS Agent Management System

API Application Programming Interface

**CA** Communicative Act

**DB** Data Base

**DF** Directory Facilitator

**EBNF** Extended Backus Naur Form

FIPA Foundation for Intelligent Physical Agents

**GUID** Global Unique Identifier

**HTTP** Hyper-Text Transfer/Transmission Protocol

IRE Identifying Referring Expression

KBS Knowledge Base System

**KIF** Knowledge Interchange Format

OA Ontology Agent

**ODL** Object Definition Language

**OKBC** Open Knowledge Base Connectivity

**OQL** Object Query Language

**RDF** Resource Description Framework

**SL** Semantic Language

TCP/IP Transmission Control Protocol / Internet Protocol

**TKB** Terminological Knowledge Base

XML Extensible Markup Language

## 414 5 Overview

417

421

An Ontology Agent (OA) is an agent that provides access to one or more ontology servers and that provides the ontology services, as specified in this specification, to an agent community. As well as all the other agents, the OA

registers its service with the DF (see section 6.4) and it is identified by the keyword FIPA-OA for the value of *:agent*-

418 type. It also registers the list of maintained ontologies and their translation capabilities in order to allow agents to guery

419 the DF (see section 6.4.1) for the specific OA that manages a specific ontology.

420 Every agent can then request the services of the OA by using the communicative interface specified in section 6. In

particular, they can request to define, modify or remove terms and definitions of the ontology; they can request to

422 translate expressions between two ontologies for which there exists a mapping; they can query for definitions, or

relationships between terms or between ontologies; finally, they can request to find a shared ontology for communication with another agent. Even if any agent requests one of the above services, the OA reserves the right to refuse the request.

The realization of this communication obviously needs an agreement on the language to communicate facts about ontologies. This is described in section 6.2 where the subsumed knowledge model and the FIPA meta-ontology is specified. It describes the primitives, and normatively define their names, used in the communication, like concepts, attributes, relations, ... It must be noticed that this specification is neutral in respect to the language used to store and represent the ontology (e.g. RDF, KIF, ODL, ...), while it only specifies the language to communicate about ontologies.

Section 6.7 specifies the interaction protocol to be used by agents to agree on a shared ontology for communication.

The document concludes with two informative annexes. Annex A gives a clear definition of what is intended with the term ontology and, in particular, what is the difference between a conceptualization, an ontology, and a knowledge base. Annex B lists an informative set of guidelines to help developers to define well-founded new ontologies.

## 5.1 Rationale for having explicit ontologies

The FIPA communication model [2] is based on the assumption that communicating agents share an ontology of communication defining speech acts and protocols. In order to have fruitful communication, agents must also share an ontology of their domain of application. In an open environment, agents are designed around various ontologies (either implicit or explicit); for allowing their communication *explicit* ontologies are however necessary, together with a standard mechanism to access and refer to them (e.g., access protocol, naming space).

Without explicit ontologies, agents need to share intrinsically the same ontology to be able to communicate and this is a strong constraint in an open environment where agents, designed by different programmers or organizations, may enter into communication.

An explicit ontology is considered to be declaratively represented as opposed to implicitly, procedurally encoded. It can be then considered as "a referring knowledge" and, as a consequence, could be outside the communicating agents, managed by a dedicated ontology agent.

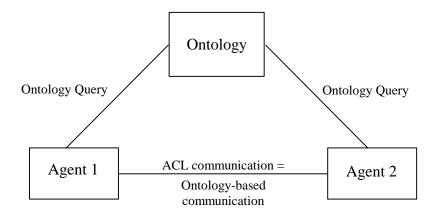


Figure 1 FIPA communication model

As better described in Annex A, in general, an ontology is not only a vocabulary, but also contains explicit axioms to approximate meaning, i.e. to constrain the set of intended models. Explicit axioms allow validation of specifications, unambiguous definition of vocabulary, automation of operations like classification and translation.

- 453 Several benefits can be envisioned by having explicitly represented ontologies, such as enabling querying for concepts,
- 454 updating an ontology, reusing ontologies by extending or specializing existing ones, translation between different
- ontologies, sharing through referring to ontology names and locations, etc.

## 5.2 Possible benefits for applications

- 457 There are many applications that benefit from having a dedicated agent that manages and controls access to a set of
- 458 explicit ontologies.

456

- In information retrieval applications, the size of some linguistic ontologies may prevent an agent to store the ontology in
- 460 its address space, so that agents need to remotely access and refer to ontologies for disambiguation of user gueries.
- 461 for using information about taxonomies of terms or thesaurus to enhance the quality of retrieved results, etc. The
- 462 definition of a standard interface to access and query an ontology service can increase and simplify the interoperability
- 463 between different systems.
- 464 Semantic integration of heterogeneous information sources in an open and dynamic environment, such as the Web or a
- digital library, may also benefit from an ontology service. There are already implementations [6] that use one domain
- ontology to integrate several information sources, managed by a dedicated agent, still allowing each source to use its
- private ontology. Every user can also have his own ontology depending on his preference, his role in the domain, or
- simply his known language. Every used ontology is a subset of the domain ontology or there exists a map between it
- and the domain ontology; the knowledge about these relationships (subset and mapping) is usually maintained by some
- 470 ontology-dedicated agents.
- 471 Some applications use machine learning techniques to adaptively extend an ontology based on the interaction of the
- 472 user with the system. In this case, at the execution time, several user agents may compete or collaborate to request to
- 473 a dedicated agent to modify an ontology.
- 474 The development of this specification tried to take into account the requirements from all these kinds of applications.
- Hopefully, the specification should be general enough to allow even wider applicability.

#### 5.3 Some sample scenarios illustrating offered features

## 477 5.3.1 Scenario 1 – Querying the OA for definition of terms

- 478 This scenario shows the usage of an Ontology Agent to access definition of terms when using large linguistic
- 479 ontologies.

- Let's consider an agent B able to index pictures based on their captions and send them on a demand basis.
- An agent A, which for instance is a user interface agent, is willing to get pictures of "diseased citrus" for its user, who is
- 482 a "farmer" and wants to discover a diagnosis for his citrus trees. A, then, requests B, to send pictures of "diseased
- citrus" by referring to a given domain ontology, e.g. the "farmer" ontology.
- 484 B discovers that no pictures under the name "citrus" are available. Before sending the answer to A, B queries the
- appropriate OA (where the "farmer" ontology resides) to obtain sub-species of "citrus" (may be also sub-species of the
- 486 "diseased" property) within the given ontology.
- OA answers B that "oranges" and "lemon" are sub-species of "citrus".
- 488 Then, B finds pictures of "diseased lemon" and "diseased orange" and sends them to the agent A.
- 489 The scenario might continue with the user, i.e. the farmer, looking at the several pictures and finding a match with the
- 490 problem his trees have. Found the problem, may be he then asks the agent A to find for a diagnosis and a cure for it.
- 491 Even in this case, the service provided by the OA might be useful again.

The existence of an explicit declarative ontology managed by an external agent, the OA, allows B to concentrate on its

- actual task, indexing and sending pictures, more than on the maintenance of the ontology itself. The agent B may also
- 494 be more light-weighted as it is not necessary to encode in its code all the ontology but relations and definition of
- concepts can be accessed on demand by querying the OA.
- Even the agent A may need to access the same OA, for instance to explain to its user the type of "diseased" is in the
- 497 figure.

## 498 5.3.2 Scenario 2 – selecting a shared ontology

- Agent\_SP is the Service Provider for electronic commerce of a given merchant. It has simple behaviors referring to the
- 500 "sell-products" ontology. It has other more complex behaviors referring to the "sell-wholesale-products" ontology. The
- 501 complex behaviors are designed as extensions of the simple ones. The "sell-wholesale-products" ontology is defined
- explicitly in an ontology server (e.g. Ontolingua) as an extension of the "sell-products" ontology.
- The ontology server is accessible by agents of a given FIPA compliant platform through an Ontology Agent named
- 504 OA1. Following the FIPA ontologies naming scheme, these two ontologies are named as follows:
- 505 OA1@iiop://cnet.fr/sell-products and OA1@iiop://cnet.fr/sell-wholesale-product Both of these ontologies refer to the
- 506 electronic commerce domain.
- Agent\_SP would like to sell products. It makes a call for proposal using a CFP communicative act; the content of this
- communicative act refers to the OA1@iiop://cnet.fr/sell-wholesale-products ontology. Agent\_C is a Customer. It has
- only simple behaviors referring to the OA1@iiop://cnet.fr/sell-products ontology. Agent-C does not know the
- OA1@iiop://cnet.fr/sell-wholesale-products ontology and as a consequence has no precise idea of the purpose of this
- Call-For-Proposals. However Agent\_C believes that the Call-For-Proposals of Agent\_SP is interesting to it, for instance
- 512 because:

516

530

- it believes that all Call-For-Proposals from Agent\_SP are interesting to it, or
- a third party agent knowing the needs of Agent\_C and understanding this CFP has recommended Agent\_C to answer this CFP, or
  - it has behavior referring to the electronic commerce domain (that is at least the case in this example).
- 517 Following the Call-For-Proposals of Agent\_SP, three different protocols of interaction could be considered:
- 518 1. Agent\_C queries Agent\_SP to know if other ontologies can be used in this Call-For-Proposals. Agent\_SP 519 answers that the *OA1@iiop://cnet.fr/sell-products* ontology can be used. If Agent\_C does not know this 520 ontology (this general case does not apply in this example), the process of interaction is repeated.
- Agent\_C queries the DF to determine if it knows OAs providing access to electronic commerce domain. DF answers to Agent\_C with a list of OAs including OA1. Agent-C queries all these OAs about ontologies related to the OA1@iiop://cnet.fr/sell-wholesale-products. OA1 informs Agent\_C that the "OA1@iiop://cnet.fr/sell-wholesale-products" ontology.

  Wholesale-products ontology is an extension of "OA1@iiop://cnet.fr/sell-wholesale-product" ontology.
- Agent\_C asks Agent\_SP if it can use the " OA1@iiop://cnet.fr/sell-product" ontology.
- Agent\_C queries the DF to determine if it knows OA1's address. DF gives back the OA1's address. Agent-C queries OA1 about ontologies. OA1 informs Agent\_C that the OA1@iiop://cnet.fr/sell-wholesale-products ontology is an extension of OA1@iiop://cnet.fr/sell-product ontology. Agent\_C asks Agent\_SP if it can use the OA1@iiop://cnet.fr/sell-product ontology.

## 5.3.3 Scenario 3 – testing equivalence

- 531 In this scenario an agent has to check the logical equivalence of two ontologies.
- An ontology designer in U.S declares the ontology "*car-product*" to the ontology agent OA2, which is referred within the OA2 under the name *OA2* @*http://makers.ford.com/car-product*, following the FIPA ontologies naming scheme;

- The ontology designer declares a complete French translation of its ontology "car-product" to the ontology agent OA1 in France under the name OA1@http://www.ford.fr/voiture. Moreover these two ontologies are declared equivalent to OA1. The exact mapping is provided to the OA1;

- Agent A2 (in US) requests OA2 to provide an ontology of domain "cars"; the ontology name OA2@http:// 538 makers.ford.com/car-product is returned;
- Agent A2 wants to communicate with A1 in France about "cars" with the ontology *OA2@http:// makers.ford.com/car-product*. Note that agent A1 does not know this ontology.
- 541 Agent A1 queries if OA1 is able to provide an ontology equivalent to OA2@http://makers.ford.com/car-product
- OA1 returns OA1@http://www.ford.fr/voiture to A1;
- A1 informs A2 that these two ontologies OA1@http://www.ford.fr/voiture and OA2@http:// makers.ford.com/car producare equivalent. And that OA1 can be used as a translator.
- 545 The dialogue between A1 and A2 can then start.

## 546 5.3.4 Scenario 4 – finding ontologies

- In this scenario, an agent A wants to know the list of ontologies referring to the "car" term. The agent believes that such ontology exists because it has received a natural language request from a user including this term. However, it has no idea of the kind of concepts underlying this symbol, and it would like to access its definition without any human
- 550 intervention.

557

558

559

560

561

562

563

564

565

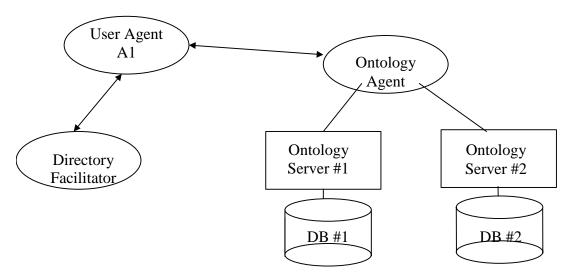
566

567

- 551 A1 wants to know the list of ontologies referring to a given term
- 552 A1 queries the DF for the list of OAs available.
- 553 A1 queries each OA for the list of ontologies that include the given term.
- OA queries all the ontologies that it is able to access, about an object, a property and a class labeled with the given term

#### 556 5.3.5 Scenario 5 - translation of terms

This scenario gives a pragmatic example illustrating the "use of translation of terms" in a multi-agent context. It involves naming of terms. Consider a project integrating two legacy databases. Users of the integrated system want to continue seeing the integrated databases in the terms they are used to, the terms of the legacy database they were using. The first database contains information about the aircraft parts owned by the aircraft manufacturer; the second database describes aircraft parts owned by the aircraft operator. In each database an aircraft part has a name. However, one database calls it a *name*, and the other calls it *nomenclature*. In other words, *name* and *nomenclature* are based on the same concept definition (the name of a part). A query server answers queries from user agents (user interfaces and agents acting for users). The query server uses a domain ontology that integrates the data source ontologies. The user interface is based on a user model with user ontologies. This permits one user to specify and see part nomenclature in his user interface while another will see part name. We translate terms to answer queries based on each user ontology, and we also translate queries for each database.



569 Figure 2 - Model of scenario 5

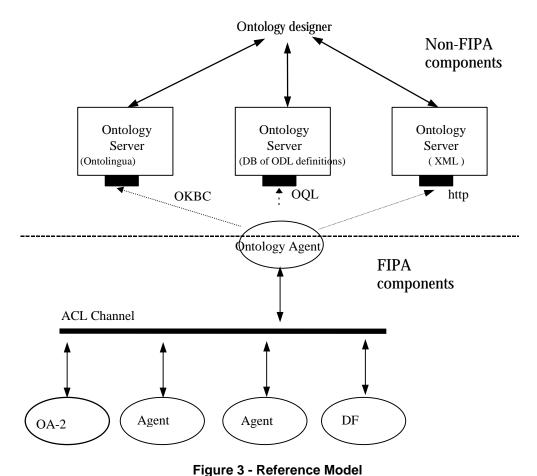
- 570 An agent, A1, wants to translate a given term from a first ontology into the corresponding term from a second one.
- 571 A1 queries DF for an OA which supports the translation between these ontologies
- 572 DF returns the name of a given OA; this OA knows the format of the ontologies involved (XML, OKBC, ..) and has capabilities to make translation between these ones
- 574 A1 queries this OA

568

OA translates the requested term from Ontology Server #1 to Ontology Server #2 where Ontologies 1 and 2 contain the terms defined respectively in databases #1 and #2.

## 6 Specification of the Ontology Service

## 6.1 Reference Model



The figure above shows the reference model of this specification.

Ontologies are stored at an ontology server. In general, several servers may exist with different interfaces and different capabilities. The Ontology Agent allows agents to discover ontologies and servers and to access their services in a unique way, that is more suitable to the agent communication mechanism. Furthermore, it can implement extra functionalities such as a translation service or it can bring to the agent community knowledge about relationships between the different ontologies. This reference model does not preclude that in some particular implementations, the Ontology Agent might wrap directly one Ontology Server.

The scope of this FIPA specification is ACL level communication between agents and not communication between the Ontology Agent and the Ontology Servers (e.g. OKBC, OQL, any other proprietary protocol). Therefore, a FIPA compliant OA will have to be developed on a custom basis to support interfaces with the non-FIPA compliant ontology severs to be used.

## 6.1.1 Services provided by the Ontology Agent

The OA must be able to participate in a communication about the following tasks, possibly responding that it is not able to execute these tasks:

Help a FIPA agent in selecting a shared (sub)ontology for communication,

- 596 Create and update an ontology, or only some terms of an ontology.
- translate expressions between different ontologies (different names with same meanings),
- 598 Respond to query for relationships between terms or between ontologies,
- 599 discovery of public ontologies in order to access them.
  - Furthermore, the OA allows the Ontology Server to make its ontologies publicly available in the agent domain.

## 6.2 Naming and referring Ontologies

600

601

602

603

604

605

606

607

608

615

616

617

618

619

620

621

622

623

624

625

626

627

628 629

630

632

633

Each ontology is stored at an ontology server. The Ontology Agent (OA) registers the list of supported ontologies with the Directory Facilitator (DF). Within an OA each ontology is uniquely named, registered and identified by a logical name managed by the Ontology Agent. It hides from the agent community the physical name of the ontology, both the name of the server (e.g. Ontolingua) and the actual name of the ontology itself. The OA is only responsible for knowing the mapping to the physical name, while all ACL messages and references are assumed to refer directly to this ontology identifier.

The following grammar defines the syntax for the ontology identifier in EBNF notation.

```
609
                                   [ OntologyAgentName Delimiter ] OntologyLogicalName .
         OntologyName
610
         OntologyAgentName
                                =
                                    AgentName .
611
         OntologyLogicalName
                                =
                                    Word .
612
         Delimiter
                                   131
613
         Word
                                =
                                            see Fipa97 Part 2
                                             see Fipa97 Part 1
614
         AgentName
                                =
```

Note: It is required that the OntologyName does not include the character '?' in order to be able to separate the name of the OntologyAgent.

Example: The following is an example of a communicative act naming the car-ontol ontology which is managed by the ontology agent OA1@iiop://cselt.it:50/acc

```
(inform ... :ontology OA1@iiop://cselt.it:50/acc?car-ontol)
```

Note: Based on these assumptions, it might happen that two OAs register the same physical ontology with different logical names, or that two OAs register the same logical name for two different physical ontologies. The assumption is here that the OAs are themselves responsible for discovering such equivalence and exploiting this knowledge in the service they provide.

Note: The grammar allows the ability to include both the version and the name space in the ontology logical name. The way this is done is not mandated by this specification.

## 6.3 Relationships between Ontologies

In an open environment, agents may benefit, in some applications, from knowing the existence of some relationships between ontologies, for instance to decide if and how to communicate with other agents. Even if in principle every agent may believe such relationships, the ontology agent has the most adequate role in the community to know that. It can be then queried for the value of such relationships and it can use that for translation or for facilitating the selection of a shared ontology for agent communication. The following predicate must be used for this purpose

```
631 (ontol-relationship ?01 ?02 ?level)
```

which is defined to be true when a relationship of level level exists between the two ontologies in the arguments of and o2. The argument level may assume one of the following values:

Extension	when O1 extends the ontology O2
Identical	when the two ontologies O1 and O2 are identical
Equivalent	when the two ontologies O1 and O2 are equivalent
Strongly-translatable	when the source ontology O1 is strongly-translatable to the target ontology O2
Weakly-translatable	When the source ontology O1 is weakly-translatable to the target ontology O2
Approx-translatable	when the source ontology O1 is approximately translatable to the target ontology O2

Note: The problem of deciding if two logical theories (as ontologies in general are) have relationships to each other, is in general computationally very difficult. For instance, it can quickly become undecidable if two ontologies are identical when the expressive power of the ontologies concerned is high enough. Therefore, asserting that two ontologies have a relationship to each other as defined in this section, will often require manual intervention.

#### 6.3.1 Level = extension

It is common and good engineering practice to build a new ontology by extending or combining existing ones. The extension level of relationship captures this reuse practice.

When (ontol-relationship 01 02 extension) holds, then the ontology 01 extends or includes the ontology 02. Informally this means that all the symbols that are defined within the 02 ontology are found in the 01 ontology, with the very important restriction that the properties expressed between the entities in the 02 ontology are conserved in the 01 ontology.

This specification makes no distinction between extension and inclusion relationships between ontologies.

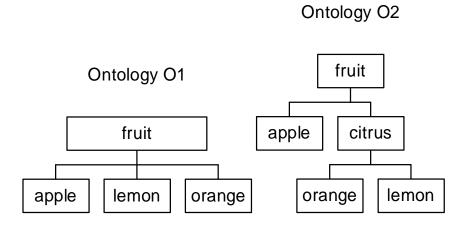


Figure 4 - Example of extension of ontology

**Example 1 (extension)**: In the Ontology O1 the class "fruit" is split into the "apple", "lemon" and "orange" classes. The ontology O2 extends O1 by inserting the class "citrus" between the class "fruit" and both classes "orange" and "lemon". In this case the predicate holds since all entities in O1 are in O2 and since all relations in O1 still hold. For instance, in O1 "lemon is a fruit", and in O2 "lemon is a citrus" and "citrus is a fruit" implies that "lemon is a fruit".

**Example 2 (inclusion)**: 01 defines "cars", 02 defines "cars" and "vans" by reusing without any modification all classes involved in the "cars" class defined in 01. Once more (ontol-relationship 02 01 extension) holds.

#### 6.3.2 Level = identical

This level is used to assert that two ontologies 01 and 02 are identical. By identical, we mean that the vocabulary, the axiomatization and the representation language used are physically identical, like are for instance two mirror copies of a file. However two identical ontologies could be named and referred under different names.

Note: It may be important to notice that two identical ontologies may still commit to different conceptualizations, since they may differ in the way their axiomatizations reflect the intended models (see Annex A). Consider for instance two ontologies identical to O1, consisting only of the axioms that reflect the ISA relationships between kinds of fruit: one may commit to a conceptualization where the instances of fruit classes are intended as solid things, while the other one may assume that fruits are amounts of fruit stuff. As long as the commitments with respect to the object/stuff distinction are not made explicit, the two ontologies, although identical, may be used by different applications for very different things. Recognizing the different conceptualizations may not be a problem as long as the vocabulary is the same, but it may lead to serious troubles in case of translatable ontologies, where a wrong ontology translation may be performed on the basis of a mapping between the axiomatizations. This problem is in principle unavoidable, and can be limited only by resorting to a common top-level ontology, used to make explicit the intended conceptualization without the need of detailed axiomatizations.

## 6.3.3 Level = equivalent

Two ontologies 01 and 02 are said to be equivalent whenever they share the same vocabulary and the same logical axiomatization, but possibly are expressed using different representation languages (for instance *Ontolingua* and *XML*). If we consider a particular ontology server with given deduction capabilities, every thing that is provable or deductible from 01 will be provable from 02 and *vice versa*. Moreover, the following property holds: if 01 and 02 are equivalent then 01 and 02 are strongly-translatable in both ways. In this case only a mapping between the representation languages is required.

Note: It must be noticed that equivalent ontologies may still be served by different ontology servers with different deduction capabilities. That means, in turn, that equivalence between ontologies does not guarantee equivalence of results: what an agent can do or cannot do when using an ontology does not only depend on the ontology but on the couple (ontology, ontology server).

#### 6.3.4 Level = weakly-translatable

This level relates two ontologies Osource and Odest when it is possible to translate from Osource to Odest, even if with a possible loss of information. Odest is then supposed to share a subset of the vocabulary and axiomatization of Osource. It means that some terms or relationships from Osource will be possibly simplified when translated to Odest. It means also that some terms or relationships will not be translatable to Odest, because they do not appear in the Odest axiomatization. Nevertheless, a weak translation should not introduce any inconsistency.

**Example**: let us consider the French (Osource) and English (Odest) simple ontologies on fruit such as:

- In Osource: a "fruit" is an "agrume" or "pomme" or "poire", and an "agrume" is either a "citron" an "orange" or a "pamplemousse"
- In Odest: a "fruit" is either a "lemon", an "orange" or an "apple"

Osource is weakly-translatable to Odest with the vocabulary mapping ("pomme" -> "apple"; "citron"->"lemon"; "orange" -> "orange"; "fruit" -> "fruit") with a loss of information concerning "pamplemousse", "poire" and the conceptualization of "agrume" as the subclass of "fruit" containing "citron", "pamplemousse" and "orange". Nevertheless after translation "lemons" and "oranges" are still "fruits".

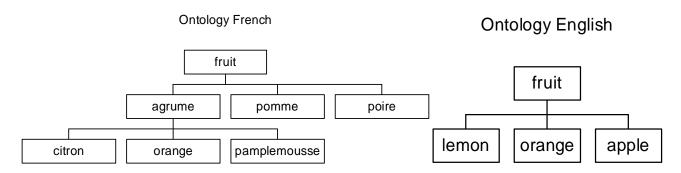


Figure 5 - Example of ontologies weakly-translatable

#### 6.3.5 Level = strongly-translatable

An ontology Osource is said to be related with level strongly-translatable to ontology Odest if 1/ the vocabulary of Osource can be totally translated to the vocabulary of Odest, 2/ the axiomatization of Osource holds in Odest, 3/ there is no loss of information from Osource to Odest, 4/ there is no introduction of inconsistency. However, the representation languages used by Osource and Odest can still be different.

**Example**: let us consider the English(Osource) and French(Odest) ontologies, such as:

- In Osource: a "fruit" is a either a "citrus", an "apple" or a "pear", and a "citrus" is either a "lemon" or an "orange".
- In Odest: a "fruit" is an "agrume" or a "pomme" or a "poire", and an "agrume" is either a "citron" an "orange" or a "pamplemousse"

Osource is strongly-translatable to Odest with the vocabulary mapping ("apple" -> "pomme"; "lemon"->" citron"; "orange" -> "orange"; "fruit" -> "fruit", "pear" -> "poire", "citrus"->"agrume"). Moreover every property that holds in Osource holds in Odest after translation. Thus this is an example of a strongly-translatable predicate. The reverse translation i.e. Odest to Osource is not strongly-translatable since "pamplemousse" is not defined in Osource.

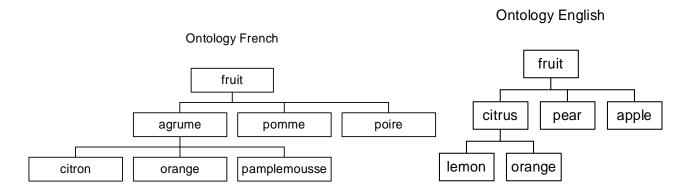


Figure 6 - Example of ontologies strongly-translatable

### 6.3.6 Level = approx-translatable

This level is the less restrictive. Two ontologies Osource and Odest are said to be related with level approxtranslatable if they are weakly-translatable with introduction of possible inconsistencies, e.g. some of the relations become no more valid and some constraints do not apply anymore.

**Example:** This example shows two ontologies that refer to a term which has slightly different meanings according to the context in which it is used. The two ontologies are respectively "ingredients for Chinese Cooking" and "ingredients for

717 European Cooking". In both ontologies, we consider the two following classes "parsley" and "pepper". The difference is that in "Chinese cooking" ontology, "coriander" is classified as a sort of "parsley", because its leaves are used and that 718 in European cooking "coriander" is classified as a sort of pepper, because only its seeds (called "Chinese" pepper) are 719 720 used. The term "coriander" enjoys different properties in the two ontologies, even if it refers to the same plant.

If we consider a translation between these two ontologies, the translation of "coriander" (in the Chinese Cooking ontology) by "coriander" (in the European Cooking ontology) can be useful mainly because as said previously the term designates the same plant. Nevertheless, some of the properties expressed in the "Chinese Cooking" ontology do not hold any more in the "European Cooking" ontology and vice versa.

#### 6.3.7 **General properties**

721

722

723

724

725

727

730

736

737

738

739 740

744

746

747

748

749 750

751

752

- 726 The following properties hold between level of relationships:
  - strongly-translatable weakly-translatable approx-translatable
- 728 equivalent(O1,O2) strongly-translatable(O1,O2) strongly-translatable(O2,O1)
- 729 identical equivalent

#### Registration of the Ontology Agent with the DF 6.4

- 731 In order for an agent to advertise its willingness to provide a set of ontology services to an agent domain, it must 732 register with a DF (as described in [1]). Of course, the DF is not responsible for ensuring the validity of the provided 733 service.
- 734 As part of this registration process a number of constant values are introduced which universally identify the ontology 735 services:
  - the :service-type must be declared as a fipa-oa service;
  - the :service-ontology is identified by the constant fipa-ontol-service-ontology, which identifies the set of actions that can be requested to be performed by a FIPA Ontology Agent;
  - the :fixed-properties list must include the set of supported-ontologies (:supported-ontologies <ontology-description>+)
- The ontology description must include the following attributes: 741
- 742 :ontology-name - the logical reference to the ontology. This reference is used as the ontology parameter 743 in ACL messages. Only the OA knows the physical name i.e. the physical location of the ontology server;
  - :version this optional parameter allows to register with the DF the version of the ontology;
- 745 :source-languages - the languages in which the ontology is stored on the ontology server;
  - :domains the type of application domains in which the ontology is considered suitable. Syntactically this is an expression.
  - In addition to the set of supported ontologies, the OA may also register its translation capabilities between different ontologies (if it has any). Notice that the specification does not prevent non-OA agents to also have translation capabilities. The translation capabilities may include ontology translation, language translation or both. The following constant values must be used to register translation services:
    - the :service-type must be declared as a translation-service;

the :service-ontology must include the fipa-meta-ontology, which identifies the set of actions that can be requested to be performed by a FIPA Ontology Agent, regarding translation services;

```
- the: fixed-properties list must include the list of available ontology-translation-types (:ontology-translation-types <translation description>+) and/or the list of available language translation types (:language-translation-types <translation description>+)
```

As a consequence, the Agent Management Grammar [section 9.1 of 5] is enriched as follows:

```
FIPA-Service-Desc-Item = ...
                                   (see Fipa97 Part 1)
                        "(" ":fixed-properties" FixedProperties ")"
FixedProperties
                       = SLTerm
                       "(" ":supported-ontologies" OntologyDescription + ")"
                        "(" ":ontology-translation-types" TranslationDescr
                                                                                      ")"
                        "(" ":language-translation-types" TranslationDescr + ")".
                       = "(" ":ontology-name"
OntologyDescription
                                                 OntologyName
                              [ OntologyVersion ]
                             ":source-languages" SLTerm
                             ":domains"
                                                 SLTerm ")" .
OntologyName
                       = (see section 6.2)
                       = "(" ":from" OntologyName [OntologyVersion]
TranslationDescr
                             ":to" OntologyName [OntologyVersion]
                            [":level" TranslationLevel ] ")"
                       "(" ":from" LanguageName ":to" LanguageName
                            [ ":level" TranslationLevel ] ")".
                      = ":version" SLConstant.
OntologVersion
LanguageName
                      = Word.
TranslationLevel
                      = "weakly-translatable"
                                                 "strongly-translatable" |
                        "approx-translatable"
                                                "equivalent"
```

The default value for TranslationLevel is equivalent.

755 756

757

758

759

760

761

762 763

764

765 766

767 768

769

770

771

772 773

774

775

776

777

778

779 780 781

782 783

784 785

786

787

```
789
      Example: The following is an example of registration of an OA with the DF:
790
      (request
791
        :sender
                   oa@iiop://agentland.com:50/acc
792
        :receiver df@iiop://fipa.org:50/acc
793
        :ontology fipa-agent-management
794
        :language SL0
795
        :protocol fipa-request
796
        :content
797
          (action df@iiop://fipa.org:50/acc
798
            (register
799
               (:df-description
800
                 (:agent-name oa@iiop://agentland.com:50/acc)
801
                 (:agent-type fipa-oa )
802
                 (:address
                              (iiop://fipa.org/acc iiop://agentland.com/acc))
803
                 (:agent-services
804
                   (:service-description
805
                     (:service-type
                                         fipa-oa)
806
                     (:service-ontology fipa-ontol-service-ontology)
```

FIPA 98 version 1.0 Part 12 ©FIPA (1998)

```
807
                     (:service-name
                                        Serv_Name1)
808
                     (:fixed-properties
809
                       (:supported-ontologies
810
                         (:ontology-name
                                             fipa-vpn-provisioning
811
                          :version
                                             a1
812
                          :source-languages xml
813
                          :domains
                                             telecoms)
814
                         (:ontology-name
                                             product
815
                          :source-languages kif
816
                          :domains
                                              commerce))))
817
                   (:service-description
818
                     (:service-type
                                        translation-service)
819
                     (:service-ontology fipa-ontol-service-ontology)
820
                     (:service-name
                                        Serv_Name2)
821
                     (:fixed proporties
822
                       (:ontology-translation-types
823
                         (:from fipa-vpn-provisioning :to product
824
                          :level weakly-translatable)
825
                         (:from product
                                                       :to italianproduct
826
                          :level strongly-translatable))
827
                       (:language-translation-types
828
                         (:from SL
                                           :to KIF
                                                       :level weakly-translatable)
829
                         (:from OntoLingua :to LOOM
                                                       :level strongly-translatable)))))
830
                (:interaction-protocols (fipa-request))
831
                (:ontology fipa-ontol-service-ontology)
832
                 (:df-state active)))))
833
```

#### 6.4.1 Querying the DF

836

838

839

840

841

842

843

844

834 The agent management search action described in FIPA 97 part 1 enables an agent to query the DF for available 835 ontology related services, namely:

- the list of registered OAs;
- 837 the list of OAs that support ontologies in a given domain;
  - the basic properties of a given ontology (e.g. domain, source-language);
  - the list of OAs that provide a specific translation service

It is also possible for an agent to query a DF to establish what agents claim to understand a given ontology. The reply could be a list of OA who offer such an ontology, the requesting agent can then use it intelligence to decide which ontology service is wishes to use.

Example: The following example describes the case where an agent (the pca-agent in the example) queries a DF to establish what OA agents can support the fipa-vpn-provisioning ontology.

```
845
       (request
846
                   :sender
                               pca-agent@iiop://agentland.com:50/acc
847
                               df@iiop://fipa.org:50/acc
                   :receiver
848
                   :ontology
                               fipa-agent-management
849
                   :language
                               SL0
850
                   :protocol
                               fipa-request
851
                   :reply-with search-123
852
                   :content
853
                         (action df@iiop://fipa.org:50/acc
854
855
                           (:df-description
856
                             (:agent-services
857
                                (:service-description
858
                                  (:service-type fipa-oa)
```

864

865

909

910

911

912 913 The DF responds listing the details of the appropriate OAs registered in a ACL message of the form:

```
866
      (inform
867
                  df@iiop://fipa.org:50/acc
        :sender
868
        :receiver pca-agent@iiop://agentland.com:50/acc
869
        :ontology fipa-agent-management
870
        :language SL0
871
        :protocol fipa-request
872
        :in-reply-to search-123
873
        :content
874
          (result (action df search)
875
              (:df-description
876
                (:agent-name oa@iiop://agentland.com:50/acc)
877
                (:agent-type fipa-oa )
878
                (:address
                              (iiop://fipa.org/acc iiop://agentland.com/acc))
879
                (:agent-services
880
                  (:service-description
881
                     (:service-type
                                        fipa-oa)
882
                     (:service-ontology fipa-ontol-service-ontology)
883
                                        Serv_Name1)
                     (:service-name
884
                     (:fixed-properties
885
                       (:supported-ontologies
886
                         (:ontology-name
                                             fipa-vpn-provisioning
887
                          :source-languages xml
888
                          :domains
                                             telecoms)
889
                         (:ontology-name
                                              product
890
                          :source-languages
                                              kif
891
                          :domains
                                              commerce))))
892
                  (:service-description
893
                                       translation-service)
                     (:service-type
894
                     (:service-ontology fipa-ontol-service-ontology)
895
                     (:service-name
                                        Serv_Name2)
896
                     (:fixed proporties
897
                       (:ontology-translation-types
898
                         (:from fipa-vpn-provisioning :to product
899
                          :level weakly-translatable)
900
                         (:from product
                                                       :to italianproduct
901
                          :level strongly-translatable))
902
                       (:language-translation-types
903
                         (:from SL
                                            :to KIF
                                                         :level weakly-translatable)
904
                         (:from OntoLingua :to LOOM
                                                         :level strongly-translatable)))))
905
                (:interaction-protocols (fipa-request))
906
                (:ontology fipa-ontol-service-ontology)
907
                (:df-state active)))))
908
```

## 6.5 FIPA Knowledge Model and FIPA meta-ontology

One of the goals of this specification is to allow agents to talk about and manipulate knowledge, for instance to query for the definition of a concept or to define a new concept. A standard meta-ontology and knowledge model is necessary for this purpose, which describes the primitives used by a knowledge representation language, like concepts, attributes, relations, ...

FIPA adopts for its specification the knowledge model of the OKBC version 2.0.4 document (chapter 2 of [3]), which is hereafter defined and referred with the reserved constant Fipa-meta-ontology. The adopted Knowledge Model supports an object-oriented representation of knowledge and provides a set of representational constructs commonly found in object-oriented knowledge representation systems.

918

919

920

921

922

923

924

925

926

It must be noticed that the adoption of this meta-ontology does not prevent the usage of whatever knowledge representation language a designer wants to use. Instead, for a FIPA compliant agent, this is mandated and serves the purpose of the interlingua for knowledge that is being communicated, that is knowledge obtained from or provided to an Ontology Agent must be expressed in this Knowledge Model. It is left to agents, then, the responsibility to translate knowledge from the actual knowledge representation language into and out of this interlingua, as needed.

For an accurate understanding of this knowledge model, the reader should directly refer to [3]. However, for quick reference and to simplify the reading of this document, the following box is an integral reproduction of the Chapter 2 of the OKBC specifications, version 2.0.4. This has been added to the specification for the convenience of the reader.

The OKBC Knowledge Model

The Open Knowledge Base Connectivity provides operations for manipulating knowledge expressed in an implicit representation formalism called the *OKBC Knowledge Model*, which we specify in this chapter. The OKBC Knowledge Model supports an object-oriented representation of knowledge and provides a set of representational constructs commonly found in object-oriented knowledge representation systems (KRSs) [4]. Knowledge obtained from an KRS using OKBC or provided to an KRS using OKBC is assumed in the specification of the OKBC operations to be expressed in the Knowledge Model. The OKBC Knowledge Model therefore serves as an implicit *interlingua* for knowledge that is being communicated using OKBC, and systems that use OKBC translate knowledge into and out of that interlingua as needed.

The OKBC Knowledge Model includes constants, frames, slots, facets, classes, individuals, and knowledge bases. We describe each of these constructs in the sections below. To provide a precise and succinct description of the OKBC Knowledge Model, we use the Knowledge Interchange Format (KIF) [2] as a formal specification language. KIF is a first-order predicate logic language with set theory, and has a linear prefix syntax.

**Constants** 

The OKBC Knowledge Model assumes a universe of discourse consisting of all entities about which knowledge is to be expressed. Each OKBC knowledge base may have a different universe of discourse. However, OKBC assumes that the universe of discourse always includes all constants of the following basic types:

integers

floating point numbers

strings

symbols

lists

950 classes

Classes are sets of entities<sup>1</sup>, and all sets of entities are considered to be classes. OKBC also assumes that the domain of discourse includes the logical constants true and false.

<sup>&</sup>lt;sup>1</sup> We use the term *class* synonymously with the term *concept* as used in the description logic community.

## 

## 

## 

## Frames, Own Slots, and Own Facets

A *frame* is a primitive object that represents an entity in the domain of discourse. Formally, a frame corresponds to a KIF constant. A frame that represents a class is called a *class frame*, and a frame that represents an individual is called an *individual frame*.

A frame has associated with it a set of *own slots*, and each own slot of a frame has associated with it a set of entities called *slot values*. Formally, a slot is a binary relation, and each value V of an own slot S of a frame F represents the assertion that the relation S holds for the entity represented by F and the entity represented by V (i.e.,  $(S F V)^2$ ). For example, the assertion that Fred's favorite foods are potato chips and ice cream could be represented by the own slot Favorite-Food of the frame Fred having as values the frame Potato-Chips and the string ``ice cream''.

An own slot of a frame has associated with it a set of *own facets*, and each own facet of a slot of a frame has associated with it a set of entities called *facet values*. Formally, a facet is a ternary relation, and each value V of own facet Fa of slot S of frame Fr represents the assertion that the relation Fa holds for the relation S, the entity represented by Fr, and the entity represented by V (i.e., (Fa S Fr V)). For example, the assertion that the favorite foods of Fred must be edible foods could be represented by the facet :VALUE-TYPE of the Favorite-Food slot of the Fred frame having the value Edible-Food.

Relations may optionally be entities in the domain of discourse and therefore representable by frames. Thus, a slot or a facet may be represented by a frame. Such a frame describes the properties of the relation represented by the slot or facet. A frame representing a slot is called a *slot frame*, and a frame representing a facet is called a *facet frame*.

## **Classes and Individuals**

A *class* is a set of entities. Each of the entities in a class is said to be an *instance of* the class. An entity can be an instance of multiple classes, which are called its *types*. A class can be an instance of a class. A class which has instances that are themselves classes is called a *meta-class*.

Entities that are not classes are referred to as *individuals*. Thus, the domain of discourse consists of individuals and classes. The unary relation class is true if and only if its argument is a class and the unary relation individual is true if and only if its argument is an individual. The following axiom holds:<sup>3</sup>

```
(<=> (class ?X) (not (individual ?X)))
```

The class membership relation (called *instance-of*) that holds between an instance and a class is a binary relation that maps entities to classes. A class is considered to be a unary relation that is true for each instance of the class. That is,<sup>4</sup>

<sup>&</sup>lt;sup>2</sup> KIF syntax note: Relational sentences in KIF have the form (<relation name> <argument>\*)

<sup>&</sup>lt;sup>3</sup> Notes on KIF syntax: Names whose first character is ``?" are variables. If no explicit quantifier is specified, variables are assumed to be universally quantified. <=> means ``if and only if".

```
984
985
(<=> (holds ?C ?I) (instance-of ?I ?C))
The relation type-of is defined as the inverse of relation instance-of. That is,

(<=> (type-of ?C ?I) (instance-of ?I ?C))
The subclass-of relation for classes is defined in terms of the relation instance-of, as follows. A class Csub is a subclass of class Csuper if and only if all instances of Csub are also instances of Csuper. That is,5

(<=> (subclass-of ?Csub ?Csuper)
```

Note that this definition implies that subclass-of is transitive. (I.e., If A is a subclass of B and B is a subclass of C, then A is a subclass of C.)

The relation superclass-of is defined as the inverse of the relation subclass-of. That is,

```
(<=> (superclass-of ?Csuper ?Csub) (subclass-of ?Csub ?Csuper))
```

# Class Frames, Template Slots, and Template Facets

A class frame has associated with it a collection of *template slots* that describe own slot values considered to hold for each instance of the class represented by the frame. The values of template slots are said to *inherit* to the subclasses and to the instances of a class. Formally, each value V of a template slot S of a class frame C represents the assertion that the relation template-slot-value holds for the relation S, the class represented by C, and the entity represented by V (i.e., (template-slot-value S C V)). That assertion, in turn, implies that the relation S holds between each instance I of class C and value V (i.e., (S I V)). It also implies that the relation template-slot-value holds for the relation S, each subclass Csub of class C, and the entity represented by V (i.e., (template-slot-value S Csub V)). That is, the following *slot value inheritance axiom* holds for the relation template-slot-value:

Thus, the values of a template slot are inherited to subclasses as values of the same template slot and to instances as values of the corresponding own slot. For example, the assertion that the gender of all female persons is female could be represented by template slot Gender of class frame Female-Person having the value Female. Then, if we created an instance of Female-Person called Mary, Female would be a value of the own slot Gender of Mary.

<sup>&</sup>lt;sup>4</sup> Note on KIF syntax: holds means ``relation is true for". One must use the form (holds ?C ?I) rather than (?C ?I) when the relation is a variable because KIF has a first-order logic syntax and therefore does not allow a variable in the first position of a relational sentence.

<sup>&</sup>lt;sup>5</sup> Note on KIF syntax: => means ``implies"

A template slot of a class frame has associated with it a collection of *template facets* that describe own facet values considered to hold for the corresponding own slot of each instance of the class represented by the class frame. As with the values of template slots, the values of template facets are said to inherit to the subclasses and instances of a class. Formally, each value V of a template facet F of a template slot S of a class frame C represents the assertion that the relation *template-facet-value* holds for the relations F and S, the class represented by C, and the entity represented by V (i.e., (template-facet-value F S C V)). That assertion, in turn, implies that the relation F holds for relation S, each instance I of class C, and value V (i.e., (F S I V)). It also implies that the relation template-facet-value holds for the relations S and F, each subclass Csub of class C, and the entity represented by V (i.e., (template-facet-value F S Csub V)).

In general, the following facet value inheritance axiom holds for the relation template-facet-value:

Thus, the values of a template facet are inherited to subclasses as values of the same template facet and to instances as values of the corresponding own facet.

Note that template slot values and template facet values *necessarily* inherit from a class to its subclasses and instances. Default values and default inheritance are specified separately, as described in Section 2.8.

## **Primitive and Non-Primitive Classes**

Classes are considered to be either *primitive* or *non-primitive* by OKBC. The template slot values and template facet values associated with a non-primitive class are considered to specify a set of necessary *and sufficient* conditions for being an instance of the class. For example, the class <code>Triangle</code> could be a non-primitive class whose template slots and facets specify three-sided polygons. All triangles are necessarily three-sided polygons, and knowing that an entity is a three-sided polygon is sufficient to conclude that the entity is a triangle.

The template slot values and template facet values associated with a primitive class are considered to specify only a set of necessary conditions for an instance of the class. For example, all classes of ``natural kinds" - such as <code>Horse</code> and <code>Building</code> - are primitive concepts. A KB may specify many properties of horses and buildings, but will typically not contain sufficient conditions for concluding that an entity is a horse or building.

Formally:

# **Associating Slots and Facets with Frames**

Each frame has associated with it a collection of slots, and each frame-slot pair has associated with it a collection of facets. A facet is considered to be associated with a frame-slot pair if the facet has a value for the slot at the frame. A slot is considered to be associated with a frame if the slot has a value at that frame or there is a facet that is associated with the slot at the frame. For example, if the template facet :NUMERIC-MINIMUM of template slot Age of frame Person had a value 0, then facet :NUMERIC-MINIMUM would be associated with the frame Person slot Age pair and

the slot Age would be associated with the frame Person. In addition, OKBC contains operations for explicitly associating slots with frames and associating facets with frame-slot pairs, even though there are no values for the slots or facets at the frame.

We formalize the association of slots with frames and facets with frame-slot pairs by defining the relations slot-of, template-slot-of, facet-of, and template-facet-of as follows:

So, in the example given above, the following sentences would be true: (template-slot-of Age Person) and (template-facet-of :NUMERIC-MINIMUM Age Person).

As with template facet values and template slot values, the template-slot-of and template-facet-of relations inherit from a class to its subclasses and from a class to its instances as the slot-of and facet-of relations. That is, the following slot-of inheritance axioms hold.

# **Collection Types for Slot and Facet Values**

OKBC allows multiple values of a slot or facet to be interpreted as a collection type other than a set. The protocol recognizes three collection types: *set*, *bag*, and *list*. A bag is an unordered collection with possibly multiple occurrences of the same value in the collection. A list is an ordered bag.

The OKBC Knowledge Model considers multiple slot and facet values to be sets throughout because of the lack of a suitable formal interpretation for (1) multiple slot or facet values treated as bags or lists, (2) the ordering of values in lists of values that result from multiple inheritance, and (3) the multiple occurrence of values in bags that result from multiple inheritance. In addition, the protocol itself makes no commitment as to how values expressed in collection types other than set are combined during inheritance. Thus, OKBC guarantees that multiple slot and facet values of a frame stored as a bag or a list are retrievable as an equivalent bag or list at that frame. However, when the values are inherited to a subclass or instance, no guarantees are provided regarding the ordering of values for lists or the repeating of multiple occurrences of values for bags. The collection types supported by a KRS can be specified by a behavior and the collection type of a slot of a specific frame can be specified by using the :COLLECTION-TYPE facet (see Section 2.10.2).

## **Default Values**

The OKBC knowledge model includes a simple provision for default values for slots and facets. Template slots and template facets have a set of *default values* associated with them. Intuitively, these default values inherit to instances unless the inherited values are logically inconsistent with other assertions in the KB, the values have been removed at the instance, or the default values have been explicitly overridden by other default values. OKBC does not require a KRS to be able to determine the logical consistency of a KB, nor does it provide a means of explicitly overriding default values. Instead, OKBC leaves the inheritance of default values unspecified. That is, no requirements are imposed on the relationship between default values of template slots and facets and the values of the corresponding own slots and facets. The default values on a template slot or template facet are simply available to the KRS to use in whatever way it chooses when determining the values of own slots and facets. OKBC guarantees that, unless the value of the :default behavior is :none, default values for a template slot or template facet asserted at a class frame will be retrievable *at that frame*. However, no guarantees are made as to how or whether the default values are inherited to a subclass or instance.

# **Knowledge Bases**

A *knowledge base* (KB) is a collection of classes, individuals, frames, slots, slot values, facets, facet values, frame-slot associations, and frame-slot-facet associations. KBs are considered to be entities in the universe of discourse and are represented by frames. All frames reside in some KB. The frames representing KBs are considered to reside in a distinguished KB called the *meta-kb*, which is accessible to OKBC applications.

## Standard Classes, Facets, and Slots

The OKBC Knowledge Model includes a collection of classes, facets, and slots with specified names and semantics. It is not required that any of these standard classes, facets, or slots be represented in any given KB, but if they are, they must satisfy the semantics specified here.

The purpose of these standard names is to allow for KRS- and KB-independent canonical names for frequently used classes, facets, and slots. The canonical names are needed because an application cannot in general embed literal references to frames in a KB and still be portable. This mechanism enables such literal references to be used without compromising portability.

## **Classes**

Whether the classes described in this section are actually present in a KB or not, OKBC guarantees that all of these class names are valid values for the :VALUE-TYPE facet described in Section 2.10.2.

:THING class :THING is the root of the class hierarchy for a KB, meaning that :THING is the superclass of every class in every KB.

. THING IS the 100t of the class metalicity for a NB, meaning that . THING IS the superclass of every class in every NE

```
1145
        :CLASS
                                                                                                                        class
1146
        :CLASS is the class of all classes. That is, every entity that is a class is an instance of :CLASS.
1147
1148
        :INDIVIDUAL
                                                                                                                        class
1149
        : INDIVIDUAL is the class of all entities that are not classes. That is, every entity that is not a class is an instance of
1150
        :INDIVIDUAL.
1151
1152
        :NUMBER
                                                                                                                        class
1153
        : NUMBER is the class of all numbers. OKBC makes no quarantees about the precision of numbers. If precision is an
1154
        issue for an application, then the application is responsible for maintaining and validating the format of numerical values
1155
        of slots and facets. : NUMBER is a subclass of : INDIVIDUAL.
1156
1157
        :INTEGER
                                                                                                                        class
1158
        :INTEGER is the class of all integers and is a subclass of :NUMBER. As with numbers in general, OKBC makes no
1159
        guarantees about the precision of integers.
1160
1161
        :STRING
                                                                                                                        class
1162
        :STRING is the class of all text strings. :STRING is a subclass of :INDIVIDUAL.
1163
1164
        :SYMBOL
                                                                                                                        class
1165
        :SYMBOL is the class of all symbols. :SYMBOL is a subclass of :SEXPR.
1166
1167
        :LIST
                                                                                                                        class
1168
        :LIST is the class of all lists. :LIST is a subclass of :INDIVIDUAL.
```

## **Facets**

1169

1170 1171

1172

1173 1174

1175

1176 1177

1178

1179

1180

1181 1182

1183

1184

1185 1186

1187

1144

The standard facet names in OKBC have been derived from the Knowledge Representation System Specification (KRSS) [6] and the Ontolingua Frame Ontology. KRSS is a common denominator for description logic systems such as LOOM[5], CLASSIC [1], and BACK [7]. The Ontolingua Frame Ontology defines a frame language as an extension to KIF. KIF plus the Ontolingua Frame Ontology is the representation language used in Stanford University's Ontolingua System [3]. Both KRSS and Ontolingua were developed as part of DARPA's Knowledge Sharing Effort.

:VALUE-TYPE facet

The :VALUE-TYPE facet specifies a type restriction on the values of a slot of a frame. Each value of the :VALUE-TYPE facet denotes a class. A value C for facet :VALUE-TYPE of slot S of frame F means that every value of slot S of frame F must be an instance of the class C. That is,

1188 (=> (template-slot-value ?S ?F ?V) (instance-of ?V ?C))))

The first axiom provides the semantics of the :VALUE-TYPE facet for own slots and the second provides the semantics for template slots. Note that if the :VALUE-TYPE facet has multiple values for a slot S of a frame F, then the values of slot S of frame F must be an instance of every class denoted by the values of :VALUE-TYPE.

A value for : VALUE-TYPE can be a KIF term of the following form:

A OKBC-class is any entity x for which (class x) is true or that is a standard OKBC class described in Section 2.10.1. A OKBC-value is any entity. The union expression allows the specification of a disjunction of classes (e.g., either a dog or a cat), and the set-of expression allows the specification of an explicitly enumerated set of possible values for the slot (e.g., either Clyde, Fred, or Robert).

:INVERSE facet

The <u>:INVERSE</u> facet of a slot of a frame specifies inverses for that slot for the values of the slot of the frame. Each value of this facet is a slot. A value S2 for facet :INVERSE of slot S1 of frame F means that if V is a value of S1 of F, then F is a value of S2 of V. That is,

:CARDINALITY facet

The :CARDINALITY facet specifies the exact number of values that may be asserted for a slot on a frame. The value of this facet must be a nonnegative integer. A value N for facet :CARDINALITY on slot S on frame F means that slot S on frame F has N values. That is,<sup>6</sup>

For example, one could represent the assertion that Fred has exactly four brothers by asserting 4 as the value of the :CARDINALITY own facet of the Brother own slot of frame Fred. Note that all the values for slot S of frame F need not be known in the KB. That is, a KB could use the :CARDINALITY facet to specify that Fred has 4 brothers without knowing who the brothers are and therefore without providing values for Fred's Brother slot.

<sup>6</sup> cardinality is a unary function whose argument is a finite set and whose value is the number of elements in the set. setofall is a set-valued term expression in KIF that takes a variable as a first argument and a sentence containing that variable as a second argument. The value of setofall is the set of all values of the variable for which the sentence is true. =< means ``less than or equal".

Also, note that a value for :CARDINALITY as a template facet of a template slot of a class only constrains the maximum number of values of that template slot of that class, since the corresponding own slot of each instance of the class may inherit values from multiple classes and have locally asserted values.

:MAXIMUM-CARDINALITY facet

The :MAXIMUM-CARDINALITY facet specifies the maximum number of values that may be asserted for a slot of a frame. Each value of this facet must be a nonnegative integer. A value N for facet MAXIMUM-CARDINALITY of slot S of frame F means that slot S of frame F can have at most N values. That is,

Note that if facet :MAXIMUM-CARDINALITY of a slot S of a frame F has multiple values N1,...,Nk, then S in F can have at most (min N1 ... Nk) values. Also, it is appropriate for a value for :MAXIMUM-CARDINALITY as a template facet of a template slot of a class to constrain the number of values of that template slot of that class as well as the number of values of the corresponding own slot of each instance of that class since an excess of values for a template slot of a class will cause an excess of values for the corresponding own slot of each instance of the class.

:MINIMUM-CARDINALITY facet

The :MINIMUM-CARDINALITY facet specifies the minimum number of values that may be asserted for a slot of a frame. Each value of this facet must be a nonnegative integer. A value N for facet MINIMUM-CARDINALITY of slot S of frame F means that slot S of frame F has at least N values. That is,<sup>7</sup>

```
(=> (:MINIMUM-CARDINALITY ?S ?F ?N)
  (>= (cardinality (setofall ?V (holds ?S ?F ?V))) ?N))
```

Note that if facet :MINIMUM-CARDINALITY of a slot S of a frame F has multiple values N1,...,Nk, then S of F has at least (max N1 ... Nk) values. Also, as is the case with the :CARDINALITY facet, all the values for slot S of frame F do not need be known in the KB.

Note that a value for :MINIMUM-CARDINALITY as a template facet of a template slot of a class does not constrain the number of values of that template slot of that class, since the corresponding own slot of each instance of the class may inherit values from multiple classes and have locally asserted values. Instead, the value for the template facet :MINIMUM-CARDINALITY constrains only the number of values of the corresponding own slot of each instance of that class, as specified by the axiom.

:SAME-VALUES

facet

The <u>SAME-VALUES</u> facet specifies that a slot of a frame has the same values as other slots of that frame or as the values specified by *slot chains* starting at that frame. Each value of this facet is either a slot or a slot chain. A value S2 for facet <u>SAME-VALUES</u> of slot S1 of frame F, where S2 is a slot, means that the set of values of slot S1 of F is equal to the set of values of slot S2 of F. That is,

<sup>&</sup>lt;sup>7</sup> KIF syntax note: >= means ``greater than or equal".

A *slot chain* is a list of slots that specifies a nesting of slots. That is, the values of the slot chain S1, ..., Sn of frame F are the values of the Sn slot of the values of the Sn-1 slot of ... of the values of the S1 slot in F. For example, the values of the slot chain (parent brother) of Fred are the brothers of the parents of Fred. Formally, we define the values of a slot chain recursively as follows: Vn is a value of slot chain S1,...,Sn of frame F if there is a value V1 of slot S1 of F such that Vn is a value of slot chain S2,...,Sn of frame V1. That is,<sup>8</sup>

A value (S1 ... Sn) for facet : SAME-VALUES of slot S of frame F means that the set of values of slot S of F is equal to the set of values of slot chain (S1 ... Sn) of F. That is,

For example, one could assert that a person's uncles are the brothers of their parents by putting the value (parent brother) on the template facet: SAME-VALUES of the Uncle slot of class Person.

:NOT-SAME-VALUES facet

The :NOT-SAME-VALUES facet specifies that a slot of a frame does not have the same values as other slots of that frame or as the values specified by slot chains starting at that frame. Each value of this facet is either a slot or a slot chain. A value S2 for facet :NOT-SAME-VALUES of slot S1 of frame F, where S2 is a slot, means that the set of values of slot S1 of F is not equal to the set of values of slot S2 of F. That is,

A value (S1 ... Sn) for facet : NOT-SAME-VALUES of slot S of frame F means that the set of values of slot S of F is not equal to the set of values of slot chain (S1 ... Sn) of F. That is,

:SUBSET-OF-VALUES facet

The :SUBSET-OF-VALUES facet specifies that the values of a slot of a frame are a subset of the values of other slots of that frame or of the values of slot chains starting at that frame. Each value of this facet is either a slot or a slot chain.

<sup>&</sup>lt;sup>8</sup> Note on KIF syntax: listof is a function whose value is a list of its arguments. Names whose first character is "@" are sequence variables that bind to a sequence of 0 or more entities. For example, the expression (F @X) binds to (F 14 23) and in general to any list whose first element is F.

A value S2 for facet <u>SUBSET-OF-VALUES</u> of slot S1 of frame F, where S2 is a slot, means that the set of values of slot S1 of F is a subset of the set of values of slot S2 of F. That is,

A value (S1 ... Sn) for facet : SUBSET-OF-VALUES of slot S of frame F means that the set of values of slot S of F is a subset of the set of values of the slot chain (S1 ... Sn) of F. That is,

:NUMERIC-MINIMUM

The : NUMERIC-MINIMUM facet specifies a lower bound on the values of a slot whose values are numbers. Each value of the : NUMERIC-MINIMUM facet is a number. This facet is defined as follows:

:NUMERIC-MAXIMUM

The :NUMERIC-MAXIMUM facet specifies an upper bound on the values of a slot whose values are numbers. Each value of this facet is a number. This facet is defined as follows:

: SOME-VALUES face

The :SOME-VALUES facet specifies a subset of the values of a slot of a frame. This facet of a slot of a frame can have any value that can also be a value of the slot of the frame. A value V for own facet :SOME-VALUES of own slot S of frame F means that V is also a value of own slot S of F. That is,

```
(=> (:SOME-VALUES ?S ?F ?V) (holds ?S ?F ?V))
```

:COLLECTION-TYPE facet

The :COLLECTION-TYPE facet specifies whether multiple values of a slot are to be treated as a set, list, or bag. No axiomatization is provided for treating multiple values as lists or bags because of the lack of a suitable formal interpretation for the ordering of values in lists of values that result from multiple inheritance and the multiple occurrence of values in bags that result from multiple inheritance.

The protocol itself makes no commitment as to how values expressed in collection types other than set are combined during inheritance. Thus, OKBC guarantees that multiple slot and facet values stored at a frame as a bag or a list are

facet

facet

FIPA 98 version 1.0 Part 12 ©FIPA (1998)

1366 retrievable as an equivalent bag or list at that frame. However, when the values are inherited to a subclass or instance, 1367 no guarantees are provided regarding the ordering of values for lists or the repeating of multiple occurrences of values 1368 for bags.

1369 1370

1371

1372

:DOCUMENTATION-IN-FRAME

facet

: DOCUMENTATION-IN-FRAME is a facet whose values at a slot for a frame are text strings providing documentation for that slot on that frame. The only requirement on the :DOCUMENTATION facet is that its values be strings.

## **Slots**

1373 1374

1376

1377

1378

1375 :DOCUMENTATION slot

: DOCUMENTATION is a slot whose values at a frame are text strings providing documentation for that frame. Note that the documentation describing a class would be values of the own slot : DOCUMENTATION on the class. The only requirement on the : DOCUMENTATION slot is that its values be strings. That is,

```
1379
1380
```

1381 1382

```
(=> (:DOCUMENTATION ?F ?S) (:STRING ?S))
```

### Slots on Slot Frames

The slots described in this section can be associated with frames that represent slots. In general, these slots describe properties of a slot which hold at any frame that can have a value for the slot.

1384 1385

1386

1387

1388

1389

1383

:DOMAIN

slot

: DOMAIN specifies the domain of the binary relation represented by a slot frame. Each value of the slot : DOMAIN denotes a class. A slot frame S having a value C for own slot : DOMAIN means that every frame that has a value for own slot S must be an instance of C, and every frame that has a value for template slot S must be C or a subclass of C. That is,

```
1390
1391
```

1392 1393 1394

1395 1396

1399

1397

:SLOT-VALUE-TYPE

(=> (:DOMAIN ?S ?C) (and (:SLOT ?S) (class ?C) (=> (holds ?S ?F ?V) (instance-of ?F ?C)) (=> (template-slot-value ?S ?F ?V) (or (= ?F ?C) (subclass-of ?F ?C))))

If a slot frame S has a value C for own slot: DOMAIN and I is an instance of C, then I is said to be in the domain of S.

1398 A value for slot : DOMAIN can be a KIF expression of the following form:

```
1400
```

<domain-expr> ::= (union <OKBC-class>\*) | OKBC-class

1401 A OKBC-class is any entity X for which (class X) is true or that is a standard OKBC class described in 1402 Section 2.10.1.

1403 1404

Note that if slot : DOMAIN of a slot frame S has multiple values C1,...,Cn, then the domain of slot S is constrained to be the intersection of classes C1,...,Cn. Every slot is considered to have :THING as a value of its :DOMAIN slot. That is,

1405 1406

(=> (:SLOT ?S) (:DOMAIN ?S :THING))

1407

slot

1408 1409

:SLOT-VALUE-TYPE specifies the classes of which values of a slot must be an instance (i.e., the range of the binary

relation represented by a slot). Each value of the slot :SLOT-VALUE-TYPE denotes a class. A slot frame S having a value V for own slot :SLOT-VALUE-TYPE means that the own facet :VALUE-TYPE has value V for slot S of any frame that is in the domain of S. That is,

As is the case for the :VALUE-TYPE facet, the value for the :SLOT-VALUE-TYPE slot can be a KIF expression of the following form:

A OKBC-class is any entity X for which (class X) is true or that is a standard OKBC class described in Section 2.10.1. A OKBC-value is any entity. The union expression allows the specification of a disjunction of classes (e.g., either a dog or a cat), and the set-of expression allows the specification of an explicitly enumerated set of values (e.g., either Clyde, Fred, or Robert).

SLOT-INVERSE slot

:SLOT-INVERSE specifies inverse relations for a slot. Each value of :SLOT-INVERSE is a slot. A slot frame S having a value V for own slot :SLOT-INVERSE means that own facet :INVERSE has value V for slot S of any frame that is in the domain of S. That is,

:SLOT-CARDINALITY slot

:SLOT-CARDINALITY specifies the exact number of values that may be asserted for a slot for entities in the slot's domain. The value of slot :SLOT-CARDINALITY is a nonnegative integer. A slot frame S having a value V for own slot :SLOT-CARDINALITY means that own facet :CARDINALITY has value V for slot S of any frame that is in the domain of S. That is,

:SLOT-MAXIMUM-CARDINALITY

 slo

:SLOT-MAXIMUM-CARDINALITY specifies the maximum number of values that may be asserted for a slot for entities in the slot's domain. The value of slot:SLOT-MAXIMUM-CARDINALITY is a nonnegative integer. A slot frame S having a value V for own slot:SLOT-MAXIMUM-CARDINALITY means that own facet:MAXIMUM-CARDINALITY has value V for slot S of any frame that is in the domain of S. That is,

:SLOT-MINIMUM-CARDINALITY

slot

:SLOT-MINIMUM-CARDINALITY specifies the minimum number of values for a slot for entities in the slot's domain. The value of slot:SLOT-MINIMUM-CARDINALITY is a nonnegative integer. A slot frame S having a value V for own slot:SLOT-MINIMUM-CARDINALITY means that own facet:MINIMUM-CARDINALITY has value V for slot S of any frame that is in the domain of S. That is,

```
(=> (:SLOT-MINIMUM-CARDINALITY ?S ?V)
    (and (:SLOT ?S)
          (=> (forall ?D (=> (:DOMAIN ?S ?D) (instance-of ?F ?D)))
                (:MINIMUM-CARDINALITY ?S ?F ?V))))
```

:SLOT-SAME-VALUES

slot

:SLOT-SAME-VALUES specifies that a slot has the same values as either other slots or as slot chains for entities in the slot's domain. Each value of slot:SLOT-SAME-VALUES is either a slot or a slot chain. A slot frame S having a value V for own slot:SLOT-SAME-VALUES means that own facet:SAME-VALUES has value V for slot S of any frame that is in the domain of S. That is,

:SLOT-NOT-SAME-VALUES

slot

:SLOT-NOT-SAME-VALUES specifies that a slot does not have the same values as either other slots or as slot chains for entities in the slot's domain. Each value of slot :SLOT-NOT-SAME-VALUES is either a slot or a slot chain. A slot frame S having a value V for own slot :SLOT-NOT-SAME-VALUES means that own facet :NOT-SAME-VALUES has value V for slot S of any frame that is in the domain of S. That is,

:SLOT-SUBSET-OF-VALUES

slot

:SLOT-SUBSET-OF-VALUES specifies that the values of a slot are a subset of either other slots or of slot chains for entities in the slot's domain. Each value of slot :SLOT-SUBSET-OF-VALUES is either a slot or a slot chain. A slot frame S having a value V for own slot :SLOT-SUBSET-OF-VALUES means that own facet :SUBSET-OF-VALUES has value V for slot S of any frame that is in the domain of S. That is,

:SLOT-NUMERIC-MINIMUM

slo

:SLOT-NUMERIC-MINIMUM specifies a lower bound on the values of a slot for entities in the slot's domain. Each value of slot :SLOT-NUMERIC-MINIMUM is a number. A slot frame S having a value V for own slot :SLOT-NUMERIC-MINIMUM means that own facet :NUMERIC-MINIMUM has value V for slot S of any frame that is in the domain of S. That is,

```
1513
                          (:NUMERIC-MINIMUM ?S ?F ?V)))
1514
1515
       :SLOT-NUMERIC-MAXIMUM
                                                                                                            slot
1516
       :SLOT-NUMERIC-MAXIMUM specifies an upper bound on the values of a slot for entities in the slot's domain. Each
1517
       value of slot : SLOT-NUMERIC-MAXIMUM is a number. A slot frame S having a value V for own slot : SLOT-NUMERIC-
1518
       MAXIMUM means that own facet: NUMERIC-MAXIMUM has value V for slot S of any frame that is in the domain of S.
1519
       That is,
1520
1521
           (=> (:SLOT-NUMERIC-MAXIMUM ?S ?V)
1522
                (and (:SLOT ?S)
1523
                      (=> (forall ?D (=> (:DOMAIN ?S ?D) (instance-of ?F ?D)))
1524
                          (:NUMERIC-MAXIMUM ?S ?F ?V)))
1525
       :SLOT-SOME-VALUES
1526
                                                                                                            slot
1527
       :SLOT-SOME-VALUES specifies a subset of the values of a slot for entities in the slot's domain. Each value of slot
1528
       : SLOT-SOME-VALUES of a slot frame must be in the domain of the slot represented by the slot frame. A slot frame S
1529
       having a value V for own slot :SLOT-SOME-VALUES means that own facet :SOME-VALUES has value V for slot S of
1530
       any frame that is in the domain of S. That is,
1531
1532
           (=> (:SLOT-SOME-VALUES ?S ?V)
1533
                (and (:SLOT ?S)
1534
                      (=> (forall ?D (=> (:DOMAIN ?S ?D) (instance-of ?F ?D)))
1535
                          (:SOME-VALUES ?S ?F ?V)))
1536
1537
                                                                                                            slot
       :SLOT-COLLECTION-TYPE
1538
       :SLOT-COLLECTION-TYPE specifies whether multiple values of a slot are to be treated as a set, list, or bag. Slot
1539
       :SLOT-COLLECTION-TYPE has one value, which is either set, list or baq. A slot frame S having a value V for own
1540
       slot:SLOT-COLLECTION-TYPE means that own facet:COLLECTION-TYPE has value V for slot S of any frame that is
1541
       in the domain of S. That is.
1542
1543
           (=> (:SLOT-COLLECTION-TYPE ?S ?V)
1544
                (and (:SLOT ?S)
                      (=> (forall ?D (=> (:DOMAIN ?S ?D) (instance-of ?F ?D)))
1545
1546
                          (:COLLECTION-TYPE ?S ?F ?V)))
       Bibliography
1547
       1 Alexender Borgida, Ronald J. Brachman, Deborah L. McGuinness, and Lori Alperine Resnick.
1548
       CLASSIC: A Structural Data Model for Objects.
1549
1550
       In Proceedings of the 1989 ACM SIGMOD International Conference on Management of Data, pages 58-67,
1551
       Portland, OR, 1989.
       2 Michael R. Genesereth and Richard E. Fikes.
1552
       Knowledge Interchange Format, Version 3.0 Reference Manual.
1553
1554
       Technical Report Logic-92-1, Computer Science Department, Stanford University, 1992.
```

1555 **3** Thomas R. Gruber.

1556 1557

1559

A translation approach to portable ontology specifications.

In R. Mizoguchi, editor, Proceedings of the Second Japanese Knowledge Acquisition for Knowledge-Based

1558 Systems Workshop, Kobe, 1992.

To appear in *Knowledge Acquisition*, June 1993.

1560 **4** P.D. Karp.

1562

- 1561 The Design Space of Frame Knowledge Representation Systems.
  - Technical Report 520, SRI International Artificial Intelligence Center, 1992.
- 1563 5 R. MacGregor.
- 1564 The Evolving Technology of Classification-based Knowledge Representation Systems.
- 1565 In J. Sowa, editor, *Principles of semantic networks*, pages 385-400. Morgan Kaufmann Publishers, 1991.
- 1566 6 Peter F. Patel-Schneider and Bill Swartout.
- 1567 Description-Logic Knowledge Representation System Specification, from the KRSS Group of the DARPA
- 1568 Knowledge Sharing Effort.
- 1569 Technical report, November 1993.
- 1570 7 Christof Peltason, Albrecht Schmiedel, Carsten Kindermann, and Joachim Quantz.
- 1571 The BACK System Revisited.
- 1572 | Technical Report KIT Report 75, Technische Universität Berlin, September 1989.

# About this document ...

- Open Knowledge Base Connectivity 2.0.49
- 1575 -- Proposed --
- 1576 This document was generated using the <u>LaTeX2HTML</u> translator Version 98.1p1 release (March 2nd, 1998)
- 1577 Copyright © 1993, 1994, 1995, 1996, 1997, Nikos Drakos, Computer Based Learning Unit, University of Leeds.
- 1578 The command line arguments were:
- 1579 | | latex2html -address For questions regarding OKBC -split 2 km.tex.
- 1580 The translation was initiated by Vinay K. Chaudhri on 1998-11-24
- 1581 For questions regarding OKBC

1582

1573

1574

<sup>&</sup>lt;sup>9</sup> The Open Knowledge Base Connectivity protocol is a result of the joint work between the Artificial Intelligence Center of SRI International and the Knowledge Systems Laboratory of Stanford University. At Stanford University, this work was supported by the Department of Navy contracts titled *Technology for Developing Network-based Information Brokers* (Contract Number N66001-96-C-8622-P00004) and *Large-Scale Repositories of Highly Expressive Reusable Knowledge* (Contract Number N66001-97-C-8554). At SRI International, it was supported by a Rome Laboratory contract titled *Reusable Tools for Knowledge Base and Ontology Development* (Contract Number F30602-96-C-0332), a DARPA contract entitled *Ontology Construction Toolkit*, and NIH Grant R29-LM-05413-01A1.

### 6.5.1 Symbols in the FIPA-meta-ontology

The following is the normative list of predicates and constants that compose the Fipa-meta-ontology and that must be used by a FIPA agent when talking about and manipulating ontologies. It is here reported as a quick reference for the programmer of this specification.

Note: If readers find this list incomplete they are welcome to send additional symbols for FIPA consideration.

### 6.5.1.1 List of predicates

1582

1583

1584

1585

1586

1587

Standard predicates	Informal description
( <classname> ?class)</classname>	Is true if and only if ?class is an instance of the class <classname></classname>
<pre>(<facetname> ?class ?slot ?value)</facetname></pre>	Is true if and only if value is the value of the facet <facetname> of the slot slot of the class class</facetname>
( <slotname> ?class ?value)</slotname>	Is true if and only if value is the value of the slot <slotname> of the class class</slotname>
(CLASS ?X)	Is true if and only if its argument X is a class
(FACET ?X)	Is true if and only if its argument X is a facet
(FACET-OF ?facet ?slot ?frame)	Is true if and only if the argument facet is a facet of the slot slot of the frame frame
(FRAME-SENTENCE ?frame ?predicate)	Is true if and only if the predicate ?predicate is asserted within the frame ?frame
(INDIVIDUAL ?X)	Is true if and only if its argument X is an individual
(INSTANCE-OF ?I ?C)	Predicate expressing the instance relation between an instance I and a class C it belongs to.
(PRIMITIVE ?x)	Is true if and only if its argument X is a primitive class.
(SLOT ?X)	Is true if and only if its argument X is a slot
(SLOT-OF ?slot ?frame)	Is true if and only if the argument slot is a slot of the frame frame
(SUBCLASS-OF ?Csub ?Csuper)	Is true if and only if all instances of the class Csub are also instances of Csuper
(SUPERCLASS-OF ?Csuper ?Csub)	Is true if and only if all instances of the class Csub are also instances of Csuper. It is the inverse of the relation SUBCLASS-OF
(TEMPLATE-FACET-OF ?facet ?slot ?frame)	Is true if and only if the argument facet is a template facet of the slot slot of the frame frame
(TEMPLATE-FACET-VALUE ?facet ?slot ?frame ?value)	Is true if and only if the argument value is the value of the facet facet of the slot slot of the frame frame
(TEMPLATE-SLOT-OF ?slot	Is true if and only if the argument slot is a template slot of the frame

?frame)	frame
(TEMPLATE-SLOT-VALUE ?slot ?frame ?value)	Is true if and only if the argument value is the value of the slot slot of the frame frame
(TYPE-OF ?C ?I)	Predicate expressing the instance relation between an instance I and a class C it belongs to. It is the inverse of the relation INSTANCE-OF

### 1588 6.5.1.2 List of standard classes

- :THING
- :CLASS
- :INDIVIDUAL
- :NUMBER
- :INTEGER
- :STRING
- :SYMBOL
- :LIST

#### 1589 6.5.1.3 List of standard facets

- :VALUE-TYPE
- :INVERSE
- :CARDINALITY
- :MAXIMUM-CARDINALITY
- :MINIMUM-CARDINALITY
- :SAME-VALUES
- :NOT-SAME-VALUES
- :SUBSET-OF-VALUES
- :NUMERIC-MAXIMUM
- :NUMERIC-MINIMUM
- :SOME-VALUES
- :COLLECTION-TYPE
- :DOCUMENTATION-IN-FRAME

#### 1590 **6.5.1.4** List of standard slots

: DOCUMENTATION

#### 6.5.1.5 List of standard slots on slot frames

:DOMAIN

1591

:SLOT-VALUE-TYPE

:SLOT-INVERSE

:SLOT-CARDINALITY

:SLOT-MAXIMUM-CARDINALITY

:SLOT-MINIMUM-CARDINALITY

:SLOT-SAME-VALUES

:SLOT-NOT-SAME-VALUES

:SLOT-SUBSET-OF-VALUES

:SLOT-NUMERIC-MINIMUM

:SLOT-NUMERIC-MAXIMUM

:SLOT-SOME-VALUES

:SLOT-COLLECTION-TYPE

15921593

1594

1595

1596

1606

1607

1608

### 6.6 Responsibilities, Actions and Predicates Supported by the Ontology Agent

This section describes responsibilities, actions and predicates supported by the ontology agent. They compose the fipaontol-service-ontology, whose symbols are listed in section 6.8.

An action can be REQUESTED or CANCELED using FIPA ACL.

```
1597
      Example:
1598
             (request
1599
                   :sender client-agent
1600
                   :receiver ontology-agent
1601
                   :content (action ontology-agent
1602
                              (assert (subclass-of whale mammal)) )
1603
                    :language sl2
1604
                   :ontology (fipa-ontol-service-ontology animal-ontology)
1605
                    ...)
```

In the above example, agent client-agent requests ontology-agent the action of assertion (see below) that whale is an instance of mammal in an ontology called animal-ontology with language sl2 and ontology fipa-ontol-service-ontology.

1609 Predicates can be INFORMED, CONFIRMED, DISCONFIRMED or QUERY-IF/REF'ED.

```
1610 Example:
```

1619

1620

1621

1622 1623

1624 1625

1626

1627

1628

1629

1635

1637

1638

1644

1645

1646

1647 1648

```
1611
              (inform
1612
                     :sender ontology-agent
1613
                     :receiver client-agent
1614
                     :content (subclass-of whale mammal)
1615
                     :language sl2
1616
                     :ontology (fipa-ontol-service-ontology animal-ontology)
1617
                     . . . )
1618
       In the above example ontology-agent informs client-agent that (it believes it is true that) whale is a subclass of
```

mammal.

For more details about actions and predicates, see FIPA 97 Part 2: Agent Communication Language [2].

### 6.6.1 Responsibilities of the Ontology Agent

The ontology agent maintains ontology by defining, modifying or removing terms and definitions contained in the ontology. It responds to queries about the terms in an ontology or relationship between ontologies. Ontology agent can provide the translation service of expressions between different ontologies or different content languages by itself, possibly as a wrapper to an ontology server. The actions and predicates described in this section are used in conjunction with FIPA ACL to perform these functions.

#### 6.6.2 Assertion

The action ASSERT must be used to request to assert a predicate in an ontology. The syntax of ASSERT action is as follows:

```
1630 (ASSERT (predicate))
```

The ontology in which the predicate must be asserted is identified by its ontology-name in the ontology parameter of the ACL message. The effect of asserting a predicate is to add, create or define the said predicate in the ontology definition. The OA is responsible to respect the consistency of the ontology and it can refuse (using REFUSE communicative act) to do the action if the result would produce an inconsistent ontology.

All predicates in the Fipa-meta-ontology can be passed as parameter of this action.

#### 1636 **6.6.3 Retraction**

The action RETRACT must be used to request the OA to retract a predicate in an ontology. The syntax of RETRACT action is as follows:

```
1639 (RETRACT (predicate))
```

The ontology in which the predicate must be asserted is identified by its ontology-name in the ontology parameter of the ACL message. The effect of retracting a predicate is to remove, delete or detach the said predicate in the ontology definition. The OA is responsible to respect consistency of the ontology and it can refuse (using REFUSE communicative act) to do the action if the result would produce an inconsistent ontology.

All predicates in the Fipa-meta-ontology can be passed as parameter of this action.

### 6.6.4 Query

This section describes the actions and predicates for querying and identifying the ontologies. Typical queries include questions about relationship between terms or between ontologies, and identifying a shared sub-ontology for communication.

1649 QUERY-IF standard ACL communicative act is used to query a proposition, which is either true or false. QUERY-REF is used to ask for identifying referencing expression, which denotes an object.

Note: The reader might ask why the query is not an action, as the previous ones, but a communicative act. It must then be noticed that the previous actions correspond to an administrative request to actually modify an ontology. In this case, the intention of the sender agent is instead to query the knowledge base of the Ontology Agent.

All predicates in the Fipa-meta-ontology can be used in the content of these communicative acts.

The :ontology parameter of the ACL message should include both fipa-ontol-service-ontology and the identifier of the ontology being queried.

**Example**: the following is a query from client-agent to ontology-agent asking for the reference of instances of a class citrus:

The ontology-agent can then reply with the following INFORM message answering that the queried instances of the class citrus are orange, lemon and grapefruit:

#### 6.6.5 Modify

This section describes the action for modifying ontologies. Basically, this kind of action is a combination of querying, removing and adding predicates about the symbols in the ontology. However, different from doing these actions one by one, the execution of the sequence of actions must be atomic, that is other actions cannot intervene in the modify action during the execution of it in order to assure the consistency of the transaction. If at least one of the atomic actions in the modify action fails, the ontology agent must recover the situation just before the modify action commences. Actions must be executed in sequence. The sequence of actions is independent from other actions that are running at the same time on the same ontology agent. Other agents cannot see the interim status of the modify action.

To enable such an action, the following action operator

```
1688 (ATOMIC-SEQUENCE action*)
```

is introduced. The semantics of ATOMIC-SEQUENCE is a sequence of actions with guaranteed atomicity, consistency, independence and durability (ACID property). Some locking mechanism is assumed but the kind of lock is implementation dependent.

#### **Example:**

```
1693 (action OA
1694 (atomic-sequence
1695 (action OA (assert animal (class mammal)))
1696 (action OA (retract animal (subclass-of whale fish)))
1697 (action OA (retract animal (class fish)))
1698 (action OA (assert animal (subclass-of whale mammal))))))
```

### 6.6.6 Translation of the Terms and Sentences between Ontologies

1699 1700

1701

1702

1703

1705

1706

1707

1736

1737 1738

1739

1740

TRANSLATE is an action of translating the terms and sentences between translatable ontologies. Before issuing the translate action, the agent must check whether the ontologies are translatable or not, using the predicate described in the next section. The following is the syntax of TRANSLATE action:

```
1704 (TRANSLATE expression TranslationDescr)
```

where the syntax of TranslationDescr is that defined in section 6.4

This action has always a result and should be used in a FIPA-request interaction protocol in order to receive the result of the translation of an expression.

```
1708
       Example: For example, if agent client-agent wants to translate a US-English sentence to Italian, it will use the
1709
       following ACL:
1710
             (request
1711
                    :sender client-agent
1712
                    :receiver ontology-agent
                    :content (action ontology-agent
1713
1714
                       (translate (temperature today (F 50)
1715
                                   (:from us-english-ontology :to italian-ontology)))
1716
                    :ontology fipa-ontol-service-ontology
                    :protocol FIPA-request
1717
1718
                    :language sl2
1719
                    :reply-with translation-query-1123234
1720
                    ...)
1721
1722
       Ontology-agent will reply with an INFORM:
1723
             (inform
1724
                    :sender ontology-agent
1725
                    :receiver client-agent
1726
                    :content (= (iota ?i
1727
                                        (result (action ontology-agent
1728
                                         (translate (temperature today (F 50)))
1729
                                           (:from us-english-ontology
1730
                                           :to italian-ontology)))
1731
                                  ?i))
1732
                                 (temperatura oggi (C 10)) )
1733
                    :ontology fipa-ontology-service
1734
                    :language sl2
1735
                    :in-reply-to translation-query-1123234
```

The following predicate can be used to determine the relationship between source-ontology and destination-ontology:

```
(ontol-relationship ?source-ontology ?destination-ontology ?level)
```

where ontol-relationship is the predicate described in section 6.3.

. . . )

Example: An agent wishing to know if there exists a translation between two ontologies may use the following 1741 1742 communicative act: 1743 (query-ref 1744 :sender Agent1 1745 :receiver OA 1746 :language SL 1747 :ontology Fipa-ontol-service-ontology 1748 :content (iota ?level (ontol-relationship 01 02 ?level)) ) 1749 An Ontology Agent that is not able to provide any translation between the two ontologies may answer 1750 (inform 1751 :sender ΟA 1752 :receiver Agent1 1753 :language SL 1754 :ontology Fipa-ontol-service-ontology

#### 6.6.7 **Error handling**

:content nil )

(READ-ONLY <frame-name>)

1757 Not-understood reasons

> The not-understood reasons are not specific to the OA specs. The reader should directly refer to FIPA97 Specifications Part 2.

1760 Failure reasons

1755

1756

1758

1759

1761

1765

1766

1767

1768

1783

The following failure reasons can be used by the OA in accordance to the FIPA97 Part 1 specification

```
1762
             UNAUTHORISED
1763
             UNWILLING-TO-PERFORM
```

1764 Refuse reasons

> The following refuse reasons can be used by the OA to refuse to modify a frame when it is read-only or when it creates an inconsistency in the ontology.

```
(INCONSISTENT <frame-name>)
1769
       Example:
1770
       Agent client-agent requests ontology-agent to assert a predicate but it is refused.
1771
             (request
1772
                    :sender client-agent
1773
                    :receiver ontology-agent
1774
                    :content (action ontology-agent
                     (assert animal-ontology (instance-of whale fish)) ))
1775
1776
1777
             (refuse
1778
                    :sender ontology-agent
1779
                    :receiver client-agent
1780
                    :content ((action ontology-agent
1781
                     (assert animal-ontology (instance-of whale fish)) )
1782
                     UNWILLING-TO-PERFORM ))
```

### 1784 Example 2:

Agent client-agent queries ontology-agent the result of asserting a predicate. It is rejected by ontology-agent because of an error.

### 6.7 Interaction Protocol to agree on a shared ontology

Agents must agree on an ontology in order to communicate.

Consider an agent A that commits to ontology O1 and requests a service provided by agent B. The simplest approach is for agent A to request the service from agent B, specifying ontology O1. If agent B understands ontology O1, it will perform the service, otherwise it will answer not-understood. In the latter case the communication cannot be achieved because the two partners do not share a common understanding of the symbols used in the domain of discourse.

The most simple alternative to this situation, and probably also the most used, is that an agent, who is searching for a specific service, queries the DF for agents which provide that specific service and that, in addition, support a specific ontology. Provided that such an agent exists, the ontology sharing is guaranteed.

A second approach allows agent A to communicate with agent B when the agents share two ontologies with different names but that are identical or equivalent (see section 6.3). The knowledge about the existing relationships between two ontologies can be accessed in general from the OA by querying with the ontol-relationship predicate. Provided that such an identical or equivalent relationship exists, the communication is again guaranteed because of the sharing of both the vocabulary and the logical axiomatization. As a sub-case of the previous one, if O1 is a sub-ontology of one of the ontologies known by B, the agent A can still communicate with B, even if the vice-versa is not guaranteed.

Finally, an other approach is when a translation relationship exists between O1 and one of the ontologies to which B commits. In this case, A can query the DF for an agent who provides such a translation service and it can still communicate with B by using the translation as a proxy service.

#### 6.8 FIPA-Ontol-service-Ontology

- This is the ontology that should be used by agents to request the services of an Ontology Agent. It extends the FIPA-meta-ontology described in section 6.5 by including all the symbols in it plus the following.
- 1826 All the following keywords are case-insensitive.

## 1827 **6.8.1 List of predicates**

Standard predicates	<b>Informal description</b> (see section 6.3 for a detailed description)
(ontol-relationship ?o1 ?o2 ?level)	Is true if and only if there is a relationship of type level between the ontology o1 and the ontology o2. See section 6.3 for a detailed description of this predicate

## 6.8.2 List of actions

1828

1829

Standard actions	<b>Informal description</b> (see section 6.6 for a detailed description)
(assert predicate)	Asserts the predicate in the ontology specified by :ontology parameter
(retract predicate)	Retracts the predicate in the ontology specified by contology parameter
(atomic-sequence <action>*)</action>	Introduces a transaction-type sequence of actions which is treated as if to be a single action. It is used to modify an existing ontology by combining the actions of retraction and assertion, for example. The mechanism to maintain the consistency inside the sequence and to protect values from outside the sequence is dependent on the implementation.
<pre>(translate <expression>   <translation-description>)</translation-description></expression></pre>	Translates the expression as specified by the translation-description. Should be used with FIPA-Request protocol.

## 6.8.3 List of objects and constant values

Fipa-meta-ontology	The :ontology parameter of the ACL message may assume this constant value to indicate the fipa-meta-ontology
Fipa-ontol-service-ontology	The :ontology parameter of the ACL message may assume this constant value to indicate the fipa-ontol-service-ontology
Fipa-oa	Every OA must register with the DF this constant value for its :agent-type and its :service-type.
Extension	The parameter ?level in the onto-relationship predicate may assume this value when one ontology extends the other
Identical	The parameter ?level in the onto-relationship predicate may assume this value when two ontologies are identical
Equivalent	The parameter ?level in the onto-relationship predicate may assume this value when two ontologies are equivalent
Strongly-translatable	The parameter ?level in the onto-relationship predicate may assume this value when one ontology is strongly-translatable into another
Weakly-translatable	The parameter ?level in the onto-relationship predicate may assume this value when one ontology is weakly-translatable

	into another
Approx-translatable	The parameter ?level in the onto-relationship predicate may assume this value when one ontology is approximately translatable into another
:supported-ontologies	This object must be registered with the DF as one of the :fixed-properties of an ontology agent.
:ontology-name	This slot contains the name of the ontology
:version	This slot contains the version of the ontology
:source-languages	This slot contains the source languages in which the ontology is stored on the server
:domains	This slot contains the list of domains for which the ontology can be used
:ontology-translation-types	This object must be registered with the DF as one of the :fixed-properties to indicate the types of ontology translations available
:language-translation-types	This object must be registered with the DF as one of the :fixed-properties to indicate the types of language translations available
:from	This slot contains the source ontology of language for a translation
:to	This slot contains the destination ontology of language for a translation
:level	This slot contains the supported level of translation between ontologies or languages

### 7 References

- 1831 [1] FIPA 97 specification, part 1, Agent Management
- 1832 [2] FIPA 97 specification, part 2, Agent Communication Language
- 1833 [3] Vinay K. Chaudhri, Adam Farquhar, Richard Fikes, Peter D. Karp, James P. Rice, *Open Knowledge Base Connectivity 2.0.4*, April 9, 1998.
- 1835 [4] InfoSlueth: Agent-Based Sematic Intergration of Information in Open and Dynamic Environments. R.J.Bayardo Jr.,
- 1836 W.Boher, R.Brice, A.Ciehocki, J.Fowler, A.Helal, V. Kashyap, T.Ksiezyk, G.Martin, M. Nodine, M. Rashid,
- 1837 M.Ruisnkiewicz, R. Shea, C. Unnikrishnan, A.Unruh, and D. Woelk. http://www.mcc.com/projects/infosleuth
- 1838 [5] W3C, Resource Description Framework, http://www.w3.org/TR/WD-rdf-syntax/
- 1839 [6] M.R. Genesereth and R.E. Fikes, Knowledge Interchange Format, Version 3.0 Reference Manual. Technical Report
- Logic-92-1, Computer Science Department, Stanford University, 1992.

1830

1841 Annex A
1842 (informative)
1843 Ontologies and Conceptualizations<sup>10</sup>

Despite its crucial importance for guaranteeing the exchange of *content* information among agents, the very notion of ontology is not completely clear yet from a theoretical point of view (although the various definitions proposed in the literature are slowly converging), and a suitable "reference model" for ontologies needs to be established in order to exploit them in the FIPA architecture.

The purpose of this section is to present an overview of such a reference model, aimed to clarify the following points:

The distinction between an ontology and its underlying conceptualization

The importance of axiomatic ontologies with respect to mere vocabularies

A characterization of the ontology sharing problem

The distinctions among the basic kinds of ontology

### I. Ontologies vs. conceptualizations

In the philosophical sense, we may refer to an ontology as a particular system of categories accounting for a certain vision of the world. As such, this system does not depend on a particular language: Aristotle's ontology is always the same, independently of the language used to describe it. On the other hand, in its most prevalent use in AI, an ontology refers to an *engineering artifact*, constituted by a specific vocabulary used to describe a certain reality, plus a set of explicit assumptions regarding the intended meaning of the vocabulary words. This set of assumptions has usually the form of a first-order logical theory, where vocabulary words appear as unary or binary predicate names, respectively called concepts and relations. In the simplest case, an ontology describes a hierarchy of concepts related by subsumption relationships; in more sophisticated cases, suitable axioms are added in order to express other relationships between concepts and to constrain their intended interpretation.

The two readings of "ontology" described above are indeed related to each other, but in order to solve the terminological impasse we need to choose one of them, inventing a new name for the other: we shall adopt the Al reading, using the word *conceptualization* to refer to the philosophical reading. So two ontologies can be different in the vocabulary used (using English or Italian words, for instance) while sharing the same conceptualization.

With this terminological clarification, an ontology can be defined as a *specification of a conceptualization*<sup>11</sup>. The latter concerns the way an agent structures its perceptions about the world, while the former gives a meaning to the vocabulary used by the agent to communicate such perceptions. Two agents may share the same conceptualization while using different vocabularies. For instance, the (usual) conceptualization underlying the English term "apple" is the same as for the Italian term "mela", and refers to the intrinsic nature and structure of all *possible* apples. The two terms

<sup>&</sup>lt;sup>10</sup> This annex is mainly an adaptation of [Guarino 1998].

<sup>&</sup>lt;sup>2</sup>While this expression is the same introduced in [Gruber 1995], the notion of "conceptualization" adopted here is *not* the one referred to in that paper (taken from [Genesereth and Nilsson 1987]), as discussed below.

belong to two different ontologies while sharing the same conceptualization. A clear separation between ontology and conceptualization becomes essential to address the issues related to *ontology sharing, fusion,* and *translation,* which in general imply multiple languages and multiple world views.

A conceptualization is not concerned with meaning assignments, but just with the formal *structure* of reality as perceived and organized by an agent, independently of

the language used to describe it;

the actual occurrence of a specific situation.

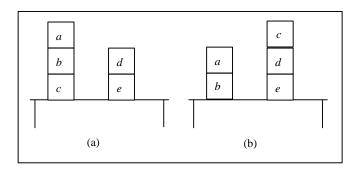
An ontology, on the other hand, is first of all a vocabulary. However, an ontology consisting *only* of a vocabulary would be of very limited use, since its intended meaning would be not explicit. Therefore, besides specifying a vocabulary, an ontology must specify the *intended meaning* of such vocabulary, i.e. its underlying conceptualization. In some cases, the terms used belong to a very specific technical vocabulary, and their meaning is well agreed upon within a community of *human* agents. Things are different however in the case of ambiguous terms belonging to everyday natural language, or when computerized agents need to communicate.

### II. A formal account of ontologies and conceptualizations

The notions introduced above require a suitable formalization in order to make clear the relationship between an ontology, its intended models, and a conceptualization. The latter notion has been defined in a well-known AI textbook [Genesereth and Nilsson 87] as a structure <D, R>, where D is a domain and R is a set or relevant relations on D. This definition has been then used by Gruber, who defined an ontology as "a specification of a conceptualization" [Gruber 95]. While maintaining the validity of Gruber's expression, already introduced above, we shall adopt in this document a notion of "conceptualization" different from the one introduced by Genesereth and Nilsson, following the proposal made in [Guarino and Giaretta 95], further revised in [Guarino 98].

### II.1 What is a conceptualization

The problem with Genesereth and Nilsson's notion of conceptualization is that it refers to ordinary mathematical relations on D, i.e. *extensional* relations. These relations reflect a *particular* state of affairs: for instance, in the blocks world, they may reflect a particular arrangement of blocks on the table (Fig. 1). We need instead to focus on the *meaning* of these relations, independently of a state of affairs: for instance, the meaning of the "above" relation lies in the *way* it refers to certain couples of blocks according to their spatial arrangement. We need therefore to speak of *intensional* relations: we call them *conceptual relations*, reserving the simple term "relation" to ordinary mathematical relations.



**Fig. 1**. Blocks on a table. (a) A possible arrangement of blocks. (b) A different arrangement. Also a different conceptualization? (From [Guarino and Giaretta 1995])

While ordinary relations are defined on a certain domain, conceptual relations are defined on a *domain space*. We shall define a domain space as a structure <D, W>, where D is a domain and W is the set of all relevant states of affairs of such domain (which we shall also call *possible worlds*). For instance, D may be a set of blocks on a table and W can be the set of all possible spatial arrangements of these blocks. Given a domain space <D, W>, we define a *conceptual* 

relation of arity n on <D, W> as a total function : W  $2^{D}$  from W into the set of all n-ary (ordinary) relations on D. For a generic conceptual relation , the set  $E = \{ (w) \mid w \mid W \}$  will contain the admittable extensions of . A conceptualization for D can be now defined as a tuple C = <D, W, W, where W is a set of conceptual relations on W.

W><sup>12</sup>. We can say therefore that a conceptualization is a set of conceptual relations defined on a domain space.

Consider now the structure <D, R> introduced by Genesereth and Nilsson. Since it refers to a particular world (or state of affairs), we shall call it a *world structure*. It is easy to see that a conceptualization defines many of such world structures, one for each world: they shall be called the *intended world structures* according to such conceptualization. Let C = <D, W, be a conceptualization. For each possible world w, the corresponding world structure according to C is the structure C = <D, C, where C is the set of extensions (relative to C) of the elements of C. We shall denote with C the set C where C where C is the set of extensions (relative to C) of the elements of C.

Let us consider now a logical language L, with vocabulary V. Rearranging the standard definition, we can define a *model* for L as a structure <**S**, I>, where S=<D, R> is a world structure and I: V D R is an interpretation function assigning elements of D to constant symbols of V, and elements of R to predicate symbols of V. As well known, a model fixes therefore a particular extensional interpretation of the language. Analogously, we can fix an *intensional* interpretation by means of a structure <C, >, where C=<D, W, > is a conceptualization and :V D = is a function assigning elements of D to constant symbols of V, and elements of = to predicate symbols of = = V. We shall call this intensional interpretation an *ontological commitment* for = L. If = C, = is a an ontological commitment for = L, we say that = C by means of = K, while = is the *underlying conceptualization* of = K<sup>13</sup>.

Given a language L with vocabulary V, and an ontological commitment  $K = \langle C, \rangle$  for L, a model  $\langle S, \rangle$  will be compatible with K if: i) S  $S_c$ ; ii) for each constant C, I(C) = C(C); iii) for each predicate symbol C, C maps such a predicate into an admittable extension of C, i.e. there exist a conceptual relation and a world C such that C is C and C will be called the set of intended models of C according to C.

In general, there will be no way to reconstruct the ontological commitment of a language from a set of its intended models, since a model does not necessarily reflect a particular world: in fact, since the relevant relations considered may not be enough to completely characterize a state of affairs, a model may actually describe a situation common to many states of affairs. This means that it is impossible to reconstruct the correspondence between worlds and extensional relations established by the underlying conceptualization. A set of intended models is therefore only a weak characterization of a conceptualization: it just excludes some absurd interpretations, without really describing the "meaning" of the vocabulary.

### II.2 What is an ontology

We can now clarify the role of an ontology, considered as a set of logical axioms designed to account for the intended meaning of a vocabulary. Given a language  $\bf L$  with ontological commitment  $\bf K$ , an ontology for  $\bf L$  is a set of axioms

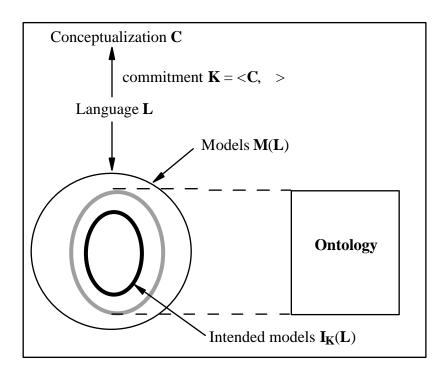
<sup>&</sup>lt;sup>12</sup> In the following, symbols denoting structures and sets of sets appear in boldface.

<sup>&</sup>lt;sup>13</sup> The expression "ontological commitment" has been sometimes used to denote the *result* of the commitment itself, i.e., in our terminology, the underlying conceptualization.

designed in a way such that the set of its models approximates as best as possible the set of intended models of L according to K (Fig. 2). In general, it is neither easy nor convenient to find an optimal set of axioms, so that an ontology will admit other models besides the intended ones. Therefore, an ontology can "specify" a conceptualization only in a very indirect way, since i) it can only approximate a set of intended models; ii) such a set of intended models is only a weak characterization of a conceptualization. We shall say that an ontology O for a language L approximates a conceptualization C if there exists an ontological commitment K = <C, > such that the intended models of L according to K are included in the models of O. An ontology commits to C if i) it has been designed with the purpose of characterizing C, and ii) it approximates C. A language L commits to an ontology O if it commits to some conceptualization C such that O agrees on C. With these clarifications, we come up to the following definition, which refines Gruber's definition by making clear the difference between an ontology and a conceptualization:

From a logical point of view, an ontology is a logical theory accounting for the *intended meaning* of a formal vocabulary<sup>14</sup>, i.e. its *ontological commitment* to a particular *conceptualization* of the world. The intended models of a logical language using such a vocabulary are constrained by its ontological commitment. An ontology indirectly reflects this commitment (and the underlying conceptualization) by approximating such intended models.

The relationships between vocabulary, conceptualization, ontological commitment and ontology are illustrated in Fig. 2.



**Fig. 2**. The intended models of a logical language reflect its commitment to a conceptualization. An ontology indirectly reflects this commitment (and the underlying conceptualization) by approximating this set of intended models. [From Guarino 98]

 $<sup>^{14}</sup>$  Not necessarily this formal vocabulary will be part of a logical language: for example, it may be a protocol of communication between agents.

### III. The Ontology Integration Problem

Information integration is a major application area for ontologies. As well known, even if two agents adopt the same vocabulary, there is no guarantee that they can agree on a certain information unless they commit to the same conceptualization. Assuming that each agent has its own conceptualization, a necessary condition in order to make an agreement possible is that the intended models of both conceptualizations overlap (Fig. 3).

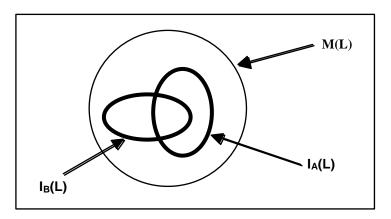


Fig. 3. Two agents A and B using the same language L can communicate only if the set of intended models  $I_A(L)$  and  $I_B(L)$  associated to their conceptualizations overlap. [From Guarino 98]

Supposing now that these two sets of intended models are approximated by two different ontologies, it may be the case that the latter overlap (i.e., they have some models in common) while their intended models do not (Fig. 4). This means that a bottom-up approach to systems integration based on the integration of multiple local ontologies may not work, especially if the local ontologies are only focused on the conceptual relations relevant to a specific *context*, and therefore they are only weak and *ad hoc* approximations of the intended models. Hence, it seems more convenient to agree on a single *top-level* ontology rather than relying on agreements based on the intersection of different ontologies.

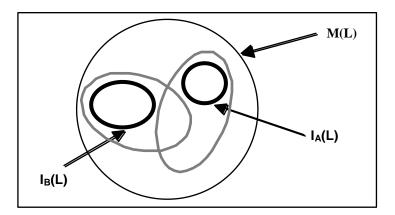


Fig. 4. The sets of models of two different axiomatizations, corresponding to different ontologies, may intersect while the sets of intended models do not. [From Guarino 98]

### IV. Basic kinds of ontologies

We can classify ontologies along several dimensions:

- 1981 their degree of dependence on a particular task or domain
- 1982 the level of detail of their axiomatization
  - the nature of their domain (either "object-level" or "meta-level")

### IV.1 From top-level to application-level

The first dimensions suggest the distinctions illustrated in Fig. 5 below.

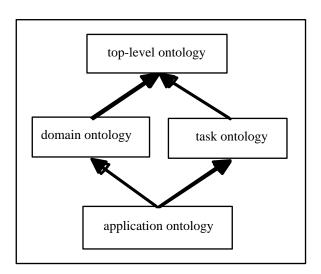


Fig. 5. Kinds of ontologies, according to their level of dependence on a particular task or point of view. Thick arrows represent specialization relationships. From [Guarino 98].

Top-level ontologies describe very general concepts like space, time, matter, object, event, action, etc., which are independent of a particular problem or domain: it seems therefore reasonable, at least in theory, to have unified top-level ontologies for large communities of users. The development of a general enough top-level ontology is a very serious task, which hasn't been satisfactory accomplished yet (see the efforts of the ANSI X3T2 Ad Hoc Group on Ontology). However, the adoption of a single agreed-upon top level seems to be preferable to a "bottom-up" approach based on the integration of more specific ontologies, mainly for the reasons discussed in the section *III.* The Ontology Integration Problem".

Domain ontologies and task ontologies describe, respectively, the vocabulary related to a generic domain (like medicine, or automobiles) or a generic task or activity (like diagnosing or selling), by specializing the terms introduced in the top-level ontology.

Application ontologies describe concepts depending both on a particular domain and task, which are often specializations of *both* the related ontologies. These concepts often correspond to *roles* played by domain entities while performing a certain activity, like *replaceable unit* or *spare component*.

It may be important to make clear the difference between an application ontology and a knowledge base. The answer is related to the purpose of an ontology, which is a particular knowledge base, describing facts assumed to be always true by a community of users, in virtue of the agreed-upon meaning of the vocabulary used. A generic knowledge base, instead, may also describe facts and assertions related to a particular state of affairs or a particular epistemic state. Within a generic knowledge base, we can distinguish therefore two components: the ontology (containing state-independent information) and the "core" knowledge base (containing state-dependent information).

### IV.2 Shareable Ontologies and Reference Ontologies

Another important classification dimension for ontologies is their *level of detail*, i.e., in other terms, the degree of characterization of the intended models. A *fine-grained ontology* very rich of axioms, written in a very expressive language like full first order logic, gets closer to specifying the intended meaning of a vocabulary (and therefore it may be used to *establish consensus* about sharing that vocabulary, or a knowledge base which uses that vocabulary), but it usually hard to develop and hard to reason on. A *coarse ontology*, on the other hand, may consist of a minimal set of axioms written in a language of minimal expressivity, to support only a limited set of specific services, intended to be shared among users which *already agree* on the underlying conceptualization. We can distinguish therefore between detailed *reference ontologies* and coarse *shareable ontologies*, or maybe between *off-line* and *on-line ontologies*: the former are only accessed from time to time for reference purposes, while the latter support core system's functionalities.

### IV.3 Meta-level Ontologies

A further, separate kind of ontology is constituted by what have been called representation ontologies [Van Heijst *et al.* 1997] They are in fact meta-level ontologies, describing a classification of the primitives used by a knowledge representation language (like concepts, attributes, relations...). An example of a representation ontology is the OKBC ontology, used to support translations within different knowledge representation languages. A further example is the ontology of meta-level primitives presented in [Guarino *et al.* 94], which differs from the OKBC Ontology in assuming a non-neutral ontological commitment for the representation primitives.

#### V. References

- Genesereth, M. R. and Nilsson, N. J. 1987. *Logical Foundation of Artificial Intelligence*. Morgan Kaufmann, Los Altos, California.
  - Gruber, T. R. 1995. Toward Principles for the Design of Ontologies Used for Knowledge Sharing. *International Journal of Human and Computer Studies*, **43**(5/6): 907-928.
  - Guarino, N. 1998. Formal Ontology in Information Systems. In N. Guarino (ed.) Formal Ontology in Information Systems. Proceedings of FOIS'98, Trento, Italy, 6-8 June 1998. IOS Press, Amsterdam: 3-15.
  - Guarino, N., Carrara, M., and Giaretta, P. 1994. An Ontology of Meta-Level Categories. In D. J., E. Sandewall and P. Torasso (eds.), *Principles of Knowledge Representation and Reasoning: Proceedings of the Fourth International Conference (KR94)*. Morgan Kaufmann, San Mateo, CA: 270-280.
  - Guarino, N. and Giaretta, P. 1995. Ontologies and Knowledge Bases: Towards a Terminological Clarification. In N. Mars (ed.) *Towards Very Large Knowledge Bases: Knowledge Building and Knowledge Sharing 1995*. IOS Press, Amsterdam: 25-32.
  - Van Heijst, G., Schreiber, A. T., and Wielinga, B. J. 1997. Using Explicit Ontologies in KBS Development. *International Journal of Human and Computer Studies*, **46**: 183-292.

Annex B 2041 (informative) 2042 2043 Guidelines to define a New Ontology 15 2044 I. Set of principles useful in the development of ontologies 2045 2046 Clarity and objectivity: The ontology should provide a glossary of the vocabulary used in providing objective definitions and precise meaning in natural language form. 2047 **Completeness:** A definition expressed by a necessary and sufficient condition is preferred over a partial definition. 2048 2049 **Coherence**: It should permit inferences that are consistent with the definitions. 2050 Maximal monotonic extendibility: New general or specialised terms should be included in the ontology in such a 2051 way that does not require the revision of the existing definitions. Minimal ontological commitment: It should make as few axioms as possible about the world being modeled. 2052 Ontological Distinction Principle: Classes carrying different identity criteria should be disjoint. This principle is 2053 discussed in more detail in [Guarino 98]. 2054 II. Ontology development process 2055 2056 The ontology development process refers to the tasks you carry out when building ontologies. Adapting the IEEE 2057 software development process to ontology development process, the tasks identified are classified into three categories as shown in Figure 1. 2058 Development-Oriented Project-Management Integral Activities Activities Activities Pre-development Acquire Knowledge **Planning** Specify Control Development Evaluate

<sup>&</sup>lt;sup>15</sup> The annex is mainly a slight adaptation of the reference [1].




Figure 1 Ontology development process (proposition from [1])

### **II.1 Project Management Activities**

Their main aim is to assure a well-running ontology. These tasks are usual in the classical software development process. They are simply briefly reminded.

**Planning**: It is the ordered list of the tasks to be done, represented for example by Gantt diagrams. They also provide information on the resources allocated to the different tasks (i.e. human, budget, software tools, hardware platform).

**Control**: Its goal is to guarantee that the planned tasks are done in the way they were intended to be performed. This should prevent typically from delays, errors and omission.

**Quality assurance**: It assures that each delivery of tasks is compliant to a given quality standard.

#### II.2 Development Activities

The following tasks describe the practical skills, techniques and methods used to develop an ontology.

**Specify**: The scope of the ontology under consideration must be defined, its goal, its foreseen usage and end-users' needs. The degree of formality of the writing of this requirement specification may vary, from informal text to more structured framework (e.g. set of competence questions).

Conceptualize: Its goal is to build a conceptual model that describes the problem and its solution.

**Formalize**: This activity transforms the conceptual model into a formal model that is semi-computable. Conceptual graphs, frame-oriented or description logic representations could be used to formalize the ontology.

**Integrate**: Ontologies are built to be reused. Accordingly, duplication of work in building ontologies has even less sense than in the traditional object-oriented software development. So, reuse of existing ontologies is encouraged. Nevertheless, a general method to integrate ontologically heterogeneous taxonomic knowledge is not known. This specification allows the assertion of some relationships between ontologies, as described in section 6.3.

**Implement**: Codification of the ontology in a formal language. For a reference framework for selecting target languages see [7].

**Maintain**: Additions and modifications of an ontology should be possible.

### **II.3 Integral Activities**

These activities are prominent tasks, since all the development-oriented tasks are fully dependent on the quality achieved during these tasks. The interaction between development-oriented and integral activities will be explicated in the life cycle of the ontology (below).

- **Acquire knowledge**: Elicitation of knowledge will be done via KBSs knowledge elicitation techniques [8]. As a result, the list of the sources of knowledge and the rough description of the techniques used in the elicitation process will be available.
- Evaluate: Before publishing an ontology, make a technical judgement with respect to a framework of reference. See [9] [10].
- 2093 Document: To allow reuse and sharing of ontologies, a well written documentation is absolutely needed.
- 2094 **Configuration management**: It is the task of keeping records of each release issued during the development of the ontology. This is a classical task in software development.

### II.4 Ontology Life Cycle

2088

2089

2090

2096

2097

2098

2099

2100

2101

2102

2107

This indicates the order and depth in which activities and tasks should be performed. So, the life cycle will exhibit the different states of the developed ontology: i.e. specification, conceptualization, formalization, integration, implementation and maintenance. Excepting the integration phase which is stressed here to be placed before the implementation for the purpose of reuse of already available ontologies, the life cycle resembles the life cycle of traditional software development.

### III. Methodology to build ontologies

- In general, methodologies give you a set of guidelines of *how* you should carry out the activities identified in the development process, what kinds of techniques are the most appropriate in each activity and what is produced at the end of each activity.
- 2106 One such methodology is given here as an example.

### III.1 Specification

- The goal of the specification is to produce either an informal, semi-formal or formal ontology specification document written in natural language. The following information should at least be included:
- 2110 1. Purpose of the ontology: its intended uses (e.g., teaching, manufacturing, arts, ...), end-users (e.g., actor and roles)
  2111 and use case scenarios (e.g., teacher, unit production manager, researcher, ...). That is the clearly defined domain
  2112 of application.
- 2. Degree of formality used to codify the ontology. This ranges from informal natural language to a rigorous formal language.
- 2115 3. Scope of the ontology: the detailed summary of its content.
- The formality of the ontology specification document varies depending on whether a natural language, competency questions or a middle-out approach is used.
- For example in a middle-out approach, you can use a glossary of terms to define an initial set of primitive concepts and using these concepts to define new ones. It is also advisable to group concepts in concepts classification trees. The use of these intermediate representations will allow not only the verification, at the earliest stage, of relevant terms missed and their inclusion in the specification document, but also the removal of terms that are synonyms and irrelevant
- 2122 in the ontology. The goal of these checks is to guarantee the conciseness and completeness of the ontology

specification document. The middle-out approach, as opposed to the classical bottom-up or top-down approaches, allows to identify some primary concepts of the ontology, in a first stage. Then, it allows to specialize or generalize when needed. As a result, the terms in use are more stable, and so less re-work and overall effort are required.

As mentioned by some authors, and in fact already used in traditional software development at the analysis phase, the use of motivating scenarios (use cases), that present the problem as a story of problems or examples and a set of intuitive solutions, are very useful. Those scenarios could consist of a set of informal competency questions that are the questions that an ontology must be able to answer in natural language. Then, the set of informal competency questions are translated into a formal set of competency questions using first-order logic (or higher). This formal set is also used to evaluate the extensions of the ontology.

Figure 2 shows a short example of such specification document in the domain of chemicals

### **Ontology Requirements Specification Document**

**Domain:** Chemicals

Date: May, 15th 1996

Conceptualized-by: Chemical Products Association

Implemented-by: Software House Gmbh

#### Purpose:

2126

2127

2128

2129

2130

2131

2132

Ontology about chemical substances to be used when information about chemical elements is required in teaching, manufacturing and analysis. This ontology could be used to ascertain, e.g. the atomic weight of the element Sodium.

Level of Formality: Semi-formal

### Scope:

2133

2134 2135

2136

List of 103 elements of substances: Lithium, Sodium, Chlorine, ...

List of concepts: Halogens, noble-gases, semi-metal, metal, ....

List of properties and their values: atomic-number, atomic-weight, atomic-volume-at-20°C, ...

#### Sources of Knowledge:

Handbook of chemistry and Physics. 65th edition. CRC-Press Inc., 1984-1985.

Figure 2: Ontology requirements specification (from [1])

As an ontology specification document cannot be tested for overall completeness, someone may find new relevant term to be included at any time and anywhere. A good ontology specification document must have the following properties:

- **Conciseness**: each and every term is relevant, and there are no duplicated or irrelevant terms.
- 2137 **Partial completeness**: coverage of the terms.
- 2138 **Realism**: meanings of the terms and relationships making sense in the domain.

### III.2 Knowledge acquisition

2140 Knowledge acquisition is an independent phase in the ontology development process. However, it is coincident with 2141 other phases. Most of the acquisition is done simultaneously with the requirements specifications phase, and decreases 2142 as the ontology development process moves forward.

Experts, books, handbooks, figures, tables and even other ontologies are sources of knowledge from which the knowledge can be elicited and acquired, used in conjunction with techniques such as: brainstorming, interviews, questionnaires, formal and informal texts analysis, knowledge acquisition tools, etc. ... For example, if you have no clear idea of the purpose of your ontology, the brainstorming technique, informal interviews with experts, and examination of similar ontologies will allow you to elaborate a preliminary glossary with terms that are potentially relevant. To refine the list of terms and their meanings, formal and informal texts analysis techniques on books and handbooks combined with structures and non-structured interviews with experts might help you to build concepts classification trees and to compare them with figures given in books.

### III.3 Ontology and Natural Language 16

One promising approach for establishing an ontology and acquire knowledge is to incorporate results from disciplines like linguistics. Researchers in terminology for example are interested in organizing domains from a conceptual point of view from the analysis of terms used to name concepts in texts. On the other hand, an ontology is based on the definition of a structured and formalized set of concepts, and a great part of it comes from text analysis, such as transcript of interviews, and technical documentation. In such cases, the theory of a domain can only be found by reaching concepts from terms.

For several years, some researchers in terminology have identified a parallel between terminology as a practical discipline and artificial intelligence, in particular knowledge engineering. From a knowledge engineering point of view, we notice two trends. One trend is to propose to elicit knowledge by using automatic processing tools, widely used in linguistics. Another one is to establish a synergy between research works in artificial intelligence and in linguistics, by means of terminology. An overview of these developments is given below.

Natural language processing tools may help to support modeling from texts in two ways. First, they can help to find the terms of a domain [Bou94], [BGG96] [OFR96]. Existing terminologies or thesauri may be reused and increased or new ones may be created. Second, they can help to structure a terminological base by identifying relations between concepts [Jou95] [JME95] [Gar97].

Three steps are necessary to find the terms of a domain. At the beginning, nominal groups are isolated from a corpus considered as being representative of the studied domain. Then, those that can't be chosen as terms because of morphological or semantic characteristics are eliminated. Finally, the nominal sequences that will be retained as terms are chosen. Usually, this last step requires a human expertise.

Identifying relations between concepts is composed of three steps too. The first one identifies the co-occurrences of terms. Two terms are co-occurrent if they both appear in a given text window which may be defined in several ways: a number of words, a documentary segmentation (entire document, section), a syntactic cutting of sentences, ... The second step computes a similarity between terms with respect to contexts they share. Then, the third step can determine the terms that are semantically related. In most cases, identified relations are the following: semantic proximity, meronimy, causal or more specific relations.

Some researchers have focussed on trying to benefit from approaches from both linguistics and knowledge engineering. They have studied mutual contributions, and their work has led them to elaborate the concept of Terminological Knowledge Base (TKB). This concept was first defined by Ingrid Meyer [SMe91] [MSB+92].

<sup>16</sup> Contribution from Univ. d'Orsay, Paris Sud, LRI (Chantal Reynaud)

2180 Building a TKB is seen as an intermediate model that helps toward the construction of a formal ontology. A TKB is a 2181 computer structure that contains conceptual data, represented in a network of domain concepts, but also linguistic data 2182 on the terms used to name the concepts. Thus a TKB contains three levels of entities: term, concept and text. It is 2183 structured by using three kinds of links. Relations between term and concept allow synonymy and paronimy to be considered. Relations between concepts compose the network of domain concepts. Relations between term and/or 2184 concept and text allow normalization choices to be justified or knowledge base to be documented. A TKB is interesting 2185 2186 to build a KBS, especially because it gathers some linguistic information on terms used to name concepts on. This can 2187 enhance communication between experts, knowledge engineers and end-users, or be a great help for the knowledge 2188 engineer to choose the names of the concepts in the system. Nevertheless, if most researchers agree with its structure.

2189 problems still remain today about genericity and also about the construction and the exploitation of the corpus, which is 2190 very important in the construction of the TKB because it is the reference from which modeling choices will be justified.

2191 Current research continues in these directions.

#### IV. References

2192

- 2193 [1] Assuncion Gomez-Pérez, « Knowledge Sharing and Reuse », Laboratorio de Intelligencia Artificial, Facultad de 2194 informatica, Universidad Politécnica de Madrid.
- [2] Guarino Nicola, « Understanding, building and using ontologies », International Journal of Human Computer Studies, Incorporating Knowledge Acquisition, Vol. 46, Number 2/3, February/March 1997.
- 2197 Guarino, N. 1998. Some Ontological Principles for Designing Upper Level Lexical Resources. In
- 2198 Proceedings of First International Conference on Language Resources and Evaluation. Granada, Spain,
- 2199 ELRA European Language Resources Association: 527-534.
- 2200 [3] Natalya Fridman Noy, Carole D. Hafner, «The State of the Art in Ontology Design: A survey and Comparative 2201 Review », College of Computer Science, Northeastern University, Boston, MA 02115.
- 2202 [4] Gruber T. « Toward Principles for the design of Ontologies used for Knowledge Sharing. Technical report KSL-93-
- 2203 04. Knowledge Systems Laboratory, Stanford University, CA. 1993.
- 2204 [5] Borgo S., Guarino N., Masolo C., « Stratified Ontologies: The case of Physical Objetcs. Workshop on Ontological
- 2205 Engineering, ECAl'96. Budapest, Hungary, pp. 17-28.
- 2206 [6] Farquar A., Fikes R., Pratt W., Rice J., « Collaborative Ontology Construction for Information Integration », Technical
- 2207 Report KSL-95-10. Knowledge Systems Laboratory, Stanford University, CA. 1995.
- 2208 [7] Speel et al. « Scalability of the performance of Knowledge Representation Systems ». Towards very large
- 2209 knowledge bases, N. Mars editor, IOS Press, Amsterdam 1995, pp. 173-184.
- 2210 [8] Uschold M., Grüninger M., « Ontologies: Principles, Methods and Aplications », Knowledge Engineering review, Vol.
- 2211 11, N° 2, June 1996.
- 2212 [9] Gomez-Pérez A, « A framework to verify knowledge sharing technology », Expert systems with application, Vol. 11,
- 2213 N° 4, 1996, pp. 519-529.
- 2214 [10] Gomez-Pérez A., « From Knowledge based systems to knowledge sharing technology : Evaluation and
- 2215 Assessment ». Technical Report KSL-94-73. Knowledge Systems Laboratory, Stanford University, CA. 1994.
- 2216 [11] Borst P. and Akkermans H. « Engineering ontologies », Special issue: Using explicit ontologies in knowledge-
- 2217 based system development, HCS, Vol. 46, Number 2/3, February/March 1997, pp. 365-406.

- 2218 Natural Language based Knowledge acquisition references
- 2219 [BCo95] Bourigault D., Condamines A., "Réflexions autour du concept de base de connaissances Terminologiques",
- 2220 Dans les actes des journées nationales du PRC-IA, Nancy, 1995.
- 2221 [Bou94] Bourigault D., "LEXTER, un logiciel d'extraction de terminologie. Application î l'acquisition des connaissances î
- partir de textes", Thèse de l'Ecole des Hautes Etudes en Sciences Sociales (Paris).
- 2223 [BGG96] Bourigault D., Gonzalez-Mullier I., Gros C., "LEXTER, a natural Language Processing Tool for Terminology
- 2224 Extraction", actes de EURALEX'96 (Gšteborg).
- [Gar97] GARCIA D., "COATIS, an NLP System to Locate Expressions of Ations Connected by Causality Links", in Proc.
- 2226 10th European Workshop, EKAW'97, San Feliu de Guixols, Catalonia, Spain, October 97, LNAI 1319, pp. 347-352,
- 2227 1997.
- 2228 [Jou95] Jouis Ch., "SEEK, un logiciel d'acquisition des connaissances utilisant un savoir linguistique sans employer de
- 2229 connaissances sur le monde externe", Actes des 6èmes Journées Acquisition et Validation (JAVA'95), Grenoble, pp.
- 2230 159-172, 1995.
- 2231 [JME95] Jouis Ch., Mustafa-Elhadi W., "Conceptual Modeling of database Schema using linguitic knowledge.
- 2232 Application to terminological Knowledge bases", First Workshop on Application of Natural language to Databases
- 2233 (NLDB'95), Versailles, Juin 95, pp. 103-118, 1995.
- 2234 [MSB+92] Meyer I., Skuce D., Bowker L., Eck K., "Toward a new generation of terminological resources: an experiment
- in building a terminological knowledge base. In Proc. 14th International Conference on Computational Linguistics.
- 2236 Nantes. pp. 956-960, 1992.
- 2237 [OFR96] Oueslati R., Frath P., Rousselot F., "Term identification and Knowledge Extraction", International Conference
- 2238 on Applied Natural Language and Artificial Intelligence, Montreal, Juin 96
- 2239 [SMe91] Skuce D., Meyer I., Terminology and knowledge acquisition: exploring a symbiotic relationship. In Proc. 6th
- 2240 Knowledge Acquisition for Knowledge-Based System Workshop, Banff, pp. 29/1-29/21.
- 2241 [HA98] Houssem Assadi, Construction of a regional ontology from text and its use within a documentary system,
- 2242 FOIS'98, pp. 236-249, Trento, June 98.