6

# FIPA Nomadic Application Support Specification

Document title	FIPA Nomadic Application Support Specification		
Document number	SI00014H Document source FIPA TC Nomadic		
			Application Support
Document status	Standard Date of this status 2002/12/03		
Supersedes	FIPA00062, FIPA00063, FIPA00065, FIPA00066		
Contact	fab@fipa.org		
Change history	See Informative Annex A — ChangeLog		

7 8

9

10

11 12

13

14

15

16 17

19

© 1996-2002 Foundation for Intelligent Physical Agents

18 http://www.fipa.org/

Geneva, Switzerland

#### **Notice**

Use of the technologies described in this specification may infringe patents, copyrights or other intellectual property rights of FIPA Members and non-members. Nothing in this specification should be construed as granting permission to use any of the technologies described. Anyone planning to make use of technology covered by the intellectual property rights of others should first obtain permission from the holder(s) of the rights. FIPA strongly encourages anyone implementing any part of this specification to determine first whether part(s) sought to be implemented are covered by the intellectual property of others, and, if so, to obtain appropriate licenses or other permission from the holder(s) of such intellectual property prior to implementation. This specification is subject to change without notice. Neither FIPA nor any of its Members accept any responsibility whatsoever for damages or liability, direct or consequential, which may result from the use of this specification.

#### Foreword

- The Foundation for Intelligent Physical Agents (FIPA) is an international organization that is dedicated to promoting the industry of intelligent agents by openly developing specifications supporting interoperability among agents and agent-
- 23 based applications. This occurs through open collaboration among its member organizations, which are companies and
- 24 universities that are active in the field of agents. FIPA makes the results of its activities available to all interested parties
- 25 and intends to contribute its results to the appropriate formal standards bodies where appropriate.
- 26 The members of FIPA are individually and collectively committed to open competition in the development of agent-
- 27 based applications, services and equipment. Membership in FIPA is open to any corporation and individual firm,
- 28 partnership, governmental body or international organization without restriction. In particular, members are not bound to
- 29 implement or use specific agent-based standards, recommendations and FIPA specifications by virtue of their
- 30 participation in FIPA.
- 31 The FIPA specifications are developed through direct involvement of the FIPA membership. The status of a
- 32 specification can be either Preliminary, Experimental, Standard, Deprecated or Obsolete. More detail about the process
- 33 of specification may be found in the FIPA Document Policy [f-out-00000] and the FIPA Specifications Policy [f-out-
- 34 00003]. A complete overview of the FIPA specifications and their current status may be found on the FIPA Web site.
- 35 FIPA is a non-profit association registered in Geneva, Switzerland. As of June 2002, the 56 members of FIPA
- 36 represented many countries worldwide. Further information about FIPA as an organization, membership information,
- 37 FIPA specifications and upcoming meetings may be found on the FIPA Web site at http://www.fipa.org/.

### Contents

39	1 Scope	1
40	2 General Analysis	2
41	2.1 Overview	2
42	2.2 Monitoring and Controlling Quality of Service	2
43	2.3 Negotiation of Message Transport Requirements	
44	2.3.1 Negotiation about Message Transport Protocols	
45	2.3.2 Negotiation about Message Representation	
46	3 Nomadic Application Support Ontology	
47	3.1 Object Descriptions	5
48	3.1.1 Transport Protocol Selection	5
49	3.1.2 Message Representation Description	5
50	3.1.3 Message Representation Selection	6
51	3.2 Function and Predicate Descriptions	
52	3.2.1 Transport Selection	7
53	3.2.2 Message Encoding Selection	
54	3.2.3 Open Communication Channel	
55	3.2.4 Close Communication Channel	
56	3.2.5 Activate a Message Transport Protocol	
57	3.2.6 Deactivate a Message Transport Protocol	
58	3.2.7 Select a Message Transport Protocol	
59	3.3 Exceptions	
60	3.3.1 Not Understood Exception Predicates	
61	3.3.2 Refusal Exception Predicates	
62	3.3.3 Failure Exception Propositions	
63	4 Registration with the Directory Facilitator	
64	5 Examples	
65	5.1 Registration with a Directory Facilitator	
66	5.2 Negotiating Message Transport Protocols	
67	5.3 Negotiating Message Representations	
68	6 Paramedic Scenario	
69	6.1 Overview	
70	6.2 Seamless Roaming	
71	6.2.1 Disconnection and Reconnection of an Message Transport Connection	
72	6.2.2 Example Negotiation of a Message Transport Protocol	
73	6.2.3 Example Negotiation of a Message Representation	
74 75	7 References	
75 70	8 Informative Annex A — ChangeLog	
76 77	8.1 2001/10/17 - version E by TC Gateways	
77 70	8.2 2002/09/13 - version F by TC X2S	
78 79	8.3 2002/11/01 - version G by TC X2S	
79	8.4 2002/12/03 - version H by FIPA Architecture Board	

### 1 Scope

This document is part of the FIPA specifications and deals with agent middleware to support applications in nomadic environment. The environment of mobile computing is very different compared to today's environment of traditional distributed systems in many respects. Bandwidth, latency, delay, error rate, interference, interoperability, computing power, quality of display, among other things may change dramatically as a nomadic end-user moves from one location to another. All these cause new demands for adaptability of data services.

Adaptability to the changes in the environment of nomadic end-users is an important issue. A nomadic end-user confronted with these circumstances would benefit from having the following functionality provided by the infrastructure: information about expected performance, agents controlling over the transfer operations, a condition-based control policy, capability provided by agents to work in a disconnected mode, advanced error recovery methods, and adaptability.

This specification gives an overview of the nomadic application support area and contains informative specifications for:

- Monitor Agent (MA) functionality, and
- Control Agent (CA) functionality.

In addition, three other FIPA specifications are related to nomadic application support: [FIPA00069], [FIPA00088] and [FIPA00094].

### 2 General Analysis

#### 2.1 Overview

The results of current developments in both wireless data communications and mobile computers are being combined to facilitate a new trend: *nomadic computing*. Compared to today's traditional distributed systems, the nomadic computing environment is very different in many respects. Bandwidth, latency, delay, error rate, quality of display and other non-functional parameters may change dramatically when a nomadic end-user moves from one location to another and thus from one computing environment to another, for example, from a wire line LAN to a UMTS network. The variety of mobile workstations, handheld devices and smart phones, which allow nomadic end-users to access Internet services, is increasing rapidly. The capabilities of mobile devices range from very low performance equipment (such as PDAs) up to high performance laptop PCs. All these devices create new demands for adaptability of Internet services. For example, PDAs cannot display properly high quality images and as nomadic end-users may be charged based on the amount of data transmitted over the GPRS-UMTS network, they may have to pay for bits that are totally useless to them.

Confronted with these circumstances, the nomadic end-user would benefit from having the following functionality provided by the infrastructure: information about expected performance, agent monitoring and controlling the transfer operations, and adaptability.

The ability to automatically adjust to changes in a transparent and integrated fashion is essential for *nomadicity*; nomadic end-users are usually professionals in areas other than computing. Furthermore, today's mobile computer systems are already very complex to use as productivity tools. Thus, nomadic end-users need all the support that a FIPA agent-based distributed system can deliver and adaptability to the changes in the environment of nomadic end-users is an important issue.

The adaptation of applications to various nomadic computing environments is an important area. There are several tasks that agents need to carry out during application adaptation:

1. Selection of Message Transport Protocol (MTP) and Message Transport Connection (MTC) to be used for agent communication.

2. Selection of an ACL and content language representation to be used for agent communication.

3. Provision of support for application agents to carry out adaptation of application data, such as still images, video and audio, XML, etc. Today's Internet application data (such as multimedia content) are designed with high performance desktop PCs and high quality displays in mind. Therefore, the application data is frequently unsuitable for nomadic computing using wireless wide-area networks and low performance mobile devices, and hence requires modification.

4. Communication between agents performing adaptation.

The FIPA Nomadic Application Support specifications define agent middleware to monitor and control an MTP and the underlying MTC. In addition, this specification gives examples of the use of the above scenarios.

### 2.2 Monitoring and Controlling Quality of Service

The functions required to carry out monitoring and controlling for Quality of Service (QoS) can be split into several specific tasks:

1. Observing the QoS of MTPs and MTCs,

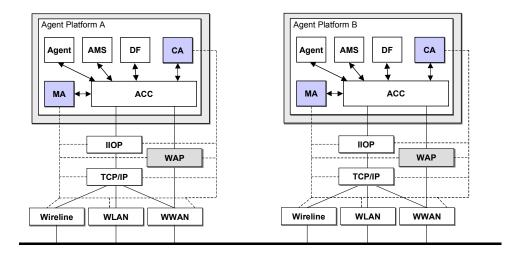
- 2. Measuring (if there are no other means to obtain the required information) the QoS of an MTP and MTC,
- 153 3. Collecting information from the observing and measuring sources,

- Analysing the information, and, 4.

Controlling an MTC and selecting an MTP.

A MA which carries out tasks 1 through 4, and,

A CA which carries out task 5.



Based on this division, the agent middleware consists of the following logical agents (see Figure 1):

Figure 1: Reference Model of Agent based Adaptation

The most appropriate configuration of MAs and CAs is that there is at least one pair in each AP involving adaptation. The MA may measure the actual QoS of an MTC, if the network running an MTC does not provide users with required performance data1.

An MA may:

Consist of network-service-specific components that collect raw performance data at fixed intervals,

Provide a repository for the measurement data collected,

Perform first level analysis of the collected data, and,

Send the results of the analysis to CA, if requested to do so.

A CA may:

Manage (establish, close, suspend, activate, etc.) an MTC<sup>2</sup>.

 In some cases there is a need for MAs and CAs in heterogeneous APs to communicate with each other; therefore, interaction protocols and ontologies to achieve this are specified in this document.

<sup>&</sup>lt;sup>1</sup> The way this actual measurement is performed is not a subject of standardisation within FIPA.

<sup>&</sup>lt;sup>2</sup> The way that management actions are executed is not a subject of standardisation within FIPA.

### 2.3 Negotiation of Message Transport Requirements

There are several mechanisms that can determine the MTP, message representation and content language to use between communicating entities:

- Communicating entities know a peer entity's preferences beforehand and use them.
- The activating entity tries to use a method and if the peer entity is not capable of using the suggested method, then the activating entity may try another one (and so on).
- The communicating entities negotiate about a method to be used.

#### 2.3.1 Negotiation about Message Transport Protocols

Previous FIPA specifications have implicitly assumed that the MTC is operational all the time (meaning that the MTC has been established before the agent message exchange and that it is reliable). However, this is not always the case within a nomadic environment.

A CA can activate the selection of an MTP or an agent can propose an MTP to a CA and it is the responsibility of the CA to either accept or reject the proposal based on whether it is possible to use the proposed MTP. CAs negotiate with peer CAs to use proposed MTPs which is illustrated in *Figure 2*.

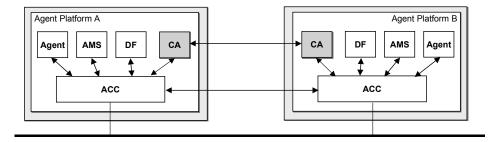


Figure 2: Control Agents Negotiating About a Message Transport Protocol

CAs use the fipa-propose interaction protocol [FIPA00036] and the use action to negotiate about an MTP. An example negotiation is given in Section 5.2.

#### 2.3.2 Negotiation about Message Representation

In the environment of nomadic applications, it may be necessary to switch from one ACL representation to another; for example, when a mobile host roams from a wire line network to a wireless network. Application agents may use the fipa-propose interaction protocol and the use action to negotiate about the representation of ACL. Examples of this negotiation are given in Section 5.3.

# 3 Nomadic Application Support Ontology

### 3.1 Object Descriptions

223

224 225

226 227

228 229

230231

232233

234

235236

237238

239 240

241242

243244

245

246

247

248

249

250

251

252

This section describes a set of frames, that represent the classes of objects in the domain of discourse within the framework of the fipa-nas ontology. The fipa-nas ontology extends the fipa-qos ontology defined in [FIPA00094].

The following terms are used to describe the objects of the domain:

- Frame. This is the mandatory name of this entity that must be used to represent each instance of this class.
- Ontology. This is the name of the ontology, whose domain of discourse includes the parameters described in the table.
- Parameter. This is the mandatory name of a parameter of this frame.
- **Description**. This is a natural language description of the semantics of each parameter.
- **Presence**. This indicates whether each parameter is mandatory or optional.
- **Type**. This is the type of the values of the parameter: Integer, Word, String, URL, Term, Set or Sequence.
- Reserved Values. This is a list of FIPA-defined constants that can assume values for this parameter.

#### 3.1.1 Transport Protocol Selection

This type of object represents a selection of transport protocol.

Frame Ontology	transports fipa-nas			
Parameter	Description	Presence	Туре	Reserved Values
send	A list of transport protocols supported for sending messages.	Mandatory	Sequence of transport-protocol <sup>3</sup>	
recv	A list of transport protocols supported for receiving messages.	Mandatory	Sequence of transport-protocol	

#### 3.1.2 Message Representation Description

This type of object represents an ACL message representation.

Frame Ontology	msg-representation fipa-nas			
Parameter	Description	Presence	Туре	Reserved Values
name	The name of the message representation.	Mandatory	word	
options	A list of parameters for the message representation.	Optional	Set of property <sup>4</sup>	

<sup>3</sup> See [FIPA00094].

<sup>4</sup> See [FIPA00023].

254

255 256

### 3.1.3 Message Representation Selection

This type of object represents a selection of message representations.

Frame Ontology	msg-encoding fipa-nas			
Parameter	Description	Presence	Туре	Reserved Values
send	A list of message representations supported for sending messages.	Mandatory	Sequence of msg- representation	
recv	A list of message representations supported for receiving messages.	Mandatory	Sequence of msg- representation	

### 3.2 Function and Predicate Descriptions

The following tables define usage and semantics of the functions and the predicates that are part of the fipa-nas ontology.

The following terms are used to describe the functions of the fipa-nas domain:

- Function. This is the symbol that identifies the function in the ontology.
- Predicate. This is the symbol that identifies the predicate in the ontology.
- **Ontology**. This is the name of the ontology, whose domain of discourse includes the function or the predicate described in the table.
- Supported by. This is the type of agent that supports this function or predicate.
- **Description**. This is a natural language description of the semantics of the function or the predicate.
- **Domain**. This indicates the domain over which the function predicate is defined. The arguments passed to the function or predicate must belong to the set identified by the domain.
- **Range**. This indicates the range to which the function maps the symbols of the domain. The result of the function is a symbol belonging to the set identified by the range.
- Arity. This indicates the number of arguments that a function or a predicate takes. If a function or a predicate can take an arbitrary number of arguments, then its arity is undefined.

#### 3.2.1 Transport Selection

Predicate	transport-selection	
Ontology	fipa-nas	
Supported by	CA	
Description	•	rotocols that it is willing to use. The predicate is true, when the eter contain the transport protocol descriptions that the agent is cate is false
Domain	transports	
Arity	1	

#### 3.2.2 Message Encoding Selection

Predicate	msg-encoding-selection	
Ontology	fipa-nas	
Supported by	CA	
Description		encoding choices that it is willing to use. The predicate is true, oding parameter contain the message encoding choices that se, the predicate is false
Domain	msg-encoding	
Arity	1	

#### 3.2.3 Open Communication Channel

Function	open-comm-channel

Ontology	fipa-nas	
Supported by	CA	
Description	An agent can request that a CA open a communication channel. The communication channel description should contain enough information for a CA to be able to choose the right communication channel, that is, either the name parameter or the target-addr parameter must be present. The agent may also supply additional communication channel information by using the options parameter.	
Domain	comm-channel	
Range	The execution of this function results in a characteristic Therefore there is no range set.	ange of the state, but it has no explicit result.
Arity	1	

### 3.2.4 Close Communication Channel

Function	close-comm-channel	
Ontology	fipa-nas	
Supported by	CA	
Description	An agent can request that a CA close a communication channel. The communication channel description should contain enough information for a CA to be able to choose the rig communication channel, that is, either the name parameter or the target-addr parameter mube present.	ght
Domain	comm-channel	
Range	The execution of this function results in a change of the state, but it has no explicit result. Therefore there is no range set.	
Arity	1	

# 

### 3.2.5 Activate a Message Transport Protocol

Function	activate	
Ontology	fipa-nas	
Supported by	CA	
Description	protocol description should conta transport protocol. Additionally, the protocol connection should be ope	activate a Message Transport Protocol (MTP). The transport in enough information to allow the CA to identify the correct agent may supply address information to where the transport ned. It is possible to give the address of the gateway and/or the ne action is successful, the CA will return the object description
Domain	Sequence of transport-protoc	col
Range	transport-protocol	
Arity	1	

### 

### 3.2.6 Deactivate a Message Transport Protocol

Function	deactivate		
Ontology	fipa-nas		
Supported by	CA		
Description	An agent can request that a CA deactivate an MTP.		
Domain	transport-protocol		
Range	The execution of this function results in a change of the state, but it has no explicit result. Therefore there is no range set.		
Arity	1		

### 297 **3.2.7 Select a Message Transport Protocol**

Function	use	
Ontology	fipa-nas	
Supported by	CA	
Description	An CA can request another CA to select an MTP or message encoding for use between Agent Communication Channels (ACCs). The requesting CA shall provide enough information to establish a working MTP connection or message encoding. The direction of communication (either send, receive or both) and the list of choices must be present. The list of choices is an ordered list where the highest priority is the first item and the lowest priority is the last item in the list. The receiving CA shall select at most one choice for the proposed direction of communication (either send, receive or both)	
Domain	transports / msg-encoding	
Range	transport-selection / msg-	encoding-selection
Arity	1	

#### 298

299 300

301

302

### 3.3 Exceptions

The exceptions for the fipa-nas ontology follow the same form and rules as specified in [FIPA00023].

### 3.3.1 Not Understood Exception Predicates

Communicative Act Ontology	not-understood fipa-nas	
Predicate Symbol	Arguments	Description
unsupported-act	string	The receiving agent does not support the specific communicative act; the string identifies the unsupported communicative act.
unexpected-act	string	The receiving agent supports the specified communicative act, but it is out of context; the string identifies the unexpected communicative act.
unsupported-value	string	The receiving agent does not support the value of a message parameter; the string identifies the message parameter name.
unrecognised-value	string	The receiving agent cannot recognise the value of a message parameter; the string identifies the message parameter name.

### 303

304

#### 3.3.2 Refusal Exception Predicates

Communicative Act Ontology	refuse fipa-nas	
Predicate symbol	Arguments	Description
unauthorised		The sending agent is not authorised to perform the function.
unsupported-function	string	The receiving agent does not support the function; the string identifies the unsupported function name.
missing-argument	string	A mandatory function argument is missing; the string identifies the missing function argument name.

<sup>&</sup>lt;sup>5</sup> Where '/' is "exclusive or".

<sup>&</sup>lt;sup>6</sup> Where '/' is "exclusive or".

unexpected-argument	string	A mandatory function argument is present which is not required; the string identifies the function argument that is not expected.
unexpected-argument-count		The number of function arguments is incorrect.
missing-parameter	string string	A mandatory parameter is missing; the first string represents the object name and the second string represents the missing parameter name.
unexpected-parameter	string string	The receiving agent does not support the parameter; the first string represents the function name and the second string represents the unsupported parameter name.
unrecognised-parameter- value	string string	The receiving agent cannot recognise the value of a parameter; the first string represents the object name and the second string represents the parameter name of the unrecognised parameter value.
already-open	string	The specified communication channel is already open; the string identifies the communication channel.
not-open	string	The specified communication channel is not open; the string identifies the communication channel.
already-activated	string	The specified transport protocol is already activated; the string identifies the transport protocol.
not-active	string	The specified transport protocol is not active; the string identifies the transport protocol.
unrecognised-comm-channel	string	The specified communication channel is not recognised; the string identifies the communication channel.
unsupported-protocol	string	The specified transport protocol is not supported; the string identifies the transport protocol.

# 3.3.3 Failure Exception Propositions

305

Communicative Act Ontology	failure fipa-nas	
Predicate symbol	Arguments	Description
internal-error	string	An internal error occurred; the string identifies the internal error.
open-failed	string	The opening of a communication channel failed; the string identifies the failure reason.
transient-failed	string	The opening/closing of a communication channel or the activation/deactivation of a transport protocol failed; the string identifies the failure reason.
close-failed	string	The closing of a communication channel failed; the string identifies the failure reason.
activation-failed	string	The activation of a transport protocol failed; the string identifies the failure reason.
deactivation-failed	string	The deactivation of a transport protocol failed; the string identifies the failure reason.

310 311

312 313

314

315 316

317 318

319

320 321

322

323 324

325 326

327

328 329

330 331

332

333

334

335

336

337

338

339

340

341

342

343

344

345

346

347

348

349

### 4 Registration with the Directory Facilitator

In order for a CA and MA to advertise its willingness to provide its services to an agent domain, it must register with a DF (as described in [FIPA00023]. As part of this registration process, the following of constant values are introduced that universally identify the services the agent provides:

- The name parameter in service-description frame of a CA must be declared as a constant fipa-mts-control.
- The type parameter in service-description frame of a CA must be declared as a constant fipa-ca.
- The ontology parameter in service-description frame of a CA should be declared as a constant fipanas.
- The type parameter in service-description frame of a MA must be declared as a constant fipa-mts-monitor.
- The type parameter in service-description frame of a MA must be declared as a constant fipa-ma.
- The ontology parameter in service-description frame of a MA should be declared as a constant fipaqos.

Below is given an example content of a df-agent-description frame which provides both MA and CA functionality:

```
(df-agent-description
  :name
    (agent-identifier
      :name monitor&control_agent@iiop://foo.com/acc
      :addresses (sequence iiop://foo.com/acc))
  :protocols (set fipa-request fipa-propose)
  :ontology (set fipa-nas)
  :language (set fipa-sl)
  :services (set
    (service-description
      :name fipa-mts-control
      :type fipa-ca
      :ontology fipa-nas)
    (service-description
      :name fipa-mts-monitor
      :type fipa-ma
      :ontology fipa-qos))
  :ownership (set Sonera)))))
```

### 5 Examples

350

351

352 353 354

355

356

357

358

359

360

361

362

363

364

365

366

367

368

369

370

371

372

373 374

375

376

377

378

379

380

381

382 383

384 385

386

387 388

389

390

391

392

393

394

395

396

397

398

399

400

401

402

403

404

405

406

407

408

#### 5.1 Registration with a Directory Facilitator

A CA registers with a DF (see [FIPA00023]):

```
:sender
  (agent-identifier
    :name ca@foo.com
    :addresses (sequence http://foo.com/acc))
:receiver (set
  (agent-identifier
    :name df@foo.com
    :addresses (sequence http://foo.com/acc)))
:language fipa-sl
:protocol fipa-request
:ontology fipa-agent-management
:content "(
  (action
    (agent-identifier
      :name df@foo.com
      :addresses (sequence http://foo.com/acc))
    (register
      (df-agent-description
        :name
          (agent-identifier
            :name ca@foo.com
            :addresses (sequence http://foo.com/acc))
        :services (set
          (service-description
            :name fipa-mts-control
            :type fipa-ca
            :ontology (set fipa-nas)))))))))))
```

#### 2. An MA registers with a DF.

```
(request
 :sender
    (agent-identifier
      :name ma@foo.com
      :addresses (sequence http://foo.com/acc))
 :receiver (set
    (agent-identifier
      :name df@foo.com
      :addresses (sequence http://foo.com/acc)))
 :language fipa-sl
  :protocol fipa-request
 :ontology fipa-agent-management
 :content " (
    (action
      (agent-identifier
        :name df@foo.com
        :addresses (sequence http://foo.com/acc))
      (register
        (df-agent-description
          :name
            (agent-identifier
              :name ma@foo.com
              :addresses (sequence http://foo.com/acc))
          :services (set
```

416

417

418 419 420

421 422

423

424 425

426

427

428

429

430

431

432

433

434

435

436

437

438

439

440

441

442

443

444

445

### **5.2 Negotiating Message Transport Protocols**

This example shows a scenario, where an application agent requests the use of either the WAP MTP [FIPA00076] or a proprietary MTP (for example, x.uh.mdcp). The message flow of a successful negotiation is illustrated in *Figure 3*.

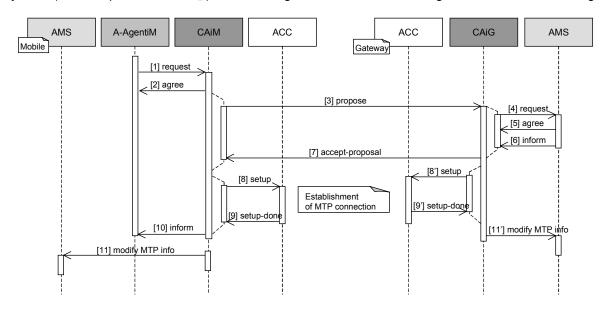


Figure 3: Flow of Message Transport Protocol Negotiation

1. Message 1 request: An application agent issues a request to the CA to activate either the fipa.mts.mtp.wap.std or x.uh.mdcp MTPs.

```
(request
 :sender
    (agent-identifier
      :name A-AgentiM@mobile.com7)
 :receiver (set
    (agent-identifier
       :name CaiM@mobile.com))
 :ontology fipa-nas
 :language fipa-sl
 :protocol fipa-request
 :content "(
    (action
      (agent-identifier
        :name CAiM@mobile.com)
      (activate (sequence
        (transport-protocol
          :name x.uh.mdcp)
        (transport-protocol
          :name fipa.mts.mtp.wap.std
          :dest-addr wap://gateway.com:1234/acc))))")
```

<sup>&</sup>lt;sup>7</sup> In all of the examples in this specification, the suffix of iM in an agent's name represents a mobile host, that is, an agent that is located on a mobile AP. Similarly, the suffix iG represents a gateway host and the suffix iF represents a fixed network host.

447

448

449 450

451

452

453

454

455

456

457

458

459

460

461

462

463

464

465

466

467

468

469

470

471 472

473

474 475

476 477

478 479

480 481

482

483

484

485

486 487

488

489

490 491 492

493

494 495 496

497 498

499 500

501

502

503

504

505

2. Message 2 agree: The CA agrees to activate an MTP. The decision to agree or disagree to activate an MTP might be based on the internal state of the CA (that is, the CA knows whether a requested MTP can be activated or not) or the CA might ask for an AP description from an AMS.

```
(agree
 :sender
    (agent-identifier
      :name CAiM@mobile.com)
 :receiver (set
    (agent-identifier
      :name A-AgentiM@mobile.com))
 :ontology fipa-nas
 :language fipa-sl
 :protocol fipa-request
 :content "(
    (action
      (agent-identifier
        :name CAiM@mobile.com)
     (activate (sequence
       (transport-protocol
         :name x.uh.mdcp)
       (transport-protocol
         :name fipa.mts.mtp.wap.std
         :dest-addr wap://gateway.com:1234/acc))))
   true))")
```

3. Message 3 propose: The CA in the mobile host proposes to its peer CA in the gateway host that either the fipa.mts.mtp.wap.std or x.uh.mdcp MTPs should be used in communication between the APs.

```
<?xml version="1.0"?>

<envelope>
  <params index="1">
    <to>
      <agent-identifier>
        <name>CAiG@gateway.com</name>
      </agent-identifier>
    </to>
      <agent-identifier>
        <name>CAiM@mobile.com</name>
      </agent-identifier>
    <acl-representation>fipa.acl.rep.string.std</acl-representation>
    <date>20000606T100900000</date>
 </params>
</envelope>
(propose
  :sender
    (agent-identifier
      :name CAiM@mobile.com)
  :receiver (set
    (agent-identifier
```

<sup>&</sup>lt;sup>8</sup> In most of the examples, the envelope part has been omitted for clarity.

```
506
                :name CAiG@gateway.com))
507
           :ontology fipa-nas
508
           :language fipa-sl
509
           :protocol fipa-propose
510
           :content "(
511
              (action
512
                (agent-identifier
513
                  :name CAiM@mobile.com)
514
515
                  (transports
516
                    :send (sequence
517
                      (transport-protocol
                        :name x.uh.mdcp)
518
519
                      (transport-protocol
                        :name fipa.mts.mtp.wap.std))
520
521
                    :recv (sequence
522
                      (transport-protocol
523
                        :name x.uh.mdcp)
524
                      (transport-protocol
525
                        :name fipa.mts.mtp.wap.std)))))
526
             true)")
527
```

529

530 531

532 533

534

535

536

537

538

539

540

541

542

543

544

545

546

547

548 549

550

551

552

553

554

555

556

557

558

559

560

561

562

563

564

565 566

567

568

4. Message 4 request, message 5 agree and message 6 inform: The CA in the gateway host requests the AP description from the local AMS (see [FIPA00023]) to determine whether the x.uh.mdcp or fipa.mts.mtp.wap.std MTPs are supported. The AMS informs the CA that both MTPs are supported and the CA decides to use fipa.mts.mtp.wap.std MTP based on the current QoS requirements of the MTC.

```
(request
  :sender
    (agent-identifier
      :name CAiG@gateway.com)
  :receiver (set
    (agent-identifier
      :name ams@gateway.com))
  :ontology fipa-agent-management
  :language fipa-sl
  :protocol fipa-request
  :content "(
    (action
      (agent-identifier
        :name ams@gateway.com)
      get-description))")
(agree
 :sender
    (agent-identifier
     :name ams@gateway.com)
  :receiver (set
    (agent-identifier
      :name CAiG@gateway.com))
  :ontology fipa-agent-management
  :language fipa-sl
  :protocol fipa-request
  :content "(
    (action
      (agent-identifier
        :name ams@gateway.com)
      get-description)
    true)")
(inform
 :sender
    (agent-identifier
```

603 604

605 606

607

608

609

610

611

612

613

614

615

616

617

618

619

620

621

622

623

624

625

626

627

628

629

630

631

```
569
                :name ams@gateway.com
570
                :addresses (sequence http://gateway.com/acc))
571
           :receiver (set
             (agent-identifier
572
573
                :name CAiG@gateway.com
574
                :addresses (sequence http://gateway.com/acc)))
575
           :ontology fipa-agent-management
576
           :language fipa-sl
           :protocol fipa-request
577
578
           :content "(
579
              (result
580
                (action
581
                  (agent-identifier :name ams@gateway.com)
582
                 get-description)
583
                (ap-description
584
                  :name sonera-platform
585
                  :transport-profile
586
                 (ap-transport-description
587
                   :available-mtps
588
                     (set
589
                       (mtp-description
590
                           :profile fipa.profile.mts.alpha
591
                           :mtp-name fipa.mts.mtp.iiop.std
592
                           :addresses (sequence iiop://gateway.com/acc))
593
                       (mtp-description
594
                           :profile fipa.profile.mts.beta
595
                           :mtp-name fipa.mts.mtp.wap.std
596
                           :addresses (sequence wap://gateway.com:1234/acc))
597
                       (mtp-description
598
                           :profile x.uh.profile
599
                           :mtp-name x.uh.mdcp
600
                           :addresses (set mdcp://gateway.com/acc)))))))))
601
```

5. Message 7 accept-proposal: The CA in the gateway host accepts the proposal to use the fipa.mts.mtp.wap.std MTP and sends the response to the CA in the mobile host informing it about the preferred MTP.

```
(accept-proposal
 :sender
    (agent-identifier
      :name CAiG@gateway.com)
 :receiver (set
    (agent-identifier
      :name CAiM@mobile.com))
 :ontology fipa-nas
 :language fipa-sl
 :protocol fipa-propose
 :content "(
    (action
      (agent-identifier
        :name CAiM@mobile.com)
      (use
        (transports
          :send (sequence
            (transport-protocol
              :name x.uh.mdcp)
            (transport-protocol
              :name fipa.mts.mtp.wap.std))
          :recv (sequence
            (transport-protocol
              :name x.uh.mdcp)
            (transport-protocol
              :name fipa.mts.mtp.wap.std)))))
```

642 643 644

645

646

647 648 649

650

651

652

653

654

655

656

657

658

659

660

661

662

663

664

665

666

667

668

669

670

671

672

673 674

675

676 677

678

679 680

681 682 683

684

```
632
              (transport-selection
633
                (transports
634
                  :send (sequence
                    (transport-protocol
635
636
                      :name fipa.mts.mtp.wap.std))
637
                  :recv (sequence
638
                    (transport-protocol
639
                      :name fipa.mts.mtp.wap.std)))))")
```

- 6. Messages 8 and 8' setup: The CAs request their respective ACCs to setup the fipa.mts.mtp.wap.std MTP. This is an implementation issue.
- 7. Message 9 and 9' setup-done: The ACCs inform their respective CAs that the fipa.mts.mtp.wap.std MTP has been established between the mobile host and the gateway host.
- 8. Message 10 inform: The CA informs the application agent that the MTC is established.

```
(inform
 :sender
    (agent-identifier
      :name CAiM@mobile.com)
 :receiver (set
    (agent-identifier
      :name A-AgentiM@mobile.com))
 :ontology fipa-nas
 :language fipa-sl
 :protocol fipa-request
 :content "(
    (result
      (action
        (agent-identifier
          :name CaiM@mobile.com)
      (activate (sequence
        (transport-protocol
          :name x.uh.mdcp)
        (transport-protocol
          :name fipa.mts.mtp.wap.std
          :dest-addr wap://gateway.com:1234/acc))))
    (transport-protocol
      :name fipa.mts.mtp.wap.std)))")
```

9. Message 11 and 11' set-description: CAiM (/CAiG) modifies the AP description to show that the fipa.mts.mtp.wap.std is now active.

#### 5.3 Negotiating Message Representations

This example shows a scenario where an application agent in a mobile host proposes to its peer application agent in a fixed host the use of the fipa.acl.rep.bitefficient.std representation of ACL [FIPA00069] for their communication. The message flow is illustrated in *Figure 4*.

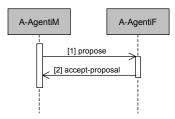


Figure 4: Flow of Message Representation Negotiation

686

687 688

689

690

691

692

693

694

695

696

697

698

699

700

701

702 703

704

705

706

707

708

709

710

711 712

713 714

715

716

717

718

719

720

721

722

723

724

725

726

727

728

729

730

731

732

733

734

735

736

737

738

739

740

741

1. Message 1 propose: The agent in the mobile host proposes the use of the fipa.acl.rep.bitefficient.std representation of ACL.

```
(propose
 :sender
    (agent-identifier
      :name A-AgentiM@mobile.com)
 :receiver (set
    (agent-identifier
      :name A-AgentiF@fixed.com))
 :ontology fipa-nas
 :language fipa-sl
 :protocol fipa-propose
 :content "(
    (action
      (agent-identifier
        :name A-AgentiM@mobile.com)
        (msg-rep-selection
          :send (sequence
            (msg-representation
              :name fipa.acl.rep.bitefficient.std))
          :recv (sequence
            (msg-representation
              :name fipa.acl.rep.bitefficient.std)))))
      true)")
```

2. Message 2 accept-proposal: The agent in the fixed host accepts the proposal.

```
(accept-proposal
 :sender
    (agent-identifier
     :name A-AgentiF@fixed.com)
 :receiver (set
    (agent-identifier
      :name A-AgentiM@mobile.com))
 :ontology fipa-nas
 :language fipa-sl
 :protocol fipa-propose
 :content "(
    (action
      (agent-identifier
         :name A-AgentiM@mobile.com)
      (use
        (msg-encoding
          :send (sequence
            (msg-representation :name fipa.acl.rep.bitefficient.std))
          :recv (sequence
            (msg-representation :name fipa.acl.rep.bitefficient.std)))))
    (msg-encoding-selection
       (msg-encoding
          :send (sequence
            (msg-representation :name fipa.acl.rep.bitefficient.std))
          :recv
            (sequence
              (msg-representation :name fipa.acl.rep.bitefficient.std))))))")
```

#### 6 Paramedic Scenario

This section illustrates some of the important issues of nomadic application support, using a paramedic application as an example.

#### 6.1 Overview

A paramedic team has several working environments:

- An emergency dispatch centre, which is covered by the hospital ATM network,
- A geographical area, which is wireless wide-area network (for example, GPRS), and,
- One or more hospitals, which are provided with a wireless local-area network.

When in transit, the paramedic computers are attached to docking stations residing in ambulances. At the dispatch centre, the docking stations are connected to the ATM network. The paramedic application comprises the following services:

- Retrieval of a patient's personal information, such as name, address, phone, and relatives,
- Retrieval of the patient's medical histories,
- Support for paramedic workers, and,
- Informing the hospital receiving the patient about the patient's current injury or illness and medical care given so far.

There are several application agents: Paramedic Support Agents (PSAs) working in the paramedic computers, Dispatching Support Agent (DSA) working at the dispatch centre system, and the Hospital First Aid Support Agent (HFASA) working at the hospital system.

The dispatch centre receives a call regarding a man who has severe chest pain; the symptom of an acute myocardial infarct. The caller identifies the man and gives his personal identification number to the dispatcher. The dispatcher alerts the paramedic team and informs the DSA about the address where the patient is located and his personal identification number. The DSA simultaneously informs the PSA about the address of the attack (and possibly some additional information about the environment of the heart attack) and queries the patient's medical history. Since the results of the query to a local hospital are received before the paramedic unit is dispatched, the DSA (in co-operation with the PSA) begins to load the patient's personal information and medical history into the paramedic computers. The medical history includes several items of text-based information. The transmission time to load the information via the ATM network to the paramedic computers (which are currently docked at the dispatch centre) is less than a second. Before the ambulance leaves the dispatch centre, the docking station is detached from the ATM network and is connected to the wireless wide-area network.

While the ambulance is approaching the location of the incident, the DSA receives more relevant results of the query of the medical histories such as the latest heart operation of the patient. The medical history comprises several parts of textual information and several images and the DSA begins loading the information. As the loading takes place when the ambulance is in motion, the DSA finds out that the quality of transport service is too low for loading some textual parts and any of the images of the medical history. It would take at least 40 minutes to download the images. Therefore, the DSA informs the PSA that images are not required for the paramedic unit. During downloading, the ambulance drives into a tunnel that causes the wireless link to be disconnected. After the tunnel, a CA re-establishes the connection and downloading continues.

At the scene, the ambulance is stationary and the quality of transmission service increases to a level at which the DSA is able to load the most relevant images (the ECGs) using an efficient compression method which is negotiated

between the DSA and the PSA to the paramedic computer. The paramedic team detaches the computers from the docking station and carries them to the patient.

The paramedic team realises that they need the assistance of a medical expert located at the university hospital to stabilise the patient's condition. Therefore, they attach electrodes to the patient and the PSA starts transmitting the data of measurement such as SpO2 (oxygen saturation), cardiac rhythm, ECG, end tidal CO2 and temperature to the hospital. After successfully stabilising the patient's condition, the paramedic team moves the patient to the ambulance and sets off for the hospital. As the quality of the transport service decreases because of the motion, the PSA finds out that not all the on-going measurement data can be transmitted on-line to the hospital. Therefore, the PSA decides to transmit the most relevant data (SpO2 and cardiac rhythm). The PSA stores the rest of the data (ECG, end tidal CO2 and temperature) into a cache of the paramedic computer.

After the ambulance arrives at the hospital, the patient is transferred immediately to an operating room. Simultaneously, the paramedic team connects their paramedic computer to the wireless LAN of the hospital and the PSA transmits (in co-operation with the HFASA) all the measurement data to the hospital's system. A surgeon retrieves and analyses the measurement data before surgery.

This example illustrates a future agent-based distributed system that offers its services at the best obtainable QoS in a wide variety of environments. A possible agent architecture is illustrated in *Figure 5* which refers to three separate APs: *Dispatch, Gateway* and *Paracom.* In addition, there are several hospital APs which are not illustrated.

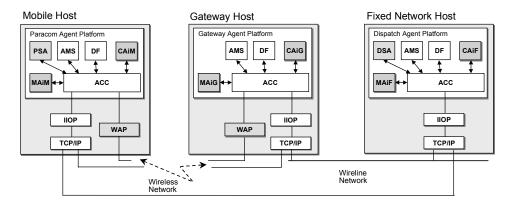


Figure 5: Paramedic Scenario Architecture

The agents in the scenario are:

- MAIM, MAIG and MAIF are MAs which monitor the quality of the communication service, and,
- CAiM, CAiG and CAiF are CAs which manage the establishment, teardown, suspension, activation, etc. of the
  connection between the PAs. The MA informs application agents about the status and changes of the network
  services.

When the mobile host is connected either to the ATM network or to the wireless LAN, the fipa.mts.mtp.iiop.std MTP is used directly between the *Paracom* AP and the *Dispatch* AP. When the mobile host is connected to the wireless WAN, all agent message communication takes place through the gateway host. The fipa.mts.mtp.wap.std MTP is primarily used between the *Paracom* AP and the *Gateway* AP. The fipa.mts.mtp.iiop.std MTP is used between the *Gateway* AP and the *Dispatch* AP.

#### 6.2 Seamless Roaming

The Seamless Roaming scenario describes the process, when the paramedic computer roams from the ATM network to the UMTS network. The scenario is split into following events:

- Disconnection and reconnection of MTCs,
- Negotiation of MTPs, and,
- Negotiation of message representations.

#### 6.2.1 Disconnection and Reconnection of an Message Transport Connection

The message exchange between the agents is illustrated in Figure 6.

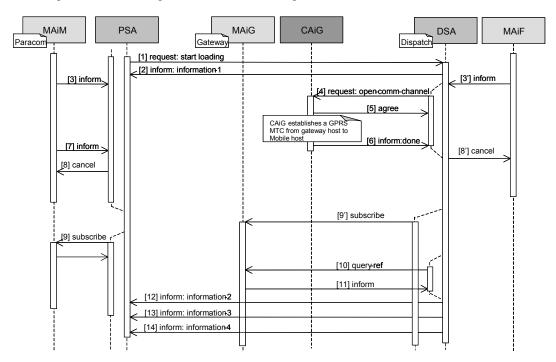


Figure 6: Disconnection and Reconnection of a Message Transport Connection

- 1. Message 1 request: The PSA starts loading data from the DSA by sending a request message. This message is application specific and thus not shown here.
- 2. Message 2 inform: The DSA starts sending information by first sending an inform message.
- 3. Messages 3 and 3' inform: MAiM (/MAiF) informs the PSA (/DSA) that the ATM connection has broken.

```
(inform
   :sender
      (agent-identifier
           :name MAiM@paracom.com)
   :receiver (set
      (agent-identifier
           :name PSA@paracom.com))
   :ontology fipa-nas
   :language fipa-sl
   :protocol fipa-subscribe
   :conversation-id subscription-3105
```

879

880

881

882

883

884

885

886

887

888

889

890

891

892

893

894

895

896 897

898 899

900

901

902

903

904

905

906

907

908

909

910

911

912

913

914

915

916

917

918

919 920 921

922 923

924

925

926

927

928 929

```
868
            :content "(
869
              (gos-information
870
                (comm-channel
871
                  :name ATM
872
                  :target-addr iiop://dispatch.com/acc)
873
874
                  :status disconnected)))")
875
876
```

4. Message 4 request: The DSA requests CAiG to open a wireless wide-area MTC.

```
(request
 :sender
    (agent-identifier
      :name DSA@dispatch.com)
 :receiver (set
    (agent-identifier
      :name CAiG@gateway.com))
 :ontology fipa-nas
 :language fipa-sl
 :protocol fipa-request
 :content "(
    (action
      (agent-identifier
        :name CAiG@gateway.com)
      (open-comm-channel
        (comm-channel
          :name GPRS
          :target-addr iiop://paramedic.com/acc)))")
```

5. Message 5 agree: CAiG agrees that it will try to open the GPRS connection.

```
(agree
 :sender
    (agent-identifier
     :name CAiG@gateway.com)
 :receiver (set
    (agent-identifier
      :name DSA@dispatch.com))
 :ontology fipa-nas
 :language fipa-sl
 :protocol fipa-request
 :content "(
    (action
      (agent-identifier
        :name CAiG@gateway.com)
      (open-comm-channel
        (comm-channel
          :name GPRS
          :target-addr iiop://paramedic.com/acc))))
   true)")
```

Next CAiG establishes a GPRS MTC from the gateway host to the mobile host (his is an implementation issue).

6. Message 6 inform: After successful establishment, CAiG informs the DSA.

```
(inform
  :sender
    (agent-identifier
      :name CAiG@gateway.com)
  :receiver (set
    (agent-identifier
      :name DSA@dispatch.com))
```

931

932

933

934

935

936

937

938

939 940

941 942

943

944 945

946

947

948

949

950

951

952

953

954

955

956

957

958

959

960 961

962 963

964

965

966

967 968

969

970

971

972

973

974 975

976

977

978

979

980

981

982

983

984 985

986 987 988

989

990

991

992

7. Message 7 inform: MAiM informs the PSA that a new MTC has been established

```
(inform
  :sender
    (agent-identifier
      :name MAiM@paracom.com)
  :receiver (set
    (agent-identifier
      :name PSA@paracom.com))
 :ontology fipa-nas
 :language fipa-sl
 :protocol fipa-subscribe
 :conversation-id subscription-3105
 :content "(
      (gos-information
        (comm-channel
          :name GPRS
          :target-addr wap://paramedic.com:1234/acc)
      (qos
        :status disconnected)))")
```

8. Message 8 and 8' cancel: The PSA (/DSA) cancels subscription notifications about the changes in the ATM MTC.

```
(cancel
 :sender
    (agent-identifier
      :name PSA@paracom.com)
 :receiver (set
    (agent-identifier
      :name MAiM@paracom.com))
 :ontology fipa-nas
 :language fipa-sl
 :protocol fipa-subscribe
 :content "(
    (iota ?x
      (exists ?y
        (and
          (qos-matches ?x
            (qos-information
              (comm-channel
                :name gprs
                :target-addr wap://paramedic.com:1234/acc)
              (qos :status ?y)))
          (or (= ?y connected) (= ?y disconnected))))))")
```

9. Message 9 and 9' subscribe: The DSA (/PSA) subscribes to MAiG (/MAiM) for notifications about the changes in the GPRS MTC.

```
(subscribe
    :sender
        (agent-identifier
            :name DSA@dispatch.com)
    :receiver (set
```

```
993
               (agent-identifier
994
                 :name MAiG@gateway.com))
995
             :ontology fipa-nas
996
             :language fipa-sl
997
             :protocol fipa-request
998
             :content "(
999
               (iota ?x
1000
                 (and
1001
                   (time-constraint (time-type :value every) (time-value :value 10 :unit s))
1002
                   (qos-matches ?x
1003
                      (qos-information
1004
                        (comm-channel
1005
                          :name gprs
1006
                          :target-addr iiop://paramedic.comm/acc))))))")
1007
1008
       10. Message 10 query-ref: The DSA requests current QoS of the GPRS MTC from Maig.
1009
1010
          (query-ref
1011
             :sender
1012
               (agent-identifier
1013
                 :name DSA@dispatch.com)
1014
             :receiver (set
1015
               (agent-identifier
1016
                 :name MAiG@gateway.com))
1017
             :ontology fipa-nas
1018
             :language fipa-sl
             :protocol fipa-query
1019
1020
            :content "(
1021
               (iota ?x
1022
                 (qos-information
1023
                   (comm-channel
1024
                      :name gprs)
1025
                   (qos
1026
                     :throughput ?x))))")
1027
1028
       11. Message 11 inform: MAiG informs the DSA the current QoS of the GPRS MTC.
1029
1030
          (inform
1031
            :sender
1032
               (agent-identifier
1033
                 :name MAiG@gateway.com)
1034
             :receiver (set
               (agent-identifier
1035
1036
                 :name DSA@dispatch.com))
1037
             :ontology fipa-nas
1038
             :language fipa-sl
1039
             :protocol fipa-query
            :content "(
1040
1041
               (= (iota ?x
                 (qos-information
1042
1043
                   (comm-channel
1044
                     :name gprs)
1045
                   (qos
1046
                     :throughput ?x)))
1047
               (rate-value
1048
                 :direction outbound
1049
                 :unit kbits/s
1050
                 :value 20))))")
1051
```

12. Messages 12, 13 and 14 inform: The DSA sends the rest of the requested information to the PSA.

1052

1055

1056 1057

1058

1059

1060

1061

1062 1063 1064

1065

1066 1067 1068

1069

1070

1071

1072

1073

1074

1075

1076

1077

1078

1079

1080

1081

1082

1083

1084

1085

1086

#### 6.2.2 Example Negotiation of a Message Transport Protocol

When the mobile host roams from the ATM network to the GPRS network – after the reconnection – the PSA receives the information from MAiM that the *Paracom* AP is now connected to the GPRS MTC. The PSA reasons that the fipa.mts.mtp.wap.std MTP is better in that environment and it requests the CAiM to establish this MTP between ACCiM and ACCiG. Also, CAiM proposes the establishment of this MTP to CAiG, which accepts the proposal, and they command their respective ACCs to set it up. As a last action, both CAiF and CAiG modify the AP descriptions of their APs. The message flow is illustrated in *Figure 7*.

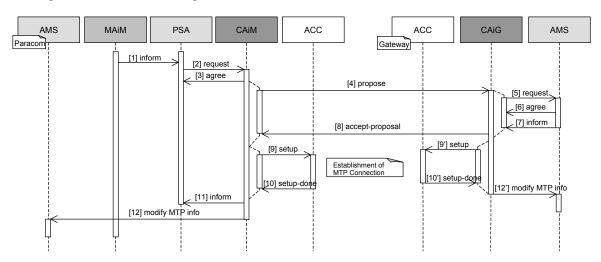


Figure 7: Example Negotiation of a Message Transport Protocol

1. Message 1 inform: MAiM informs the PSA that the Paracom AP is now connected to the GPRS network.

```
(inform
 :sender
    (agent-identifier
      :name MAiM@paracom.com)
 :receiver (set
    (agent-identifier
      :name PSA@paracom.com))
 :ontology fipa-nas
  :language fipa-sl
 :protocol fipa-subscribe
  :conversation-id subscription-3106
 :content "(
      (qos-information
        (comm-channel
          :name gprs
          :target-addr wap://paramedic.com:1234/acc)
        (qos
          :status connected)))")
```

1091

1092

1093

1094

1095

1096

1097

1098

1099

1100

1101

|102 |103

1104

1105

1106

1107

1108 1109

|110 |111

1112

1113

1114

1115

|116 |117

1118

1119

1120

1121

1122

1123

1124

|125 |126

1127

1128

1129

1130

1131

1132

1133

|134 |135

1136

|137 |138

1139 1140

1141

1142

1143

1144

1145

1146

1147

1148

1087 2. Message 2 request and message 3 agree: The PSA requests CAiM to establish the fipa.mts.mtp.wap.std MTP between ACCiM and ACCiG.

```
(request
 :sender
    (agent-identifier
      :name PSA@paracom.com)
 :receiver (set
    (agent-identifier
      :name CAiM@paracom.com))
 :ontology fipa-nas
 :language fipa-sl
 :protocol fipa-request
 :content "(
    (action
      (agent-identifier
        :name CAiM@paracom.com)
      (activate (sequence
        (transport-protocol
          :name fipa.mts.mtp.wap.std
          :gw-addr wap://gateway.com:1234/acc)))))")
```

3. Message 4 propose: CAiM sends a propose message to the CAiG.

```
(propose
 :sender
    (agent-identifier
      :name CAiM@paracom.com)
 :receiver (set
    (agent-identifier
      :name CAiG@gateway.com))
 :ontology fipa-nas
 :language fipa-sl
 :protocol fipa-propose
 :content "(
    (action
      (agent-identifier
        :name CAiM@paracom.com)
        (transports
          :send (sequence
            (transport-protocol
              :name fipa.mts.mtp.wap.std))
          :recv (sequence
            (transport-protocol
              :name fipa.mts.mtp.wap.std)))))
   true)")
```

- 4. Message 5 request, message 6 agree and message 7 inform: CAiG requests the local AP description to find out if the fipa.mts.mtp.wap.std MTP is supported (see [FIPA00023]).
- 5. Message (8) accept-proposal: CAiG accepts CAiM's proposal to use the fipa.mts.mtp.wap.std MTP.

```
(accept-proposal
    :sender
        (agent-identifier
            :name CAiG@gateway.com)
    :receiver (set
        (agent-identifier
            :name CAiM@paracom.com))
    :ontology fipa-nas
    :language fipa-sl
```

1150

1151

1152

1153

1154

1155

1156

1157

1158

1159

1160

|161 |162

1163 1164

1165 1166

|167 |168

1169

1170

1171

1172

1173

1174

1175

1176

1177

1178

1179

1180

1181

1182

1183

1184

1185

1186

1187

1188

1189 1190

1191

1192

1193

1194

1195

1196

1197

- 6. Messages 9 and 9' setup and messages 10 and 10' setup-done: CAiM (CAiG) commands ACCiM (ACCiG) to setup the fipa.mts.mtp.wap.std MTP. As this is intra-platform communication between CAiM (CAiG) and ACCiM (ACCiG), this is an implementation issue.
- 7. Message 11 inform: CAiM returns the result to the PSA.

```
(inform
 :sender
    (agent-identifier
      :name CAiM@paracom.com)
  :receiver (set
    (agent-identifier
      :name PSA@paracom.com))
  :ontology fipa-nas
  :language fipa-sl
 :protocol fipa-request
 :content "(
    (result
      (action
        (agent-identifier :name CAiM@paracom.com)
        (activate
          (sequence
            (transport-protocol
               :name fipa.mts.mtp.wap.std
               :gw-addr wap://gateway.com:1234/acc))))
    (transport-protocol
      :name fipa.mts.mtp.wap.std :gw-addr wap://gateway.com:1234/acc)))")
```

8. Message 12 and 12' set-description: CAiM (CAiG) modifies the AP description to show that the fipa.mts.mtp.wap.std is now active.

#### 6.2.3 Example Negotiation of a Message Representation

MAiM informs the PSA that the quality of the message transport connection has dropped significantly. The PSA reasons that the ACL representation needs to be changed to fipa.acl.rep.bitefficient.std and it proposes that to the DSA. The DSA accepts the PSA's proposal. The message flow is illustrated in *Figure 11*.

|198 |199 |200

1201 1202

1203 1204

1205

1206

1207

1208

1209

1210

1211

1212

1213

1214

1215

1216

1217

1218

1219 1220 1221

1222

1223 1224

1225

1226

1227

1228

1229

1230

1231

1232

1233

1234

1235

1236

1237

1238 1239

1240

1241

1242

1243 1244

1245

1246

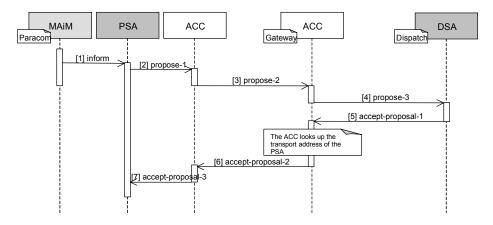


Figure 11: Example Negotiation of a Message Representation

Message 1 inform: The MA informs the PSA that the outbound throughput has changed.

```
(inform
 :sender
    (agent-identifier
      :name MAiM@paracom.com)
 :receiver (set
    (agent-identifier
      :name PSA@paracom.com))
 :ontology fipa-nas
 :language fipa-sl
 :protocol fipa-subscribe
 :conversation-id subscription-3106
 :content "(
    (qos-information
      (comm-channel name gprs)
      (qos :throughput
        (rate-value :unit Kbits/s :direction Outbound :value 0.96))))")
```

2. Message 2 propose-1: Based on the new throughput value, the PSA decides to change to the message representation.

```
(propose
 :sender
    (agent-identifier
      :name PSA@paracom.com)
 :receiver (set
    (agent-identifier
      :name DSA@dispatch.com))
 :ontology fipa-nas
 :language fipa-sl
 :protocol fipa-propose
 :content "(
    (action
      (agent-identifier
        :name PSA@paracom.com)
        (msg-encoding
          :send (sequence
            (msg-representation
              :name fipa.acl.rep.bitefficient.std))
          :recv (sequence
            (msg-representation
              :name fipa.acl.rep.bitefficient.std))))
   true)")
```

3. Message 3 propose-2: The ACC at the mobile host forwards the same message to the ACC at the gateway host.

1249

1253

1279 1280

1281

1282

1284

4. Message 4 propose-3: The ACC at the gateway host forwards the same message to the PSA.

1251 1252

5. Message 5 accept-proposal-1: The PSA accepts the proposal and sends a message back to the DSA.

```
1254
          (accept-proposal
1255
            :sender
1256
              (agent-identifier
1257
                :name DSA@dispatch.com)
1258
            :receiver (set
1259
              (agent-identifier
1260
                :name PSA@paracom.com))
1261
            :ontology fipa-nas
1262
            :language fipa-sl
1263
            :protocol fipa-propose
1264
            :content "(
1265
              (action
1266
                (agent-identifier :name PSA@paracom.com)
1267
                (use
1268
                  (msg-encoding
1269
                    :send (sequence
1270
                       (msg-representation :name fipa.acl.rep.bitefficient.std))
1271
                    :recv (sequence
1272
                       (msg-representation :name fipa.acl.rep.bitefficient.std))))
1273
              (msg-encoding-selection
1274
                (msg-encoding
1275
                  :send (sequence
1276
                     (msg-representation :name fipa.acl.rep.bitefficient.std))
1277
                  :recv (sequence
1278
                    (msg-representation :name fipa.acl.rep.bitefficient.std)))))")
```

- 6. Message 6 accept-proposal-2: The ACC at the gateway host forwards same message to the ACC at the mobile host.
- 7. Message 7 accept-proposal-3: The ACC at the mobile host delivers the same message to the PSA.

1285	7 Refere	ences
1286 1287	[FIPA00023]	FIPA Agent Management Specification. Foundation for Intelligent Physical Agents, 2000. http://www.fipa.org/specs/fipa00023/
1288 1289	[FIPA00036]	FIPA Propose Interaction Protocol Specification. Foundation for Intelligent Physical Agents, 2000. http://www.fipa.org/specs/fipa00036/
1290 1291 1292	[FIPA00069]	FIPA ACL Message Representation in Bit-Efficient Encoding Specification. Foundation for Intelligent Physical Agents, 2000.  http://www.fipa.org/specs/fipa00069/
1293 1294 1295	[FIPA00075]	FIPA Agent Message Transport Protocol for IIOP Specification. Foundation for Intelligent Physical Agents, 2000.  http://www.fipa.org/specs/fipa00075/
1296 1297	[FIPA00076]	FIPA Agent Message Transport Protocol for WAP Specification. Foundation for Intelligent Physical Agents, 2000.
1298 1299	[FIPA00094]	FIPA Quality of Service Specification. Foundation for Intelligent Physical Agents, 2000. http://www.fipa.org/specs/fipa00094/
1300 1301 1302 1303	[ITUE800]	Recommendation E.800 - Telephone Network and ISDN, Quality of Service, Network Management and Traffic Engineering, Terms and Definitions Related to Quality of Service and Network Performance Including Dependability. International Telecommunication Union, International Telecommunication Union, 1995.
1304 1305 1306	[ITUX135]	Recommendation X.135 - Speed of Service (delay and throughput), Performance Values for Public Data Networks when Providing Packet-Switched Services. International Telegraph and Telephone Consultative Committee, 1993.
1307 1308 1309	[WAP99]	Wireless Application Protocol Specification Version 1.2. WAP Forum, 1999. http://www.wapforum.org/what/technical.htm

1358

1359

1360

Page 8, lines 285-288:

Page 8, lines 289-292:

Page 8, lines 293-297:

# 8 Informative Annex A — ChangeLog

1311	8.1 2001/10/17 - version	n E by TC Gateways
1312 1313	Page 8, lines 290-291:	Added a new frame subscription-identifier which is used to map subscriptions and subsequent cancel by the subscribe-notification and
1314		cancel-notification functions
1315	Page 12, lines 340-341:	Replaced predicate qos-notification with function subscribe-notification;
1316	1 ago 12, mios o 10 o 11.	the qos-notification predicate was used as content for subscribe act, which
1317		is not used in this specification anymore, thus there is no need for this predicate, and,
1318		the subscribe-notification function replaces the subscribe act (in this spec),
1319		that is, it is used to subscribe changes in QoS
1320	Page 12, lines 341-342:	Added new function cancel-notification which replaces the cancel act (in this
1321		spec), that is, it is used to cancel previously subscribed notification(s)
1322	Page 13, lines 346-347:	Added sentence describing the return value of the function
1323	Page 14, lines 364-365:	Added a new refuse reason which is needed by the cancel-notification function
1324	Page 15, line 398:	Removed fipa-subscribe protocol from advertised protocols
1325	Pages 22-27, lines 799-1014:	"Message Exchange over WAP MTP" section removed because: (1) the example uses
1326		dynamic registration, and, (2) the functionality can be better implemented using FIPA
1327		messaging interoperability specification and FIPA message buffering specification
1328	Page 30, lines 1117-1119:	Figure 9 updated
1329	Page 30, lines 1127-1145:	Example ACL message updated to follow new subscription method
1330	Page 32, line 1216-1234:	Example ACL message updated to follow new subscription method
1331	Page 32, lines 1236-1268:	The cancel method replaced with the new one which includes replacing the cancel
1332	B 04 " 4000 4000	ACL message with request, agree and inform messages (fipa-request)
1333	Page 34: lines 1268-1290:	The subscribe method replaced with the new one which includes replacing the
1334		subscribe ACL message with request, agree and inform messages (fipa-
1335	Dana 04 lina 1000:	request)
1336	Page 34, line 1290:	Updated message number
1337 1338	Page 34, line 1310: Pages 34-35, lines 1312-1332:	Updated message number  Example ACL message updated to follow new subscription method
1339	Page 35, line 1334:	Updated message updated to follow new subscription method
1340	Page 35, lines 1350-1368:	Example ACL message updated to follow new subscription method
1341	Page 38, lines 1496-1534:	Example ACL message updated to follow new subscription method
1342	Page 41, lines 1599-1600:	Removed reference to fipa-subscribe [FIPA00035]
1343	1 age 11, iii.ee 1000 1000.	riometed release to ripa susperise [i ii rioccoo]
1344	8.2 2002/09/13 - version	n F by TC X2S
1345	Entire document:	Changed all ontology terms to lowercase
1346	Entire document:	Ontology name changed from FIPA-Nomadic-Application to fipa-nas
1347	Entire document:	Examples updated according to other modifications
1348	Page 1, lines 102-103:	Removed reference to QoS ontology from the list of specification contents
1349	Page 1, lines 105–107:	Removed reference to WAP MTP and added references to bit-efficient message
1350		envelope and to QoS ontology specifications
1351	Page 2, lines 133–139:	Removed paragraph about WAP MTP
1352	Page 2, lines 160–161:	Removed reference to QoS ontology
1353	Page 5, lines 266–268:	Removed the gos frame (moved to [FIPA00094])
1354	Page 6, lines 269–272:	Removed the rate-value frame (moved to [FIPA00094])
1355	Page 7, lines 273–276:	Removed the time-value frame (moved to [FIPA00094])
1356	Page 7, lines 277–280:	Removed the probability-value frame (moved to [FIPA00094])
1357	Page 8, lines 281–284:	Removed the change-constraint frame (moved to [FIPA00094])

Removed the time-constraint frame (moved to [FIPA00094]) Removed the subscription-id frame (moved to [FIPA00094])

Removed the comm-channel frame (moved to [FIPA00094])

1361	Page 9, lines 297-300:	Removed the transport-protocol frame (moved to [FIPA00094])
1362	Page 11, lines 340-341:	Removed the qos-information predicate (moved to [FIPA00094])
1363	Page 11, line 340:	Added a transport-selection predicate
1364	Page 11, line 340:	Added an msg-encoding-selection predicate
1365	Page 12, lines 343-344:	Removed the subscribe-notification function (moved to [FIPA00094])
1366	Page 13, lines 345-346:	Removed the cancel-notification function (moved to [FIPA00094])
1367	Page 14, lines 362-364:	Replaced the reference to the fipa-agent-management not-understood
1368		exception predicates with actual predicates
1369	Page 15, lines 366-368:	Replaced the reference to the fipa-agent-management refusal exception
1370		propositions with the actual propositions
1371		
1372	8.3 2002/11/01 - vers	ion G by TC X2S
_		•
1373 1374	Entire document:	Updated subscription examples to use fipa-subscribe protocol
1375	8.4 2002/12/03 - vers	ion H by FIPA Architecture Board
1376	Entire document:	Promoted to Standard status