# FOUNDATION FOR INTELLIGENT PHYSICAL AGENTS

# FIPA Device Ontology Specification

Document title	FIPA Device Ontology Specification				
Document number	CO0091D Document source FIPA TC Gateways				
Document status	Experimental	Date of this status	2002/11/01		
Supersedes	None				
Contact	fab@fipa.org				
Change history	See Informative Annex D — ChangeLog				

© 1996-2002 Foundation for Intelligent Physical Agents

http://www.fipa.org/

Geneva, Switzerland

#### **Notice**

Use of the technologies described in this specification may infringe patents, copyrights or other intellectual property rights of FIPA Members and non-members. Nothing in this specification should be construed as granting permission to use any of the technologies described. Anyone planning to make use of technology covered by the intellectual property rights of others should first obtain permission from the holder(s) of the rights. FIPA strongly encourages anyone implementing any part of this specification to determine first whether part(s) sought to be implemented are covered by the intellectual property of others, and, if so, to obtain appropriate licenses or other permission from the holder(s) of such intellectual property prior to implementation. This specification is subject to change without notice. Neither FIPA nor any of its Members accept any responsibility whatsoever for damages or liability, direct or consequential, which may result from the use of this specification.

#### Foreword

- 22 The Foundation for Intelligent Physical Agents (FIPA) is an international organization that is dedicated to promoting the
- 23 industry of intelligent agents by openly developing specifications supporting interoperability among agents and agent-
- 24 based applications. This occurs through open collaboration among its member organizations, which are companies and
- 25 universities that are active in the field of agents. FIPA makes the results of its activities available to all interested parties
- and intends to contribute its results to the appropriate formal standards bodies where appropriate.
- 27 The members of FIPA are individually and collectively committed to open competition in the development of agent-
- 28 based applications, services and equipment. Membership in FIPA is open to any corporation and individual firm,
- 29 partnership, governmental body or international organization without restriction. In particular, members are not bound to
- 30 implement or use specific agent-based standards, recommendations and FIPA specifications by virtue of their
- 31 participation in FIPA.
- 32 The FIPA specifications are developed through direct involvement of the FIPA membership. The status of a
- 33 specification can be either Preliminary, Experimental, Standard, Deprecated or Obsolete. More detail about the process
- of specification may be found in the FIPA Document Policy [f-out-00000] and the FIPA Specifications Policy [f-out-
- 35 00003]. A complete overview of the FIPA specifications and their current status may be found on the FIPA Web site.
- 36 FIPA is a non-profit association registered in Geneva, Switzerland. As of June 2002, the 56 members of FIPA
- 37 represented many countries worldwide. Further information about FIPA as an organization, membership information,
- 38 FIPA specifications and upcoming meetings may be found on the FIPA Web site at http://www.fipa.org/.

#### Contents

40	1	Scope		1
41	2	Overvie	W	2
42	3	Device	Ontology	3
43	3	3.1 Ob	ect Descriptions	3
44		3.1.1	Relationships between Frames	4
45		3.1.2	Device Description	5
46		3.1.3	Product Info Description	5
47		3.1.4	Hardware Description	6
48		3.1.5	Connection Type Description	6
49		3.1.6	User Interface Description	
50		3.1.7	Screen Description	7
51		3.1.8	Resolution Description	8
52		3.1.9	Memory Description	
53		3.1.10	Memory Type Description	8
54		3.1.11	Software Properties Description	
55	3	3.2 Fur	nction Descriptions	
56		3.2.1	Request Device Information	9
57	3	3.3 Exc	ceptions	
58		3.3.1	Not Understood Exception Propositions	
59		3.3.2	Refusal Exception Propositions	
60		3.3.3	Failure Exception Propositions	10
61	4		Ces	
62	5		tive Annex A — Profile of a Hypothetical Smart Phone	
63	5	5.1 Pro	file Description	
64		5.1.1	SmartPhone xyz	
65	6		tive Annex B — Examples	
66	6		ntent Adaptation I	
67	6		ntent Adaptation II	
68	_		ntent Adaptation III	
69	6		vice Advertisement and Software Updates	
70	7		tive Annex C — Usage of FIPA Device Ontology through CC/PP	
71	8	Informa	tive Annex D — ChangeLog	22
72	8	3.1 200	02/11/01 – version D by TC X2S	22

## 1 Scope

74 75

76

77 78

79

80 81 This document deals with the definition of an ontology for devices. It contains specifications for:

• Defining the properties of devices.

Additionally, it provides an example to illustrate the usage of the ontology via a profile of a hypothetical smart phone, an example of using the ontology through CC/PP and other informative examples.

#### 2 Overview

The capabilities of different devices are best expressed using some ontology, against which the profiles of those devices are validated. This document contains specifications for a device ontology.

Provided that two devices D1 and D2 have a connection, they may exchange device profiles (either directly or through a brokering agency) and acquire a list of services provided by the other device. The list of services may include both hardware and software services, for example: a software component that provides access to a hardware component of the device (such as microphone, headset or GPS service). The profile needs to support the identification of services for various input and output capabilities, such as audio input and output. An informative example of a profile for a hypothetical device is given in Section 5.

The fipa-device ontology can be used by agents when communicating about devices. Agents pass profiles of devices to each other and validate them against the fipa-device ontology. The profiles come in handy for example in a situation where memory- or processing-intensive actions take place; agent A1 can ask agent A2 whether device D has enough capabilities to handle some task A1 has in mind. Section 6 gives a set of informative examples showing how profiles based on fipa-device ontology can be exploited.

Related work is done both in W3C [CC/PP] and WAP Forum [UAProf]. There is an overlap between the definitions found in those documents and this specification. However, direct references to those specifications are not used here. That is because, unlike the ontology presented in this specification, they rely on specific frameworks and languages, namely RDF and XML. Section 7 gives an informative example on how to use the fipa-device ontology via CC/PP descriptions.

## 3 Device Ontology

#### 3.1 Object Descriptions

This section describes a set of frames that represent the classes of objects in the domain of discourse within the framework of the fipa-device ontology.

The following terms are used to describe the objects of the domain:

110 111

105

106

• Frame. This is the mandatory name of this entity that must be used to represent each instance of this class.

112113114

• Ontology. This is the name of the ontology, whose domain of discourse includes the parameters described in the table

115 116

• Parameter. This is the mandatory name of a parameter of this frame.

117118

• **Description**. This is a natural language description of the semantics of each parameter.

119 120

• Presence. This indicates whether each parameter is mandatory or optional.

121 122

• **Type**. This is the type of the values of the parameter: Integer, Word, String, URL, Term, Set or Sequence.

123 124

• Reserved Values. This is a list of FIPA-defined constants that can assume values for this parameter.

#### 3.1.1 Relationships between Frames

127

128

129

130 131

132

Figure 1 depicts the frames used in this ontology with associations among them.

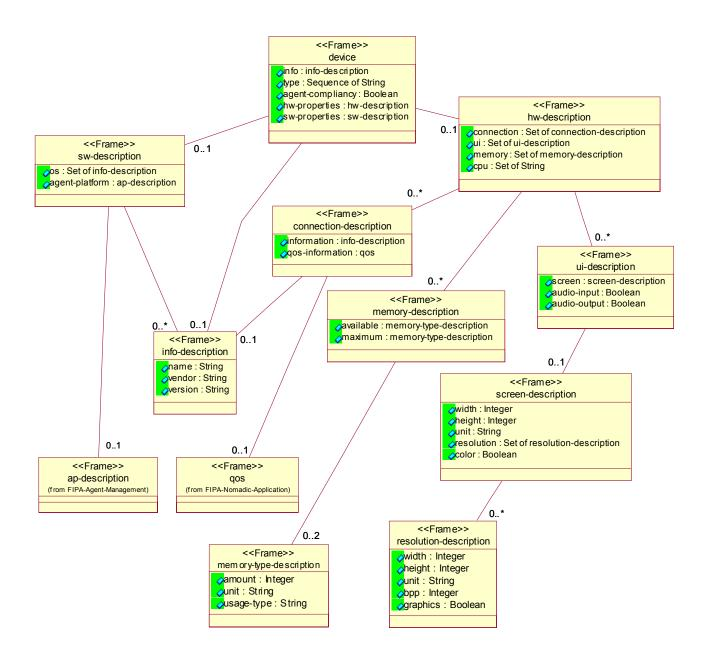


Figure 1: Relationships between Frames in the fipa-device Ontology

#### 3.1.2 Device Description

This type of object represents the description that can be used to define the device with its most general properties.

Frame Ontology	device fipa-device	]		
Parameter	Description	Presence	Туре	Reserved Values
info	General information for the device.	Mandatory	info-description	
type	The type(s) of the device. General type(s) of devices like 3G phones, PDA's etc. To be used as a sequence from general to more specific types.	Optional	Sequence of string	
agent- compliancy	Capability to host a FIPA-agent platform or participate in a distributed one.	Optional	boolean	true false
hw-properties	List of properties describing the hardware features of the device in question.	Optional	hw-description	
sw-properties	List of properties describing the software features of the device in question.	Optional	sw-description	

# 136137

138

139

133

134

135

#### 3.1.3 Product Info Description

This type of object represents the description that can be used to define the name, vendor and version of some product.

Frame Ontology	info-description fipa-device			
Parameter	Description	Presence <sup>1</sup>	Туре	Reserved Values
name	The name of the product in question.	Optional	string	
vendor	The vendor of the product in question.	Optional	string	
version	The version of the product in question.	Optional	string	

<sup>140</sup> 

<sup>&</sup>lt;sup>1</sup> While all of these parameters are optional, a valid info-description object will contain at least one parameter.

#### 3.1.4 Hardware Description

This type of object represents the description that can be used to define the hardware capabilities of a given device.

Frame Ontology	hw-description fipa-device			
Parameter	Description	Presence <sup>2</sup>	Туре	Reserved Values
connection	The type of the connection the device uses.	Optional	Set of connection-description	
ui	List of the user interfaces that the device offers.	Optional	Set of ui- description	
memory	The amount of memory that the device has.	Optional	Set of memory- description	
cpu	The type of the central processing unit that the device has.	Optional	Set of String	

144

145

146 147 148

141

142

143

#### 3.1.5 Connection Type Description

This type of object represents the description that can be used to define the connection-related details of a given device

Frame Ontology	connection-description fipa-device			
Parameter	Description	Presence <sup>3</sup>	Туре	Reserved Values
information	General information for the connection.	Optional	info-description	
qos- information	Detailed information about the Quality of Service of this connection type	Optional	qos <sup>4</sup>	

 $<sup>^{2}</sup>$  While all of these parameters are optional, a valid hw-properties object will contain at least one parameter.

<sup>&</sup>lt;sup>3</sup> While all of these parameters are optional, a valid connection-description object will contain at least one parameter.

<sup>&</sup>lt;sup>4</sup> The frame for gos is found in [FIPA00014].

#### 3.1.6 User Interface Description

This type of object represents the description that can be used to define the user interface(s) of a given device.

Frame Ontology	ui-description fipa-device			
Parameter	Description	Presence <sup>5</sup>	Туре	Reserved Values
screen	Information characterizing the screen of the device.	Optional	screen- description	
audio-input	Specifies whether the device in question is capable of receiving audio input.	Optional	boolean	true false
audio-output	Specifies whether the device in question is capable of producing audio output.	Optional	boolean	true false

153

154

155

156

150

151

152

#### 3.1.7 Screen Description

This type of object represents the description that can be used to define the screen of a given device.

Frame Ontology	screen-description fipa-device			
Parameter	Description	Presence <sup>6</sup>	Туре	Reserved Values
width	The width of the screen. This value must be positive.	Optional	integer	
height	The height of the screen. This value must be positive.	Optional	integer	
unit	The unit for the width and height parameters of this frame.	Optional	string	mm cm inch
resolution	The resolution description for the screen.	Optional	Set of resolution-description	
color	Has the value true if the device has a color screen; false if it has a monochrome screen.	Optional	boolean	true false

 $<sup>^{5}</sup>$  While all of these parameters are optional, a valid ui-description object will contain at least one parameter.

<sup>&</sup>lt;sup>6</sup> While all of these parameters are optional, a valid user-interface object will contain at least one parameter.

 $<sup>^{8}</sup>$  While all of these parameters are optional, a valid user-interface object will contain at least one parameter.

#### 3.1.8 Resolution Description

158 159

160

161

162

163

164

165

166

167 168

169

170

This type of object represents the description that can be used to define the resolution details of a given display.

Frame Ontology	resolution-description fipa-device			
Parameter	Description	Presence <sup>8</sup>	Туре	Reserved Values
width	Number of resolution units horizontally. This value must be positive.	Optional	integer	
height	Number of resolution units vertically. This value must be positive.	Optional	integer	
unit	The unit for the resolution.	Optional	string	pixels characters
bpp	Bits per pixel.	Optional	integer	
graphics	Has the value true if the device is capable of displaying graphics; false if the device is capable of displaying only characters.	Optional	boolean	true false

#### 3.1.9 Memory Description

This type of object represents the description that can be used to define the maximum memory of a given device, as well as the memory available at the time of query.

Frame Ontology	memory-description fipa-device			
Parameter	Description	Presence <sup>9</sup>	Туре	Reserved Values
available	The amount of memory available.	Optional	memory-type- description	
maximum	The maximum amount of memory.	Optional	memory-type- description	

#### 3.1.10 Memory Type Description

This type of object represents the description that can be used to define the amount, unit, and usage type of some memory.

Frame Ontology	memory-type-description fipa-device			
Parameter	Description	Presence <sup>10</sup>	Туре	Reserved Values
amount	The amount of memory. This value must not be negative.	Optional	integer	
unit	The unit used to express the amount of memory.	Optional	string	B KB MB
usage-type	The usage type of the memory. Either application, storage, or both.	Optional	Set of string	application storage

<sup>&</sup>lt;sup>9</sup> While all of these parameters are optional, a valid memory-description object will contain at least one parameter.

 $<sup>^{10}</sup>$  While all of these parameters are optional, a valid  ${\tt user-interface}$  object will contain at least one parameter.

#### 3.1.11 Software Properties Description

This type of object represents the description that can be used to define the software capabilities of a given device.

Frame Ontology	sw-description fipa-device			
Parameter	Description	Presence <sup>11</sup>	Туре	Reserved Values
os	Details of the operating system that the device has.	Optional	Set of info- description	
agent- platform	Description of the agent platform the device in question has. Can be used only if agent-compliancy of device level is either true or unspecified.	Optional	Set of ap- description <sup>12</sup>	

#### 175

176

177 178 179

180 181

182 183

184

185 186

187 188

189

192

193

194 195 196

197

172

173

174

#### 3.2 Function Descriptions

The following tables define usage and semantics of the functions that are part of the fipa-device ontology.

The following terms are used to describe the functions of the fipa-device domain:

- Function. This is the symbol that identifies the function in the ontology.
- Ontology. This is the name of the ontology, whose domain of discourse includes the function described in the table.
- **Supported by**. This is the type of agent that supports this function.
- **Description**. This is a natural language description of the semantics of the function.

190 • **Dor** 191 beld

- **Domain**. This indicates the domain over which the function is defined. The arguments passed to the function must belong to the set identified by the domain.
- **Range**. This indicates the range to which the function maps the symbols of the domain. The result of the function is a symbol belonging to the set identified by the range.
- **Arity**. This indicates the number of arguments that a function takes. If a function can take an arbitrary number of arguments, then its arity is undefined.

# 198199

#### 3.2.1 Request Device Information

Function	device-information	
Ontology	fipa-device	
Description	An agent can make a query in orde	er to request the device information.
Domain	None	
Range	device	
Arity	0	

#### 200

#### 3.3 Exceptions

The exceptions for the fipa-device ontology follow the same form and rules as specified in [FIPA00023].

<sup>202203</sup> 

<sup>&</sup>quot;While all of these parameters are optional, a valid sw-properties object will contain at least one parameter.

<sup>&</sup>lt;sup>12</sup> The frame for ap-description is found in [FIPA00023].

#### 3.3.1 Not Understood Exception Propositions

The same set of not understood exception propositions as in the fipa-agent-management ontology is used in the fipa-device ontology (see [FIPA00023]).

#### 3.3.2 Refusal Exception Propositions

The same set of refusal exception propositions as defined in the fipa-agent-management ontology is used in fipa-device ontology (see [FIPA00023]).

#### 3.3.3 Failure Exception Propositions

Communicative Act Ontology	failure fipa-agent-management	
Predicate symbol	Arguments	Description
internal-error	string	See [FIPA00023]
not-available	string	Getting the device information failed; the string identifies the failure reason.

#### References 4 214 215 [CC/PP] Composite Capabilities/Preference Profiles, World Wide Web Consortium, 2001. 216 http://www.w3.org/Mobile/CCPP/ 217 [FIPA00014] FIPA Nomadic Application Support Specification. Foundation for Intelligent Physical Agents, 2000. 218 http://www.fipa.org/specs/fipa00014/ FIPA Agent Management Specification. Foundation for Intelligent Physical Agents, 2000. 219 [FIPA00023] 220 http://www.fipa.org/specs/fipa00023/ 221 [UAProf] User Agent Profile Specification. Wireless Application Protocol Forum, 1999. 222 http://www.wapforum.org/ 223

## 5 Informative Annex A — Profile of a Hypothetical Smart Phone

#### 5.1 Profile Description

This section describes a profile that represents the hypothetical smart phone. The validation of this profile is based on the fipa-device ontology.

227228229

224

225226

The following terms are used to describe the objects of the domain:

230

• **Profile**. This is the mandatory name of this entity that must be used to represent each instance of this class.

231232233

• Ontology. This is the name of the ontology, whose domain of discourse includes the parameters described in the table.

234 235

• Parameter. This is the mandatory name of a parameter of this profile.

236 237

• Value. This is the value given to a parameter.

#### 5.1.1 SmartPhone xyz

Here the profile of the hypothetical SmartPhone xyz is presented.

Profile Ontology	fipa.g		es.device	.sma	rtpl	nonexy	Z	1	
Ontology Parameter	1100							Value	
info-description name						SmartPhone			
		vendo						Smartphones Ltd	
1		versi	.on					XYZ	
type						mobile-phone PDA			
							GPS		
agent-compli	ancv							true	
hw-	connection		info-		nam	10		Bluetooth	
description	description		descript	ion	name version			x.x	
acscription	connection		info-	1011	nam			Infrared Data	
	description		descript:	ion	Han			Association	
					ver	sion		У·У	
	connection	_	info-		nam			High Speed Circuit	
	description		description					Switched Data	
ui-			0000110010		version			Z.Z	
		screen- wi			lth			500	
	description	n des	description height unit resolution width			800			
						mm			
					olu	olution- width		1024	
		des		description heigh	height	768			
						unit		pixels	
						bpp		32	
					graphics	true			
				col	or			true	
		aud	dio-input					true	
		aud	dio-output					true	
	memory-	mer	nory-type-			amount		8	
	description	n des	scription			unit		MB	
	memory-type-					usage-type		storage	
				amount		3856			
		des	description			unit		KB	
				usage-type		storage			
	cpu					64-bit ARM9-based RISC			
sw-	info-descr	iption	ı		name			SmartOS abc	
description					vendor			ABCVendor Corp.	
					version			8.1	
	agent-plat	form <sup>13</sup>			name			FIPA-OS v2.1.1	
	agent-bracion							L	

The values on the rightmost column can change at any time. For example, if extra memory is inserted to the device or if another version of operating system is installed, the values for those parameters change. The parameters themselves, however, are more static. They stay the same despite the changes in single device profiles, since they are defined in the fipa-device ontology that is independent of them.

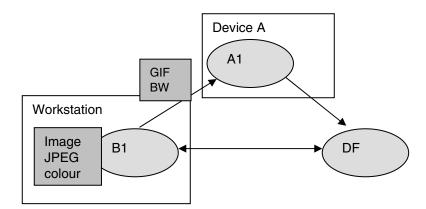
The values for parameters can be further divided into static and dynamic depending on the ability to change them in runtime. For example <code>agent-compliancy</code> and <code>memory-type-description</code> describing the memory available can change without booting the device. Hence they are dynamic information. On the other hand, <code>screen-description</code> and <code>cpu</code> are static information; they cannot change while the machine is running.

<sup>&</sup>lt;sup>13</sup> The ontology against which this parameter is validated is found in [FIPA00023].

### Informative Annex B — Examples

This section presents examples and use cases for device profiles based on the device ontology. The term agent is used to depict any software entity capable of reasoning over the profile, and the term Directory Facilitator (DF) is used to depict a general directory service.

#### 6.1 Content Adaptation I



Agent A1 sends its device profile to DF and registers to the system. Agent B1 interacts with agent A1 residing on device A. Agent B1 queries A's device profile either from the DF or directly from device A. Agent B1, which aims to send an image (640x480x24bits) to the user, analyses the device profile user interface capabilities:

hw-description	ui-description	screen-	width		2.26
		description	height		3.02
			unit		inch
			resolution-	width	320
			description	height	240
				unit	pixels
				bpp	4
			color		false
		audio-input			true
		audio-output	·		true

sw-description	supported-mime-types	text/html image/gif image/wbmp text/ascii
		CCAC/ GBCII

The device operating system (or browser) is capable of handling ACSII text, html and also supports the GIF and Windows BMP mime-types. The agent reads from the device profile that the target device has a greyscale display and reduces the colours of the image to 4 greyscales (dithering), because it is not reasonable to send large images with excess unusable bits. The image size is reduced from 640x480 to 320x240 to fit the device's small screen.

In order to adapt the dialogue between agents, the dialogue service needs knowledge about the human-agent interface, especially information about the input and output capabilities of devices. For instance, if the user is using pen based input or touch-screen, the service may rely more on image maps to trigger actions, and if the user is interacting with keyboard, the service might use more text based input.

Now the same example is presented in more detail and using FIPA ACL. However, mime-type treatment is excluded.

1. The agent residing at a mobile device named *dummy* (A1 in the picture above) registers with the DF:

325

326 327

328

329

330

331

332

333

334

335

336

337

338

339

340

341

342

343

344 345

346

347

348

349 350

351 352

353

354

355

356

```
294
295
         (request
296
           :sender
             (agent-identifier
297
298
               :name dummy@foo.com :addresses (sequence iiop://foo.com/acc))
299
           :receiver (set
300
             (agent-identifier
301
               :name df@foo.com :addresses (sequence iiop://foo.com/acc)))
302
           :language fipa-sl
303
           :protocol fipa-request
304
           :ontology fipa-agent-management
305
           :content "(
306
             (action
307
               (agent-identifier
308
                  :name df@foo.com :addresses (sequence iiop://foo.com/acc))
309
               (register
310
                 (df-agent-description
                   :name
311
312
                     (agent-identifier
313
                      :name dummy@foo.com
314
                      :addresses (sequence iiop://foo.com/acc))
315
                   :protocol (set fipa-request fipa-query)
316
                   :ontology (set fipa-device)
317
                   :language (set fipa-sl kif)
318
                   :services (set
319
                      (service-description
320
                        :name device
321
                        :type device-stuff
322
                        :ontology (set fipa-device))))))))))
323
```

2. Then, the agent *velmu* (B1 in the picture above) searches with the DF for a list of agents that support fipadevice ontology:

```
(request
 :sender
    (agent-identifier
      :name dummy@helluli.com
      :addresses (sequence iiop://helluli.com/acc))
 :receiver (set
    (agent-identifier
      :name df@foo.com
      :addresses (sequence iiop://foo.com/acc)))
 :language fipa-sl
 :protocol fipa-request
 :ontology fipa-agent-management
 :content "(
    (action
      (agent-identifier
        :name df@foo.com
        :addresses (sequence iiop://foo.com/acc))
        (df-agent-description
          :ontology (set fipa-device)
          :language (set fipa-sl))
        (search-constraint :max-depth 2))))")
```

3. *velmu* gets an answer, that dummy at foo.com supports fipa-device ontology:

```
(inform
  :sender
    (agent-identifier
       :name df@foo.com
       :addresses (sequence iiop://foo.com/acc))
```

:receiver (set

357

390

391

392 393

394

395

396

397 398

399

400

401

402

403

404

405

406

407

408

409 410

411 412

413

414

415

416

417

418

419

```
358
             (agent-identifier
359
                :name velmu@foo.com
360
                :addresses (sequence iiop://foo.com/acc)))
361
           :language fipa-sl
362
           :protocol fipa-request
363
           :ontology fipa-agent-management
364
           :content "(
365
              (result
366
                (action
367
                  (agent-identifier
368
                    :name df@foo.com
369
                    :addresses (sequence iiop://foo.com/acc))
370
                  (search
371
                    (df-agent-description
372
                      :ontology (set fipa-device)
373
                      :language (set fipa-sl))
374
                    (search-constraint :max-depth 2))))
375
               (set
376
                 (df-agent-description
377
                   :name
378
                     (agent-identifier
379
                       :name dummy@foo.com
380
                       :addresses (sequence iiop://foo.com/acc))
381
                   :ontology (set fipa-device)
382
                   :languages (set fipa-sl kif)
383
                   :protocol (set fipa-request fipa-query)
384
                   :services (set
385
                      (service-description
386
                        :name device
387
                        :type device-stuff
388
                        :ontology (set fipa-device)))))))))))
389
```

4. *velmu* aims to send an image (640 x 480 x 24 bit) to the device where dummy is located: *velmu* queries the dummy in order to find out the capabilities of device in which dummy is located:

```
(request
  :sender
    (agent-identifier
      :name velmu@foo.com
      :addresses (sequence iiop://helluli.com/acc))
  :receiver (set
    (agent-identifier
      :name dummv@foo.com
      :addresses (sequence iiop://foo.com/acc)))
 :language fipa-sl
 :protocol fipa-request
 :ontology fipa-device
 :content " (
    (action
      (agent-identifier :name dummy@foo.com)
      (device-information)))")
```

5. *dummy* sends appropriate information:

```
(inform
   :sender
    (agent-identifier
        :name dummy@foo.com
        :addresses (sequence iiop://foo.com/acc))
   :receiver (set
    (agent-identifier
        :name yelmu@foo.com
```

```
420
                :addresses (sequence iiop://helluli.com/acc)))
421
            :language fipa-sl
422
            :protocol fipa-query
            :ontology fipa-device
:content "(
423
424
425
              (result
426
                 (action
427
                    (agent-identifier :name dummy@foo.com)
428
                    (device-information))
429
                  (device
430
                     :hw-properties
431
                      (hw-description
432
                        :cpu "i286"
433
                        :ui (set
434
                          (ui-description
435
                            :screen
436
                               (screen-description
437
                                 :width 57
438
                                 :height 78
439
                                 :unit mm
440
                                 :color false
441
                                 :resolution (set
442
                                   (resolution-description
443
                                     :width 320
444
                                     :height 240
445
                                     :unit pixels
446
                                     :bpp 4
447
                                     :graphics true)))
448
                            :audio-input true
449
                            :audio-output true))))))")
450
```

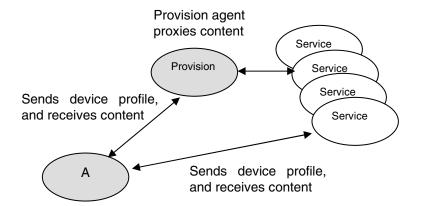
452

453

454

*velmu* analyses the information, and finds that the target device has a greyscale display and reduces the colours of the image to four greyscales (dithering), because it is not reasonable to send large images with excess unusable bits. Furthermore, the image size is reduced from 640 x 480 to 320 x 240 to fit the device's screen.

# 6.2 Content Adaptation II

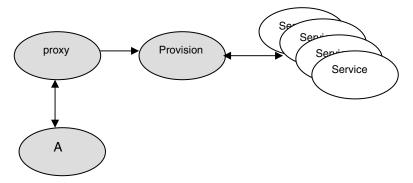


A new client logs in to an agent service domain providing tourism services. The service provision agent receives the device profile from the device software system accessing the agent-based services using ACL. The provision agent first stores the profile into a local cache (for example, CC/PP caching) and then checks the services available for this particular type of client. The device profile indicates that the device is part of an agent platform, which makes it eligible to access directly all of the agent based services, depending on whether or not it hosts or is capable of hosting the correct interface agents or layers. The agent on the device may contact the service agents directly and send the device profile for adaptation.

type	PDA GPS					
agent-compliancy	true					
hw-description	hw-description connection- info-description name					
	description		version	x.x		
	memory-description	memory-type-	amount	8000		
		description	unit	KB		
			usage-type	application		
		memory-type-	amount	4000		
		description	unit	KB		
			usage-type	application		
sw-description	agent-platform		name	FIPA-OS v2.0		

However, the client profile does not specify any streaming codecs in the sw-description frame that the services support, so the provision agent excludes all streaming services from the service list when the client requests it.

#### 6.3 Content Adaptation III



Another client is not capable of hosting an agent platform or being a part of an existing platform, but hosts browser software that supports html content with streaming audio. The specific output capabilities of the browser are extracted from the sw-description extension fields.

The client contacts the provision agent through a proxy that, using some proprietary format, accepts the device profile. Now, the provision agent has to exclude those services that cannot be accessed using proxies that mediate between non-agent and agent based resources.

#### 6.4 Service Advertisement and Software Updates

The Provision agent may detect that a new service, which is compatible with a new XYZ Communicator, has become available. The new product is based on Java Midlet technology, and supports the downloading of new software (jar-files). Now, when clients using the XYZ device log into the system, they are displayed (if their user profile allows it) information about the new service. The system checks the <code>sw-description</code> frame extension fields for Java environment and the device name and version from the <code>info-description</code> frame.

info-description	name	XYZ Communicator	
	vendor	Smartphones Ltd	
	version	xyz	

sw-description	java-env	configuration	CLDC-1.0
		profile	MIDP-1.0
		locale	en-US
	supported-mime-types		text/vnd.sun.j2me.app-descriptor

### 7 Informative Annex C — Usage of FIPA Device Ontology through CC/PP

A technology called CC/PP (Composite Capabilities/Preference Profiles) is developed in W3C [CC/PP]. The frames in this specification received some of their concepts from CC/PP specifications. There are, however, differences and this is mainly due to the different goals of FIPA and W3C.

For example, in CC/PP the ontology is divided into three following categories at the highest level: Terminal Hardware, Terminal Software and Terminal Browser. Of these only Terminal Hardware and Terminal Software were adopted here. Terminal Browser was left out because FIPA is not as focused to www as W3C is. On the other hand, in this specification there is a parameter called agent-compliancy that is not found in [CC/PP]. The value of agent-compliancy parameter informs whether the device in question is capable of hosting one or more FIPA agents or not.

Despite the differences between the approaches the fipa-device ontology could be used in a CC/PP profile. This can be accomplished in a similar fashion as with UAProf (see [CC/PP]). So, if a developer wants to inform that some device is FIPA-compliant, then it can be achieved with a CC/PP profile as follows:

```
<RDF xmlns="http://www.w3.org/1999/02/22-rdf-syntax-ns#"</pre>
    xmlns:rdf="http://www.w3.org/1999/02/22-rdf-syntax-ns#"
    xmlns:ccpp="http://www.w3.org/2000/07/04-ccpp#"
    xmlns:fipa="http://www.fipa.org/profiles/device-20010202#">
    xmlns:uaprof="http://www.wapforum.org/UAPROF/ccppschema-19991014#">
 <Description about="http://www.foo.com/profiles/ProfileX">
    <ccpp:component>
     <Description about="http://www.foo.com/TerminalHardware">
        <type resource="http://www.foo.com/Schema#HardwarePlatform"/>
        <ccpp:Defaults rdf:resource="http://www.foo.com/profiles/hwproperties"/>
        <fipa:compliancy>true</fipa:compliancy>
      </Description>
    </copp:component>
    <ccpp:component>
     <Description about="http://www.foo.com/TerminalSoftware">
        <type resource="http://www.foo.com/Schema#SoftwarePlatform"/>
        <ccpp:Defaults rdf:resource="http://www.foo.com/profiles/swproperties"/>
        <fipa:ap-description><name>FIPA-OS v2.1.1//fipa:ap-description>
     </Description>
   </copp:component>
    <ccpp:component>
     <Description about="http://www.foo.com/Browser">
       <type resource="http://www.foo.com/Schema#BrowserUA"/>
        <ccpp:Defaults rdf:resource="http://www.foo.com/profiles/browserproperties"/>
        <uaprof:BrowserName>Internet Explorer</uaprof:BrowserName>
        <uaprof:BrowserVersion>5.0</uaprof:BrowserVersion>
     </Description>
    </ccpp:component>
  </Description>
```

Here the fipa-namespace is used to refer that the device characterized in ProfileX is FIPA-compliant and that the agent platform it has is the same FIPA-OS v2.1.1 used earlier as an example. Other CC/PP -defined properties are (supposedly) found in the URI's declared in rdf:resource attributes of the ccpp:Defaults elements. Agent compliancy seems to be the property that most clearly distinguishes the ontology and profiles presented in this paper from the comparable ones defined in W3C and WAP Forum.

The namespace declaration in the fourth row defines a URI that should contain a CC/PP schema (http://www.fipa.org/profiles/device-20010202#). The schema in that location corresponds to the

ontology presented in this paper, but in CC/PP terms. More specifically, there are specified only those elements that are not found in CC/PP schema itself. FIPA agent-compliancy is naturally an example of these.

# 8 Informative Annex D — ChangeLog

#### 574 **8.1 2002/11/01 – version D by TC X2S**

- 575 Entire document: All symbols changed to lower case
- 576 Page 9, line 165: Added Section 3.2 and a function called device-information
- 577 Page 9: line 165: Added Section 3,3 and appropriate exception cases
- 578 Page 13, lines 244-393: Changed Content Adaptation I example to use device-information function
- Page 15, lines 359-393: Changed Content Adaptation I example message 5 updated to properly reply to message 4
- 580